

INNOVATION FROM **TRADITION**

Making it easier to work with and in nature is what we strive for every day. To achieve that, we are always focused on our customers' challenges - big and small. We revolutionised forestry work with the first petrol-driven chainsaw in 1929, while our development of the QuickStop chain brake and anti-vibration system brought about significant improvements in safety. And most recently, with the MS 500i - the world's first chainsaw with electronically controlled fuel injection - we are introducing an outstanding power-to-weight ratio into the forest.

And we are getting to work on the next challenges: we have already been engaging with global climate change, new legal framework conditions and changed needs of our customers for some time. With these goals in mind our own STIHL research and development department, powered by more than 900 experts, is currently developing ideas for the future, driving new technologies forward and getting the most out of existing and new products. We underscore this endeavour with the MSA 300, which is currently our most powerful battery saw on the market.

As such, STIHL is relying on nothing less than technological leadership in both segments, petrol and battery. Here we continue to do what our grandfather laid the foundation for: we understand real-world requirements, think ahead with new ideas and develop solutions that make it easier for all users to work with and in nature. Every single product and even every detail bears the distinctive signature of our innovative strength, with which we also want to inspire people around the world for many generations to come.

YOUR STIHL FAMILY





BATTERY POWER	Battery system solution for professional users	FROM PAGE 14
	Battery power systems for domestic use	FROM PAGE 50
SAWING AND CUTTING	Chainsaws, pole pruners and cutting attachments	FROM PAGE 76
	Hedge trimmers and long-reach hedge trimmers	FROM PAGE 144
	KombiSystem and MultiSystem	FROM PAGE 166
	Concrete cutters and cut-off machines	FROM PAGE 180
MOWING, PLANTING, FARMING AND HARVEST	Robotic mowers, push mowers and aerators	FROM PAGE 200
FARMING AND HARVEST	Brushcutters and clearing saws	FROM PAGE 242
	Harvesters	FROM PAGE 290
	Farming tools	FROM PAGE 300
	Power tillers	FROM PAGE 306
	Earth auger	FROM PAGE 312
	Mistblowers and sprayers	FROM PAGE 320
CLEANING AND TIDYING	Blowers, vacuum shredders, sweeping machines, high-pressure cleaners, wet and dry vacuums	FROM PAGE 332
	Water pumps	FROM PAGE 384
	Garden shredders	FROM PAGE 390
ACCESSORIES	Smart solutions	FROM PAGE 400
	Fuels and lubricants	FROM PAGE 404
	Personal protective equipment	FROM PAGE 418
	Hand tools and forestry accessories	FROM PAGE 462
BRAND SHOP	FROM PAGE 476	
TECHNOLOGY HIGHLIGHTS IN	FROM PAGE 482	







NEW PRODUCTS OVERVIEW

BATTERY POWER

AP-System

Charge management CM 12	1
Battery charging cabinet (asecos)	1
Portable power supply PS 3000	1
MSA 160 C-B battery chainsaw	2
MSA 200 C-B battery chainsaw	2
MSA 220 C-B battery chainsaw	2
HTA 66 K battery pole pruner	2
HTA 150 battery pole pruner	2
HTA 160 battery pole pruner	2
FSA 120 battery brushcutter	2
FSA 200 battery brushcutter	2
HSA 100 battery hedge trimmer	2
KMA 120 R battery KombiEngine	3
RMA 443 PV battery lawn mower	3:
RMA 448 PV battery lawn mower	3:
RMA 453 PV battery lawn mower	3
RMA 765 V battery lawn mower set with 2 × AP 500 S + AL 501 + ADA 1000	3
RMA 765 V battery lawn mower set with AR 3000 L + AL 501	3.
SPA 130 battery olive harvester	3
SPA 140 battery olive harvester	3
AL 501 quick charger	3
ADVANCE X-Flex modular harness system	4
ADA 1000 double battery slot adapter	4:
Protective foot for KMA 80 R and KMA 120 R	4
TIMBERSPORTS® edition chainsaw bag	4
AK-System	
MSA 60 C-B battery chainsaw	5
MSA 70 C-B battery chainsaw	5:
HSA 50 battery hedge trimmer	5
HSA 60 battery hedge trimmer	5
FSA 80 battery brushcutter	5

BGA 60 battery blower	57
KMA 80 R battery KombiEngine	59
RMA 235 battery lawn mower	60
RMA 239 C/RMA 239 battery lawn mower	60
RMA 243 battery lawn mower	61
RMA 248 T/RMA 248 battery lawn mower	61
RMA 253 T/RMA 253 battery lawn mower	62
RMA 443 V / RMA 443 battery lawn mower	62
RMA 448 V battery lawn mower	63
AK 30 S battery	65
AS-System	
Extension for GTA 26	68
HSA 30 battery hedge trimmer	69
HSA 40 battery hedge trimmer	69
FSA 30 battery trimmer	70

SAWING AND CUTTING

Chainsaws, pole pruners and cutting attachments

MS 162 / MS 162 C-BE chainsaws	80
MS 172 / MS 172 C-BE chainsaws	80
MS 182 / MS 182 C-BE chainsaws	81
MS 212 / MS 212 C-BE chainsaws	81
MSA 200 C-B battery carving chainsaw	95
Service Kits 3, 4 and 5	99
ADVANCE X-Flex basic forestry set	102
ADVANCE X-Flex pro forestry set	102
ADVANCE X-TREEm HT set	112
³/8"-PS3 Pro saw chain	125
Cut Kits	129
Light 04 guide bar, 1.1 mm	137
Wooden file handle for 3.2 mm files	142

Hedge trimmers and long-reach hedge trimmers

Service Kit 48	156
KombiSystem and MultiSystem	
KM 235 R KombiEngine	170
KM 235 KombiEngine	170
Concrete cutters and cut-off machines	
TS 710i petrol cut-off machine	189
TS 910i petrol cut-off machine	190
Service Kit 53	192
System conversion kit with quick-mounting system for TS 700i and TS 900i	194
Wear and tear protection	194

MOWING, PLANTING, FARMING AND HARVEST

Robotic mowers, push mowers and aerators

iMOW® 5 / iMOW® 5 EVO robot mower	212
iMOW® 6/iMOW® 6 EVO robot mower	212
iMOW® 7/iMOW® 7 EVO robot mower	212
Installation kits	216
Boundary wire	216
Wire clips	216
Fixing nails / Bio fixing nails	216
iMOW® Fixing Kit 1	216
iMOW® basic blades	217
iMOW® upgrade Kit 10	217
Blades for RMI robotic mowers	217
Docking stations	217
Sun canopy	217
RM 248 T / RM 248 petrol lawn mower	223
RM 253 T / RM 253 petrol lawn mower	223
RM 443 T / RM 443 petrol lawn mower	224
RM 448 V / RM 448 T petrol lawn mower	224
RM 453 V / RM 453 T petrol lawn mower	225

Brushcutters and clearing saws

ADVANCE GRIP control handle	269
ADVANCE X-Flex FS harness	272
ADVANCE X-Flex FS set	272
AutoCut mowing head 27-2	282
18-2 PolyCut mowing head	282
AutoCut spools	283
Plastic blade set for PolyCut 6-2 and 18-2	285
Guards for line mowing heads and PolyCut	289

CLEANING AND TIDYING

Cleaning systems

RE 105 X high-pressure cleaner	358
Spray guard	362
Rotating brush roller	363
Telescopic spray lance	365

ACCESSORIES

Fuels and lubricants

Varioclean Eco special cleaner, 150 ml and 500 ml	414
MS/MS Plus Care & Clean kit	415
Personal protective equipment	
FUNCTION MS Kit	430
DYNAMIC Light helmet set	453
ADVANCE X-Vent ProCOM helmet set	455
TIMBERSPORTS® EDITION safety glasses	458
Hand tools and forestry accessories	
ADVANCE Y Flax packats and holders	469



KM 235

PARTICULARLY POWERFUL PETROL KOMBIENGINE



Thanks to the large selection of KombiTools for the STIHL KM 235 you can complete a wide range of challenging garden and landscape maintenance tasks. The new KombiEngine with its automatic decompression and manual fuel pump is easy to start very convenient thanks to the controls integrated in the single-handed multi-function handle.

MORE ON PAGE 170

RE 100 PLUS CONTROL

PARTICULARLY CONVENIENT HIGH-PRESSURE CLEANER

High-pressure cleaner with the PLUS in comfort. Built-in function on the spray lance (CONTROL) to adjust pressure at the touch of a button and LED pressure indicator directly on the lance, integrated hose reel, , 3-in-1 nozzle with integrated rotary nozzle, fan-jet nozzle and cleaning agent nozzle.



MS 162 / MS 172 / MS 182 / MS 212

NEW ENTRY-LEVEL RANGE

Along with the MS 162 from 2022, the MS 172, MS 182 and MS 212 complement our new entry-level range of petrol-driven chainsaws. Equipped with a STIHL 2-MIX engine, STIHL anti-vibration system and single-lever control, all models offer the optimum combination of performance, reliability and effortless application. Whether it's proven STIHL quality at an attractive price-performance ratio or the bonus of extra comfort - we offer the right chainsaw for any demand.



MORE ON PAGE 80

HEXA SAW CHAIN AND FILE

THE STIHL EXCLUSIVE PROFESSIONAL CUTTING SYSTEM

With the patented Hexa cutting system, consisting of Hexa saw chain and Hexa file, STIHL sets new standards in terms of cutting performance, sharpening and endurance of a saw chain..

MORE ON PAGE 126



TS 710i° / TS 910i°

ULTIMATE PERFORMANCE WHEN IT COMES TO CUTTING AND PRECISION



Our new compact and powerful TS 710i is perfect for use with a full cutting depth of up to 125 mm, while the TS 910 is our most powerful cut-off machine with a cutting depth of up to 145 mm. Thanks to the innovative STIHL Injection system, the engine performance is optimised and the starting process is easier. The good balance and user-friendly design ensure optimised cutting performance when cutting mineral and metallic construction materials. Both cut-off machines will impress you with their precise positioning and cut guidance, whether you're working with the power tool horizontally on the ground or making angled cuts.

MORE FROM PAGE 189

MORE ON PAGE 357

NEW PRODUCTS TRIGHLIGHTS

ADVANCE X-FLEX MODULAR HARNESS SYSTEM

ONE SOLUTION FOR MANY TASKS

The ADVANCE X-Flex modular harness system from STIHL ensures that professionals working in the forest, in municipalities or in landscaping or agricultural environments are perfectly equipped as they work. The assortment of belts, pockets and holders, which can be customised for every task you undertake, offers maximum flexibility and the utmost ergonomic comfort as you work.

Hip belt or harness Various pockets and holders can be quickly attached to the central element of the harness using the clip system. Depending on the task you are taking on, you can complete your equipment set with the shoulder harness, FS harness or ADVANCE X-TREEm HT forestry harness.

- You can find the ideal equipment for working with battery power tools on page 40
- You can find the ideal equipment for working in the forest on page 102
- You can find out about maximum ergonomics when working with the HTA 150 pole pruner on page 108
- You can find out about outstanding comfort when working with brushcutters on page 272

ADVANCE X-FLEX SHOULDER HARNESS

Complements hip belt and harness, particularly for heavy loads.



ADVANCE X-FLEX HIP BELT

Padded hip harness with suspension eyelets for shoulder harness and FS harness. With an attachment bar for securing pockets and holders using the STIHL clip system.



ADVANCE X-FLEX FS HARNESS

Makes work easier when using brushcutters and clearing saws



ADVANCE X-FLEX HARNESS

Slimline harness for carrying lighter loads and use in high temperatures. With suspension eyelets for shoulder harness and hanging bar for attaching pockets and holders using the STIHL clip system. Not suitable for work with clearing saws or brushcutters.





HOLSTER FOR CHALK HOLDER

UNIVERSAL POCKET

FELLING WEDGE POCKET



BATTERY BAG WITH CONNECTING CABLE

The right accessories for every task

With the innovative STIHL clip system, you can secure a wide range of pockets and holders to your harness or belt with ease, safe in the knowledge that you will not lose them. The harness system can be adapted individually and flexibly to the task at hand so that you'll always have the equipment you need within reach.



CABLE GUIDE



ALL POCKETS AND HOLDERS FOR THE ADVANCE X-FLEX MODULAR HARNESS SYSTEM

CAN BE FOUND ON PAGE 468



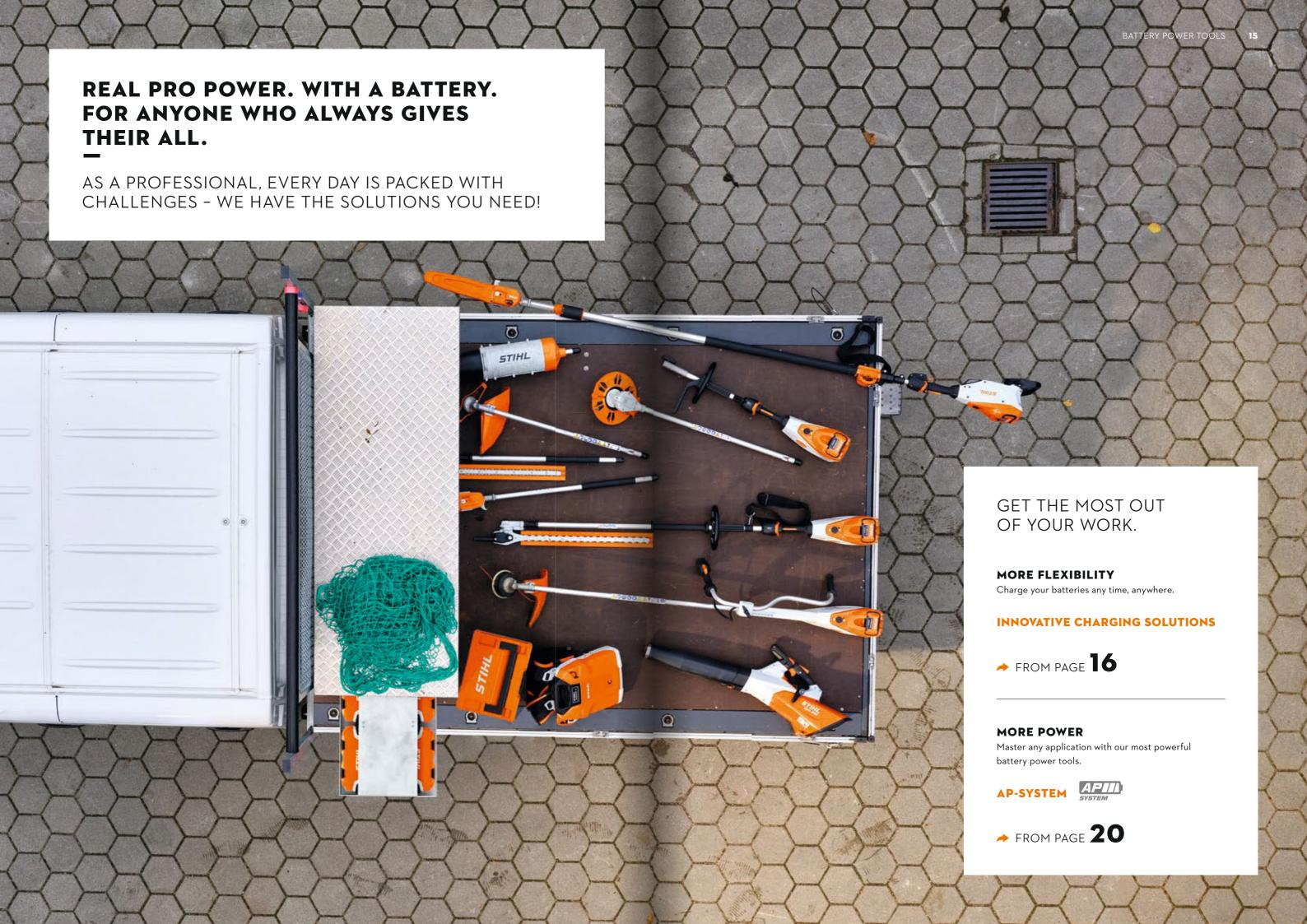
BATTERY POWER











INNOVATIVE FIXED-LOCATION CHARGING **SOLUTIONS**

FULL CHARGING ON THE SPOT



AL 301-4

With the multiple battery charger, you can sequentially charge up to 4 STIHL AP batteries.

- Can be secured to the wall of your workshop or permanently integrated into your work vehicle
- Oisplays the individual charging status at the touch of a button
- With AP adapter and connecting cable can also be used for backpack AR batteries
- Can be stacked or mounted side-by-side
- Also suitable for in-vehicle use

Order number **EA04 430 5500**

You can find further information about the AL 301-4 multi-charger on page 39.




NEW CM 12

Charge management for overnight charging of up to 12 chargers on one socket thanks to intelligent switching on ff.

- Intelligent charge management through optimal use of the power available
- Better management prevents unintentional tripping of the fuse through overload
- Prioritise three chargers
- Reliable, full charging of at least 12 batteries overnight
- Flexible mounting options, e.g. in cabinets or charging cabinets or on shelves

EA08 430 7900 Order number

"THE BATTERY CHARGING CABINET IS HELPFUL BECAUSE IT GIVES US A CENTRALISED LOCATION WHERE ALL EMPLOYEES CAN CHARGE THEIR BATTERIES IN THE EVENING. IT IS CENTRALLY ORGANISED, WHICH MEANS NOTHING **GETS FORGOTTEN!"**



Janes Vitus Farwick,

Authorised representative and site manager, Hamburg

BATTERY CHARGING CABINET (ASECOS)

All-round protection 90-minute fire protection from outside to inside and over 90 minutes of fire resistance from inside to outside.

Size: M

- Full charging of up to 16 AR batteries in 12 hours
- Integrated warning detector and acoustic alarm.

Size: L

Full charging of up to 32 AR batteries in 12 hours

sensor

Integrated 3-level warning

and fire suppression system including smoke

detector and temperature

system including smoke

Order number EA08 018 0401

EA08 018 0400

BATTERY CHARGING CABINET

(KESSEBÖHMER)

The battery charging cabinet autonomously charges your AP and AR L batteries overnight so that you're immediately ready for action in the morning.

- Full charging of up to 20 AP batteries or 4 backpack AR batteries in 12 hours
- Easy commissioning no electrical installation required
- Automatic monitoring and management of the charging process



INNOVATIVE MOBILE CHARGING SOLUTIONS

FULL CHARGING - EVEN ON THE GO

"FOR ME, THE BENEFIT OF THE BOTTTAINER IS THAT I CAN STOW MY BATTERIES SAFELY AND CLEANLY. IT SAVES ME AN UNBELIEVABLE AMOUNT OF TIME: ALL I NEED TO DO IN THE MORNING IS UNPLUG IT. I KNOW MY BATTERIES ARE CHARGED

AND I CAN GO STRAIGHT TO THE **CONSTRUCTION SITE!"**

> Hauke Harland. Landscape gardener, Hamburg

bott POWERED BY STIHL

Together with our partner bott, we have developed two all-in-one solutions for mobile charging and transportation of your STIHL AP-System batteries. With the bottTainer for flatbed trucks and the bott vario3 for vans, you can always be ready for action in moments. What's more, your batteries remain protected against the elements and from theft in your vehicle and can be reliably charged overnight via an external power supply.



- Charging system inside a flatbed box on a flatbed truck
- Charge and transport up to 28 AP batteries or 4 AR L batteries and 12 AP batteries
- Smart thermal management allows for charging at low and high external temperatures
- Certified transport safety

bottTainer

- Convenient removal of batteries using heavy-duty pull-out system
- Available in several variants



bott vario3

- Oharging system for integration into a van
- Charge and transport up to 56 AP batteries or up to 7 AR batteries and 21 AP batteries
- Can be combined with the bott vario3 standard shelving system for in-vehicle installation
- Various equipment options based on individual planning



PS 3000

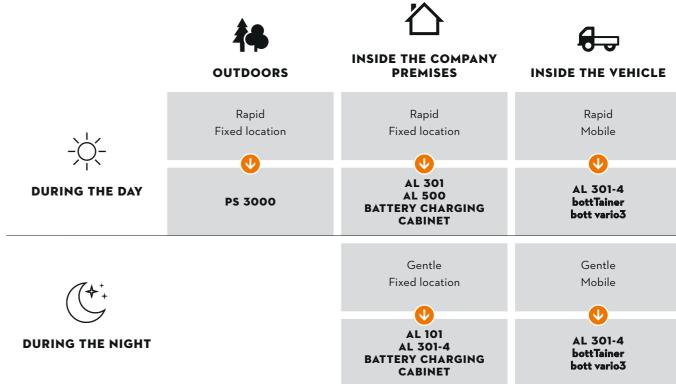
You can use STIHL's portable power supply to operate even high-performance wired power tools as well as to charge your STIHL batteries off the power grid.

- Power supply everywhere and at all times
- Zero-emissions alternative to a petrol generator
- No compromises on output in any situation
- Compact design
- Silent
- Dustproof and splashproof in accordance with IP54
- Emissions-free

		Order	Continu	Peak ou	Capaci	Chargii	Weight
PORTABLE PO	OWER SUPPLY	,					
PS 3000	NEW	GA02 011 8000	3.7	18	2.0	180 (100%)/144 (80%)	20

ENERGY MANAGEMENT AREAS OF APPLICATION

STIHL offers energy management solutions for various applications. There are two basic issues that are considered here: How does charging take place, and where? STIHL recommends various product solutions based on the answers to these questions.



AP-SYSTEM

REAL PRO POWER THAT IMPRESSES DAY AFTER DAY.

The STIHL AP-System impresses with great power, long battery life, quiet operation and powerful lithium-ion batteries which you can use with flexibility. In short, the AP-System offers everything you need to perform your landscaping, gardening and tree maintenance tasks effectively and with zero emissions. That includes the usual STIHL quality, an extensive range of accessories and smart energy and charge management.







MSA 160 C-B

36 V · 1.5 kW^① · 3.1^② / 3.5 kg^③

Sturdy battery chainsaw suitable for a range of timber work in low-noise areas. Easy and comfortable to use. 1/4"-PM3 saw chain for excellent cutting performance and precise cutting, ergonomic control handle with potentiometer function for infinitely variable speed control, STIHL Quick Chain Tensioning, transparent oil tank with tool-free cap. For more information on features and technical details, see page 114.

MSA 160 C-B excluding battery and charger ⁽⁴⁾

Bar length 30 cm

MA03 200 0004 Order number



MSA 200 C-B

36 V • 1.8 kW^① • 3.1^② / 3.5 kg^③



Powerful battery chainsaw with 20% more cutting performance compared with the MSA 160 C-B. Ideal for a range of timber work in low-noise areas. 1/4"-PM3 saw chain for rapid progress as you work and clean cutting, ergonomic control lever with potentiometer function for infinitely variable speed control, STIHL Quick Chain Tensioning and transparent oil tank with tool-free cap. Sturdy metal bumper spikes for precise guidance of the chainsaw on the wood. For more information on features and technical details, see page 114.

MSA 200 C-B excluding battery and charger⁽⁴⁾

MA03 200 0010 Order number



MSA 220 C-B

36 V \cdot 2.1 kW $^{\circ}$ \cdot 3.1 $^{\circ}$ / 3.6 kg $^{\circ}$



Robust, powerful battery chainsaw for versatile applications such as felling, pruning, cutting to length, building with wood and maintaining young tree stocks. With the STIHL 3/8"-PS3 Pro saw chain for optimised energy efficiency and up to 20% more cutting performance than the STIHL 3/8"-PS saw chain. Easy, convenient operation, ergonomic control lever with potentiometer function for infinitely variable speed control, STIHL Quick Chain Tensioning and transparent oil tank with toolfree cap. Sturdy metal bumper spikes for reliable and precise guidance of the chainsaw on wood. For more information on features and technical details, see page 116.

MSA 220 C-B excluding battery and charger⁽⁴⁾

40 cm Bar length MA03 200 0021 Order number



MSA 300 C-O



The first STIHL battery chainsaw for professional applications. High performance capacity with three selectable operating modes for outstanding work in a range of applications. With STIHL .325"-RS Pro saw chain and Light O4 guide bar for very strong cutting performance. Easy, convenient handling thanks to intuitive operation and notification cockpit with LED display and control handle with potentiometer function for infinitely variable speed control. STIHL anti-vibration system, integrated cooling air filter and standard oil sensor with LED display to show that the oil is running low. For more information on features and technical details, see page 129.

STIHL

MSA 300 C-O excluding battery and charger ⁴

battery and charger 40 cm

Bar length Order number	35 cm MA02 20	00 0021	
Bar length Order number	40 cm MA02 20	00.0024	
Order number	MAUZ ZC	00024	
Additional versions:	35 cm	MA02 200 0001	

MA02 200 0004

Note: Only when teamed with the STIHL AP 500 S battery can the MSA 300 be operated to the full extent of its functionality. If other STIHL batteries are used, we can neither guarantee that all functions will be available nor that the maximum possible sawing performance will be achieved.

B = STIHL Quick Chain Tensioning

C = Comfort version

O = Oil sensor

① For further comparison values for petrol-driven chainsaws see from page 118 2) Weight excluding battery, guide bar and saw chain

³ Weight excluding battery, including guide bar and saw chain With guide bar and saw chain

³ For explanation of symbols, see page 482

MSA 161 T

36 V · 1.25 kW¹ · 2.1² / 2.5 kg³









Lightweight, professional battery arborist saws[®] for use in noise-sensitive areas. With 1/4"-PM3 saw chain for a precise cut and high cutting performance, captive nut on the sprocket cover. For more information on features and technical details, see page 118.

MSA 161 T excluding battery and charger ⁽⁴⁾

Bar length

1252 200 0043 Order number

Bar length

Order number 1252 200 0044





MSA 220 TC-O

36 $V \cdot 2.1 \, \text{kW}^{\odot} \cdot 2.7^{\odot} / 3.3 \, \text{kg}^{\odot}$



Powerful professional battery arborist saw^⑤ for debarking pieces of trunk, crown correction and removing dead wood. With the STIHL 3/8"-PS3 Pro saw chain for optimised energy efficiency and up to 20 % more cutting performance than the STIHL 3/8"-PS saw chain. Electronic operating system with an unlock button for simple saw activation makes for particularly easy operation. Operator cockpit with 180° LED display for information on the operating status of the chainsaw as well as the engaged chain brake. Fitted as standard with an oil sensor and LED display for active notification when the oil level is low. Easy-clean air filter for long service life and optimum engine cooling, side-mounted chain tensioning, tool-free oil tank cap, and captive nut on the sprocket cover. For more information on features and technical details, see page 118.

MSA 220 TC-O excluding battery and charger ⁽⁴⁾

30 cm Bar length

Order number MA01 200 0046

 $35~\text{cm}^{\odot}$ Bar length

MA01 200 0047 Order number

Additional versions

AP 200

MSA 220 T excluding battery and charger (4) MA01 200 0044 MA01 200 0045

AP 300 S

AP 500 S

		97.ML	- TINK	STINE	STALL
BATTERY POWER®			187 Wh	281 Wh	337 Wh
BATTERY RANGE	[®] (EXAMPLE USE) AN	ID WORKING TIME F	PER BATTERY CHAR	GE [®] (up to)	
MSA 160 C-B		-	42 min 210 cuts	62 min 310 cuts	74 min 370 cuts
MSA 161 T	When sawing	-	42 min 200 cuts	62 min 300 cuts	74 min 360 cuts
MSA 200 C-B	square timber (10 × 10 cm) up to	-	42 min 160 cuts	50 min 270 cuts	60 min 320 cuts
MSA 220 C-B		-	32 min 150 cuts	37 min 300 cuts	44 min 350 cuts
MSA 220 T/ MSA 220 TC-O		-	16 min 150 cuts	29 min 290 cuts	34 min 340 cuts
MSA 300 / MSA 300 C-O		-	-	-	20 – 44 min [©] 320 cuts

AP 100

- C = Comfort version
- O = Oil sensor
- T = Top handle
- ① For further comparison values for petrol-driven chainsaws see from page 118
 - $\ensuremath{\mathfrak{D}}$ Weight excluding battery, guide bar and saw chain 3 Weight excluding battery, including guide bar and saw chain
 - With guide bar and saw chain
 - (§) Specially designed for working among tree branches; only for use by trained arborists

- With lightweight guide bar
- Turther comparison values for petrol-driven pole pruners are available on page 120
- ® Weight excluding battery, guide bar and saw chain, including protective foot

HTA 66 36 V · 1.1 kW 3.3 kg^②



Very lightweight and quiet yet powerful battery pole pruner for grounds, garden and orchard maintenance. With 1/4"-PM3 saw chain, lightweight drive head with branch hook and rigid shaft. Total length 240 cm. For more information on features and technical details, see page 120.



HTA 66 excluding battery and charger

Additional versions

NEW HTA 66 K excluding battery and charger

LA03 011 6416

ACCESSORIES:

PROTECTIVE

FOOT

See page 43



HTA 86

36 V ⋅ 1.1 kW^⑦ ⋅ 4.6 kg^②







Powerful battery pole pruner for use in tree maintenance and orchards and by local authorities. Quiet and low-vibration. For pruning trees, removing dead wood and breakage from storms, and for cutting back fruit trees. 1/4"-PM3 saw chain, lightweight and compact drive head with sturdy branch hook for easy removal of loose cuttings from the tree. Very stead-quided professional telescopic shaft with rapid adjustment for precise biting characteristics and a precise cut. Total length 270 - 390 cm. For more information on features and technical details, see page 120.

HTA 86 excluding battery and charger 4

HTA 135 36 V ⋅ 1.5 kW^⑦ ⋅

6.8 kg[®]





Powerful STIHL battery pole pruner Quiet and low-vibration. For professional use in tree maintenance, orchards and local authorities. For pruning trees, removing dead wood and breakage from storms, and for cutting back fruit trees. 1/4"-PM3 saw chain, lightweight magnesium transmission with cast-on, sturdy branch hook for easy removal of loose cuttings from the tree. Very stead-guided professional telescopic shaft with rapid adjustment for

 $405 \ cm$. For more information on features and technical details, see page 120.

precise biting characteristics and

a precise cut. Total length 285 -

HTA 135 excluding battery and charger [®]



- 1 Including guide bar, saw chain and protective foot
- ® Power capacity according to the specifications of the cell manufacturer. The actual power capacity available during operation is lower, to increase service life
- 1 The values provided are estimates and may vary depending on the actual cutting work done ⁽²⁾ The battery working times and area specifications for each battery charge are estimates and may vary depending on how the tool is used and what is being cut
- ⁽³⁾ The working time per battery charge varies depending on the operating mode selected 19 For explanation of symbols, see page 482
 - ⁽⁵⁾ For explanation of quality marks, see page 491











HTA 150

36 V · 1.8 kW¹ · 4.7²





FOR PROFESSIONAL TREE STOCK MAINTENANCE IN FORESTRY AND LOCAL **AUTHORITIES**

Extremely powerful STIHL battery pole pruner for professional maintenance work and especially as a forestry maintenance saw for young stand maintenance in forests. Quiet and low-vibration. ³/₈"-PM3 saw chain, short rigid shaft for a precise cut, ergonomic control handle with LED display and lightweight, sturdy magnesium transmission. Loop handle and Flexband HT. Option of a STIHL ADVANCE X-TREEm HT forestry harness for highly ergonomic and efficient work on young tree stocks. Total length 196 cm. For more information on features and technical details, see page 120.



HTA 150 forestry variant excluding battery and charger ³

NEW set ADVANCE X-TREEm HT with ADVANCE X-Flex hip belt + ADVANCE X-TREEm HT forestry harness + Flexband HT

Size S Order number 0000 200 0006 Size M Order number 0000 200 0007

Order number 0000 200 0008

FOR PROFESSIONAL TREE MAINTENANCE IN **AGRICULTURE AND ORCHARDS**

Very powerful STIHL battery pole pruner for professional use when pruning fruit crops and cultivated plants as well as orchards. Quiet and low-vibration. 1/4"-PM3 saw chain, short rigid shaft for a precise cut, ergonomic control handle with LED display and lightweight, sturdy magnesium gearbox. Total length 196 cm. For more information on features and technical details, see page 120.



HTA 150 maintenance variant excluding battery and charger ³ Order number LA01 200 0021



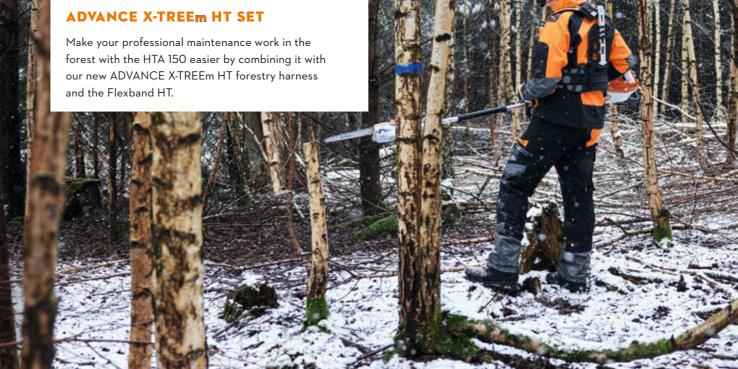


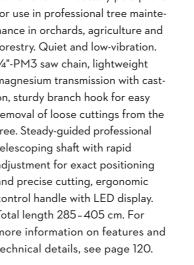


Powerful STIHL battery pole pruner for use in professional tree maintenance in orchards, agriculture and forestry. Quiet and low-vibration. 1/4"-PM3 saw chain, lightweight magnesium transmission with caston, sturdy branch hook for easy removal of loose cuttings from the tree. Steady-guided professional telescoping shaft with rapid adjustment for exact positioning and precise cutting, ergonomic control handle with LED display. Total length 285-405 cm. For more information on features and technical details, see page 120.

HTA 160 excluding battery and charger (3 Order number LA01 200 0015

PAGE **112**









All battery power tools from the STIHL AP-System have been designed for professional users and daily use,









as already certified by internal testing.

STIHL battery power tools with this symbol are also additionally certified in accordance with the IPX4 protection class. The standard confirms that the products are resistant to water splashing from any direction,

FSA 86 R 36 V • 0.65 kW^① 3.2 kg^②





Powerful battery brushcutter in a contemporary design for mowing along the side of obstacles, as well as around trees and bushes. Cutting circle diameter 350 mm. Ergonomic control handle with infinitely variable speed control, loop handle, sturdy aluminium shaft, and spacer bracket. With AutoCut C 6-2 mowing head. Alternatively, the PolyCut 6-2 mowing head with plastic blades is available as an accessory. For more information on features and technical details, see page 278.





AUTOCUT 27-2 MOWING HEAD AND SPOOL WITH METAL GUARD

The AutoCut 27-2 is the ideal mowing head for users of battery brushcutters who particularly appreciate low weight and very comfortable work. At 332 g it is very lightweight, and therefore supports good power tool balance as well as comfortable guidance behaviour. In addition, the AutoCut 27-2 offers very easy handling. The mowing head can be very easily opened and the mowing line spool easily removed even if you are wearing gloves.

In the event of frequent work on rough surfaces such as asphalt, we recommend replacing the AutoCut 27-2 standard spool with a significantly more robust spool that has a metal guard. The metal part reduces wear on the spool and in this way significantly increases its service life.

- → You can find details of the AutoCut 27-2 on page 282.
- The retrofittable spool with metal deflector can be found on page 283.

NEW

5.2 kg²

AP 200

ACCESSORIES:

See page 270

FSA 120









Powerful battery brushcutter with excellent cutting performance for mowing tough grass. Brushless EC motor, speed control and two power settings (Eco and Max), optimal balance, tool recognition, ergonomic bike handle, tool-free height adjustment. With GSB GrassCut 230-2 blade. Wide range of cutting tools available as accessories. For more information on features and technical details, see page 278.



FSA 120 excluding battery and charger FA08 200 0000 Order number

FSA 120 R excluding battery and charger FA08 200 0005

FSA 135

36 V ⋅ 1.2 kW^① ⋅ 4.9 kg^③





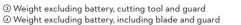






FSA 135 excluding battery and charger Order number FA01 200 0001

FSA 135 R excluding battery and charger FA01 200 0003





NEW

FSA 200

36 V • 2.0 kW^① • 5.7 kg^③



The most powerful battery brushcutter from STIHL for professional applications in noise-sensitive areas. For mowing grass and scrub. Extended mowing diameter up to 450 mm (line mowing tool). Single-handed multifunction handle with speed control, LED display, professional antivibration system for low levels of vibration interference, ergonomic bike handle, tool-free adjustment. Double shoulder harness, metal air filter for long service life with AutoCut C 26-2 mowing head. Wide range of cutting tools available as accessories. For more information on features and technical details, see page 278.

FSA 200 excluding battery and charger

Order number FA03 200 0000

FSA 200 with BrushCut 250-3 brush knife,

FA01 200 0003 excluding battery and charger

RGA 140 36 V • 1.2 kW^①

6.4 kg^④













Powerful battery rotary cutting head for professional mechanical weeding. AP battery slot in the power tool, single-handed multi-function handle with speed control and LED display, ergonomic bike handle, double shoulder harness, air filter for a long service life. The sturdy rotary cutting head allows for effective, low-spin weed and grass removal on various surfaces such as gravel or paving. For more information on features and technical details, see page 278.

RGA 140 excluding battery and charger Order number FA02 011 8800



(5) For explanation of symbols, see page 482

⑤ For explanation of quality marks, see page 491



① Further comparison values for battery brushcutters are available on page 278

② Weight excluding battery, including cutting tool and guard

AP 200

145°





NEW HSA 100

36 V • 3.7 kg ^①

Powerful universal hedge trimmer for use in noise-sensitive areas. Long-lasting sharpness, double-sided cutting blade with 34 mm tooth spacing for excellent cutting performance and rapid work progress. Ergonomic, effortless working, even over longer periods, thanks to optimal power tool balance, rotatable multi-function handle, loop handle and STIHL antivibration system. Anti-block system for easy change of the cutting blades' rotational direction in the event of blockages. EC engine for constant output and long service life. Screw-on cut protection, blade tip protector for low-wear work close to the ground or along walls. For more information on features and technical details, see page 158.

HSA 100 excluding battery and charger

Bar length Order number

HA07 011 3500





HSA 130 R (previously: HSA 94 R)

36 V • from 4.1 kg 10

Extremely powerful and sturdy professional battery hedge trimmer with double-sided cutting blades in the pruning version. Low blade speed for powerful cuts. EC engine for constant output and long service life. Turning multi-function handle with three-setting stroke rate, ergonomic-operation loop handle with internal switch, friction-optimised blades and screw-on cut and tip protector. Battery operation with the aid

of the AP holster with connecting cable and a carrying system,

or an AR backpack battery (see page 45). For more informa-

tion on features and technical details, see page 158.

HSA 130 R excluding battery and charger

Bar length 60 cm

4869 011 3560 Order number

75 cm Bar length

Order number 4869 011 3561



HSA 130 T (previously: HSA 94 T)

36 V • from 3.9 kg 10

Extremely powerful and sturdy professional battery hedge trimmer with double-sided cutting blades in the trimming cutting pattern. EC engine for constant output and long service life. Turning multi-function handle with three-setting stroke rate, ergonomic-operation loop handle with internal switch, friction-optimised blades and screw-on cut and tip protector. Battery operation with the aid of the AP holster with connecting cable and a carrying system, or an AR backpack battery (see page 45). For more information on features and technical details, see page 158.

Bar length 4869 011 3566

36 V • 4.8 kg^①

version. High blade speed for a particularly precise and clean

HSA 130 T excluding battery and charger

Order number

Bar length

Order number

HLA 86 excluding battery and charger 50 cm Bar length Order number 4859 011 2930

Lightweight battery long-reach hedge trimmer for pruning hedges and shrubs as well as plants close to the ground. The cutter bar can be adjusted through 115° without the use of tools, for head-height, side, and ground-level cutting. Double-sided cutting blade for a clean cutting pattern. Constant blade stroke and work progress under load. Loop handle, infinitely variable speed control, and intuitive control handle. Transport length with cutter bar folded up 125 cm; total length 205 cm. For more information on features and technical details, see page 164.

HLA 66 excluding battery and charger

4859 011 2910

Bar length

Order number

HLA 86

HLA 66

36 V • 3.8 kg^①











Battery long-reach hedge trimmer with significant range for professional use. Particularly well-suited for pruning tall hedges and shrubs as well as cutting back plants close to the ground. Ergonomic work due to a stable square-cut telescopic shaft. Both the shaft length and cutter bar can be adjusted tool-free. The cutter bar can be pivoted through 115° for head-height, side, and ground-level cutting. Double-sided cutting plate for a clean cutting pattern, infinitely variable speed control, and intuitive control handle. Transport length with cutter bar folded up 180 cm; total length 260 - 330 cm. For more information on features and technical details, see page 164.



115°

HLA 135 36 V • 5.4 kg^①







The most powerful battery longreach hedge trimmer in the STIHL range, for professional use in noise-sensitive areas. For cutting shrubs and bushes as well as plants near the ground, and the whole spectrum from trimming to pruning. The cutter bar can be adjusted through 145° without the use of tools, for head-height, side, and ground-level cutting. Double-sided cutting blade for a clean cutting pattern. Intuitive control handle with an LED display. Total length 249 cm. For more

ACCESSORIES: PROTECTIVE FOOT

HLA 135 excluding battery and charge Bar length HA04 200 0001 Order number

information on features and

technical details, see page 164.

HLA 135 K (without loop handle), excluding battery and charger HA04 200 0006

R = Pruning

① Weight excluding battery

T = Trimming

2 For explanation of symbols, see page 482







Powerful, lightweight battery KombiEngine with high torque for energy-efficient, low-noise working. Versatile use due to wide range of STIHL KombiTools. AP battery slot in the power tool, brushless EC motor, speed control and two power settings (Eco and Max), loop handle with tool-free handle adjustment. Barrier bar can be easily mounted or detached. Side gearshift lock, rotating suspension eyelet The KMA 120 R cannot be used with the FSB-KM brushcutter. For more information on features and technical details, see page 172.

KMA 120 R excluding battery and charger Order number FA08 011 6820



Robust and powerful battery KombiEngine with an AP battery slot in the power tool. For working in noise-sensitive environments. Versatile thanks to the wide range of STIHL KombiTools available. Single-handed multi-function handle with speed control and LED display, loop handle with barrier bar, air filter for a long service life. The KMA 135 R cannot be used with the FSB-KM brushcutter. For more information on features and technical details, see page 172.

KMA 135 R excluding battery and charger Order number FA02 011 6800

RELATED KOMBITOOLS:

SEE FROM PAGE 173





R = Loop handle \odot Further comparison values for petrol-driven KombiEngines are available on page 172

② Weight excluding battery and KombiTool 3 Delivery includes composite resin cutting wheel for structural steel and stainless steel Weight excluding battery and cutting wheel S Weight excluding battery



36 V • 3.9 kg[@]

Easy-to-manoeuvre battery cut-off machine for 230 mm cutting wheels. Suitable for indoor and outdoor use, up to 70 mm cutting depth, water connection with ball valve and hose coupling for wet cutting, spindle lock, maintenance-free belt drive. For more information on features and technical details, see page 192.

TSA 230 excluding battery and charger Order number 4864 011 6600



The overview of battery charging times, working time per charge and battery life is available on pages 46 and 47 as well as at stihl.com under STIHL battery technology - battery life and charging times.




KGA 770

36 V · Container capacity 40 I · Sweep width 77 cm · 17.0 kg ³

Battery sweeping machine for large areas both indoors and outdoors. STIHL MultiClean PLUS sweeping system, 7-setting central height adjustment, lateral guide roller, transport handle, stores upright to save space, ergonomically shaped 2-setting height-adjustable push bar. Easy and effortless to push due to the battery operation of the circular brushes and power sweep. This enables thorough cleaning of edges and corners, even when the machine is stationary. The low-wear nylon bristles come with a four-year durability warranty. For more information on features and technical details, see page 354.

KGA 770 excluding battery and charger Order number 4860 011 4704



Ear protection must be worn when using the BG-KM blower

Tor explanation of symbols, see page 482





Compact battery lawn mower with a 41 cm cutting width, 4-in-1 function, side discharge, as well as mulcher and multiblade for medium-sized lawns. Plastic housing with plastic abrasion strips, central cut-height adjustment, as well as folding 2-setting height-adjustable comfort handlebar. With flow-optimised blade and automatic speed control for longer battery life. Electric Vario wheel drive as well as digital HMI control function for comfortable work. Two active battery slots to enable two batteries to be used sequentially. Including folding 52-litre grass catcher box with fill-level indicator. For more information on features and technical details, see page 238.

RMA 443 PV excluding battery and charger

Order number WA40 011 1410

RMA 443 PV set with AP 300 S and AL 301 Order number **WA40 200 0002**



Powerful battery lawn mower with 46 cm cutting width, 4-in-1 function, side discharge, as well as mulcher and multi-blade for medium-sized lawns. Plastic housing with plastic abrasion strips, central cut-height adjustment, as well as folding 2-setting height-adjustable comfort handlebar. With flow-optimised blade and automatic speed control for longer battery life. Electric Vario wheel drive as well as digital HMI control function for comfortable work. Two active battery slots to enable two batteries to be used sequentially. Including folding 52-litre grass catcher box with fill-level indicator. For more information on features and technical details, see page 238.

RMA 448 PV excluding battery and charger
Order number WA41 011 1420



Large, powerful battery lawn mower with 51 cm cutting width, 4-in-1 function, side discharge, as well as mulcher and multi-blade for medium-sized lawns. Plastic housing with plastic abrasion strips, central cut-height adjustment, as well as folding 2-setting height-adjustable comfort handlebar. With flow-optimised blade and automatic speed control for longer battery life. Electric Vario wheel drive and digital HMI control function for comfortable work. Two active battery slots to enable two batteries to be used sequentially. Including folding 55-litre grass catcher box with fill-level indicator. For more information on features and technical details, see page 238.

RMA 453 PV excluding battery and charger
Order number WA42 011 1400



Robust professional battery lawn mower for regular care of lawns in particularly noise-sensitive areas such as residential locations, schools, and hospital gardens. 63 cm cutting width, 2-blade flow-optimised mowing unit, cut-height adjustment by wheel, electric Vario wheel drive and height-adjustable folding comfort handlebar. 80-litre grass catcher box with fill-level indicator. For more information on features and technical details, see page 238.

RMA 765 V excluding battery and charger
Order number 6392 011 1400

NEW RMA 765 V set with AR 3000 L + AL 501 Order number **6392 200 0008**

NEW RMA 765 V set with 2 × AP 500 S + AL 501 + ADA 1000


Order number **6392 200 0012**

AP 300 S

RMA 2 RPV 36 V · 23.0 kg^①

Lightweight and easy-to-manoeuvre mulch mower with a 46 cm cutting width for medium-sized areas of lawn. Cut-height adjustment by axle, quick-fix quick-release tensioner and folding handlebar. Electric Vario wheel drive for comfortable work. The maximum working speed can be adjusted using a lever on the handlebar, with six levels available. With two active battery slots for serial discharge For more information on features and technical details, see page 238.

RMA 2 RPV excluding battery and charger
Order number 6357 011 1415



P = Performance ① Weight excluding battery

R = Mulch mower
V = Vario wheel drive

② For explanation of symbols, see page 482





See page 43



SGA 85

36 V • 17.0 I • 6.2 kg^①

Easy-to-use battery sprayer for application of liquid pesticides and fertiliser in horticulture and landscaping, as well as in orchards and vegetable cultivation. Particularly effective thanks to a powerful membrane pump with 6 bar of operating pressure. Adjustable nozzle from hollow-cone to full jet, control knob facilitates infinitely variable pressure adjustment during work, wide filler opening for easy tank filling, secure clip to hold the lance during breaks. Ergonomic carrying system with adjustable chest strap for very comfortable work. Additional hip belt as well as various nozzles are available as accessories for a range of uses and applications. For more information on features and technical details, see page 328.

SGA 85 excluding battery and charger 4854 011 7000 Order number



BGA 86

36 V • 15 N² • 2.8 kg³

Comfortable-to-operate, powerful battery blower for professional use, particularly in urban areas such as playgrounds and car parks. For removing leaves, plant waste, and dirt. Round nozzle, soft handle, three-setting lengthadjustable blower tube, adjustable blowing force. Flat nozzle for increased air speed available as an accessory. For more information on features and technical details, see page 346.

BGA 86 excluding battery and charger Order number BA02 011 5900



BGA 100

36 V · 17 N² · 2.5 kg³



Pleasantly quiet, lightweight and very powerful battery blower for professional use, especially in urban, noise-sensitive areas. Round nozzle, softgrip handle, four power levels including boost function, three-setting length-adjustable blower tube, lifting eyelet for support cushion (accessories). Flat nozzle for increased air speed available as an accessory. Battery operation via a connecting cable and battery belt, AP carrying system, or AR backpack battery (see page 45). For more information on features and technical details, see page 346.

BGA 100 excluding battery and charger Order number 4866 011 5900



BGA 200

36 V • 21 N² • 3.2 kg³

Very powerful battery blower for professional use in urban and noise-sensitive areas. Flexible 2-in-1 power tool can be used both in hand-held mode for narrow and tight spaces and in mounted mode with the specially developed comfort carrying system for large areas or longer periods of use. It is possible to switch between the two modes at any time, quickly and easily. The curved shape of the BGA 200 ensures that, in spite of the powerful airflow, there is no tipping or turning effect on the blower - reducing the strain on your wrist. The second handle and locking throttle make it even more comfortable to work with. At the press of a button, the blower tube length can easily be adapted for different cleaning situations such as cleaning in corners. The standard comfort carrying system is attached to the hip belt of the carrying system for AR backpack batteries. For more information on features and technical details, see page 346.

BGA 200 excluding battery and charger, including comfort carrying system Order number BA01 200 0000

- ③ Weight excluding battery
- 4 K-factor in accordance with Directive 2006/42/EC = 2.0 dB(A)
- 3 For explanation of symbols, see page 482



BGA 300 POWER UP. SOUND DOWN.

The most powerful battery blower from STIHL for professional applications in noisesensitive areas. High air speed for quickly removing wet, heavy leaves. The unique STIHL Noise Reduction System makes this a very quiet tool. Variable blowing power adjustment with four available settings including Boost. Rapid adjustment of the blower tube length and handle position. Ergonomic carrying system with hip belt. Can be used with AR L backpack batteries as well as the new ADA 1000 double battery slot adapter with up to two AP batteries. AR L backpack battery, ADA 1000 and AP batteries not included in delivery. For more information on features and technical details, see page 346.



Weight excluding battery and contents

② Power given in Newton (N) for comparison of blower outputs

NEW

SPA 130 36 V ⋅ 2.6 kg^①





Lightweight and powerful battery olive harvester for professional harvesting of mainly olives but also almonds and nuts. Connecting cable with maximum user freedom; short rigid shaft for precise movements in the tree crown. Rake with eight carbon fingers and synchronous movement for more efficient harvesting. Three-level speed control adjustable to suit fruit ripeness. Lightweight magnesium engine housing and low weight for comfortable work. For more information on features and technical details, see page 298.

SPA 130 excluding battery and charger









Powerful battery olive harvester for professional harvesting of olives, almonds and nuts. Connecting cable with maximum freedom for the

user, and professional telescopic shaft for precise movements even in high and branchy tree crowns. Rake with eight carbon fingers and synchronous movement for more efficient harvesting. Three-level speed control adjustable to suit fruit ripeness. Lightweight magnesium engine housing and low weight for comfortable work. For more information on features and technical details,

SPA 140 excluding battery and charger Order number **VA02 011 0701**

see page 298.







① Weight excluding battery② For explanation of symbols, see page 482



STIHL AP AND AR L BATTERIES

POWERHOUSES FOR ANY CHALLENGE

THE BEST IN ITS CLASS: AP 500 S

The AP 500 S sets new standards for batteries and raises to a new level the battery life for all power tools in the STIHL AP-System. This is made possible by our innovative power laminate technology. The unique, particularly robust cells deliver significantly more power output and capacity, while boasting twice the battery life and number of possible charging cycles of all other STIHL batteries. This means you can rely on even more STIHL battery power as you work.

- Oouble the battery life / number of charging cycles (up to 2,500)
- Weighs just 2.0 kg with a power capacity of 337 Wh and an output level of 3.0 kW



AP 500 S



AP 100



AP 200



AP 300 S

Suitable for all power tools with a battery slot and for battery power tools with socket in conjunction with the AP holster including connecting cable, the battery belt with harness or the AP carrying system. The batteries AP 200, AP 300 S and AP 500 S are IPX4 certified.

AP 100	94 Wh battery power [©] , 0.9 kg
Order number	4850 400 6550
AP 200	187 Wh battery power ^① , 1.3 kg
Order number	4850 400 6560
AP 300 S	281 Wh battery power ^① , 1.8 kg
Order number	4850 400 6588
AP 500 S Order number	337 Wh battery power ^① , 2.0 kg EAOI 400 6503

AP BATTERIES

- Powerful lithium-ion batteries
- Charge-level indicator via 4 green LED lights
- Lightweight design
- Suitable for use in rainy conditions



AL 101 STANDARD CHARGER

230 V. compatible with STIHL AK and AP batteries. Overnight charging of multiple batteries possible on one electric fuse. With charge-level indicator (LED). Cable tie with Velcro tape. Wall-mounting possible.

Order number 4850 430 2520



QUICK CHARGERS

230 V. For shorter charge times for STIHL AK, AP and AR L batteries. Wall attachment and cable winding device in the casing base. With operating mode indicator via LED and active battery cooling.

NEW AL 301	
Order number	EA09 430 5500
AL 500	
Order number	4850 430 5700
NEW AL 501	
Order number	EA09 430 5700



AL 301-4 MULTIPLE BATTERY CHARGER

230 V. Multiple battery charger for charging up to 4 AP batteries or three AP batteries and an AR backpack battery overnight. Sequential battery charging. Can be secured either to the wall or on a shelf, or permanently installed in a vehicle. With operating mode indicator via LED and active battery cooling. Connecting cable and AP adapter for charging AR backpack batteries not included in delivery.

Order number **EA04 430 5500**

AR L BATTERIES

Can be used in the rain⁽⁴⁾

accessory

IPX4 certified.

Robust lithium-ion batteries with a very high power capacity for long running times.

Charge-level indicator via 6 green LED lights

Omfortable carrying system available as an

Can be used directly with BGA 300 and RMA 765 V.

conjunction with the AR L carrying system and the AR L

connecting cable, as well as power tools with a battery

AR 2000 L excluding AR L connecting cable, AP adapter and AR L

Also suitable for battery power tools with socket in

slot in conjunction with the AP adapter.

carrying system, 1,015 Wh battery power^①, 7.4 kg^②

AR 2000 L set with AR L connecting cable and AP adapter (excluding AR L carrying system), 1,015 Wh battery power ¹

 $\boldsymbol{\mathsf{AR\,3000\,L}}$ excluding connecting cable AR L, AP adapter and

carrying system AR L, 1,520 Wh battery power^①, 9.5 kg^②

AR 3000 L set with AR L connecting cable and AP adapter

(excluding AR L carrying system), 1,520 Wh battery power (1)

Order number 4871 400 6510

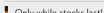
Order number 4871 200 0000

Order number 4871 400 6520

Order number 4871 200 0001

also additionally certified in accordance confirms that the products are resistant to water splashing from any direction, as already certified by internal testing.

4 Use in the rain e.g. with BGA 300 or otheruse in the rain approved products.



- Only while stocks last! O Power capacity according to the specifications of the cell manufacturer. The actual power capacity available during operation is lower, to increase service life
 - ② Weight excluding carrying system
 - 3 For explanation of symbols, see page 482

ADVANCE X-FLEX MODULAR HARNESS SYSTEM



PROFESSIONAL WORKING WITH BATTERY POWER TOOLS

Thanks to its combination of harness, cable guide and battery transport bag, the ADVANCE X-Flex modular harness system offers a convenient way to carry STIHL batteries as you work. The system also makes work easier, especially when using battery hedge trimmers or battery blowers that require a connecting cable for power supply - that is where the optional battery bag with connecting cable and the cable guide really shine. However, power tools with battery slots and adapters also benefit from the modular harness system because it helps to reduce the weight of the power tools as you work In this case the battery hangs comfortably from the harness.



NEW - AVAILABLE FROM SPRING 2024

ADVANCE X-FLEX HIP BELT

Padded hip harness with suspension eyelets for shoulder harness and FS harness. With an attachment bar for securing pockets and holders using the STIHL clip system. Robust clasp housing made from aluminium. Stomach padding as an accessory for even more comfortable wear.

Size	Waist circumference	Order number
S	78 - 127 cm	0000 710 910
М	89 - 143 cm	0000 710 910
L	98 - 177 cm	0000 710 910



NEW **ADVANCE X-FLEX HARNESS**

Slimline harness for carrying lighter loads and use in high temperatures. With suspension eyelets for the shoulder harness and attachment bar for securing pockets and holders using the STIHL clip system.

ize	Waist circumference	Order number
	78 - 127 cm	0000 798 2400
1	89 - 143 cm	0000 798 2401
	98 - 177 cm	0000 798 2402



NEW ADVANCE X-FLEX SHOULDER HARNESS

Complements the hip harness and belt for heavy loads. Very comfortable wear thanks to padding and adjustable harness length. It is easy to attach pockets and holders using the clip system. Large areas of high-visibility orange for good visibility.

Order number	0000 700 5801

NEW - AVAILABLE FROM SPRING 2024

ADVANCE X-FLEX BATTERY BELT SET

- ✓ Includes ADVANCE X-Flex hip belt in size M (waist circumference 89-143 cm), ADVANCE X-Flex shoulder harness and cable guide
- Belt available separately

0000 007 4803





WE RECOMMEND THE ADVANCE X-FLEX FS SET FOR USE WITH BATTERY BRUSHCUTTERS AND CLEARING SAWS

FOR FURTHER INFORMATION, PLEASE SEE PAGE 272



ADVANCE X-FLEX POCKETS

Extend your harness system with practical pockets and ergonomic accessories. The integrated STIHL clip system means these can easily be clipped onto the hip belt and harness or removed.





NEW

CABLE GUIDE

Order number



0000 491 1000

0000 882 6100



SMARTPHONE POCKET

Order number 0000 882 6700



SECURING CLIPS

STOMACH PADDING



2 units Order numbe

NEW

NEW

NEW

Order number

Order number

RADIO POCKET

0000 882 6600

0000 490 1800

0000 740 8800



NEW

Order number

BATTERY BAG

BATTERY BAG WITH

CONNECTING CABLE®

INNOVATIVE STIHL CLIP SYSTEM

0000 491 0300

0000 440 5100

All pockets and holders in the ADVANCE X-Flex modular harness system can be easily and quickly attached to the harnesses thanks to the innovative STIHL-developed clip system, which uses metal clips. The pockets and holders come with the clips already equipped, though they can also be bought individually online. So you can even equip them to other pockets you already have, and clip them onto a harness or belt.

① demopark silver medal - new products for 2023

 $[\]ensuremath{\mathfrak{D}} \text{ The maximum output is limited for some power tools when used with an AR battery with connecting }$ cable or an AP battery in a holster. Battery life remains unchanged.



AP-SYSTEM | BATTERY POWER TOOLS

NEW ADA 1000

Double battery slot adapter for using two AP batteries. Automatic switching to the second battery as soon as the first is flat. AP batteries not included in delivery.



For BGA 300¹ and RMA 765 V Order number 6909 400 4300

AP HOLSTER WITH CONNECTING CABLE®

Makes it possible to transfer energy between a STIHL AP battery and a power tool with a socket. Can be combined with the carrying system and the battery belt with harness. Not compatible with ADVANCE X-Flex modular harness system. Cable length: 120 cm. With integrated electronics for overload switching with acoustic signals.

COMFORT CARRYING SYSTEM

The comfort carrying system enables the BGA 200 to be used

the side of the user's body. These two modes can be switched

in different ways - either hand-held or hooked into a slot on

between easily and incredibly rapidly, making your work so

much easier - particularly during longer periods of use. The

a carrying system for AR backpack batteries. It cannot be

comfort carrying system can only be used in combination with

used with the battery belt or the AP carrying system. AR bat-

teries and the AR carrying system are not included in delivery.



Order number 4850 440 5101

AR L CARRYING SYSTEM

Carrying system for tool-free attachment of AR 2000 L and AR 3000 L. With 3-setting length-adjustable shoulder straps for individual adjustment to user height and flexible hip belt for ergonomic work. Power is supplied via the connecting cable and, as an optional extra, the AP adapter.



Order number 4871 490 0400

AP CARRYING SYSTEM

Convenient, lightweight carrying system for up to two AP batteries. Can be used in combination with an AP holster and a connecting cable - as an alternative to AR backpack batteries. Suitable for tools with a socket and tools with a battery slot.



Order number 4850 490 0400

PLUG COVER

For BGA 200

Order number

Protects against dust and dirt during longer periods of storage.

BA01 490 0400



For battery power tools with sockets, such as the BGA 100, BGA 200, HSA 130 R and HSA 130 T Order number 4850 432 2301

CONNECTING CABLE FOR AR L BATTERIES

For power supply when charging AR L batteries and when operating battery power tools. Cable length: 180 cm.



4871 440 2000 Order number

COVER FOR AP-SYSTEM BATTERY SLOT

For covering the battery slot on battery power tools in the STIHL AP-System. Protects against dust and dirt during longer periods of storage.



Order number 4850 602 0900



BATTERY BELT WITH HARNESS

Sturdy and ergonomically shaped belt with comfortable harness for weight distribution across hips and shoulders. Reduced total weight in the hand, as the battery in the AP holster with connecting cable is worn on the belt. Power is supplied by using this with additional accessories, such as the AP holster with connecting cable for tools with a socket, and additionally with an AP adapter for tools with a battery slot. Not suitable for the BGA 200 comfort carrying system.

Order number 4850 490 0500

ACCESSORIES: BAG FOR BATTERY BELT

Can be used to easily carry another AP battery or accessories such as safety glasses, gloves or resin remover spray. Attaches to the battery belt or AR carrying system. Not compatible with ADVANCE X-Flex modular harness system.



Order number 4850 491 0101

ACCESSORIES: AP ADAPTER

For power transfer between a STIHL AP battery, combined with the AP holster and connecting cable, or with a STIHL AR battery and a power tool with a battery slot, and for charging in combination with AL 301, AL 500, AL 501 or AL 301-4.



Order number 4850 440 0505

ACCESSORIES: WEIGHT KITS FOR AP ADAPTER

Attached to the AP adapter to improve the balance of the machine, e.g. for FSA 90, approx. 500 g.



4850 007 1001 Order number



HIP BELT WITH HOLSTER

Makes it easier to carry the SGA 85 battery sprayer when full. The SGA 85 lance can be fastened into the hip belt holster during breaks.

For SGA 85

Order number 4854 710 9100

SUPPORT CUSHION SET

Support cushion with harness adapter for securing the support cushion to the battery belt with harness, on the AP or AR L carrying system. Not suitable for combination with the modular harness system.



For BGA 100, FSA 120, FSA 120 R, FSA 200 R, FSA 200, FSA 135, FSA 135 R and RGA 140 0000 007 1045

BUMPER SPIKES

Large metal bumper spikes for coarse-barked wood.

For MSA 220 T and MSA 220 TC-O Order number MA01 664 0500



PROTECTIVE FEET

For protecting the power tool and battery from direct contact with the ground.



For HTA 66, HTA 86, HLA 66 and HLA 86 Order number 4857 007 1001

For protecting the power tool and battery from direct contact with the ground.



NEW For KMA 80 R and KMA 120 R Order number FA08 007 1001

For protecting the power tool and battery from direct contact with the ground. Already included in delivery with the HTA 135, HTA 150 and HTA 160.



For HLA 135, HTA 135, HTA 150, HTA 160 and KMA 135 R

 $\ \, \textcircled{\ \, }$ Full functionality only available with BGA 300 from generation .1 onward (BAO3 011 5910). No automatic switching to second battery slot with BGA 300 generation .0 (BA03 011 5900). To determine the generation, please check the information on the rating plate of your power tool.

2) The maximum output is limited for some power tools when used with an AR battery with connecting cable or an AP battery in a holster. Battery life remains unchanged.







BATTERY BOXES (SYSTAINER³ SYSTEM)

For safe storage and easy, compact transport of batteries, chargers and other accessories. The boxes are stackable and it is possible to access a single box within a stack thanks to the T-Loc closure. The STIHL battery boxes in the Systainer³ system fit perfectly into the bott vario³ system and can be integrated flexibly.

Battery box S

With trays for two AP batteries and one AL charger.

Order number 0000 882 9703

Battery box M

With trays for six AP batteries and one AL charger.

Order number 0000 882 9704

Battery box L

With base cushion, e.g. for one AR L battery and a carrying system or for AP

batteries.

Order number 0000 882 9705

POWER BOXES

Our power boxes are fully equipped with two AP batteries and a charger, to facilitate extended periods of work with battery power tools.



Power box 2

Power box 1 (similar to illustration) Ideal for use with battery hedge trimmers or arborist saws. Contains: 2 × AP 200, 1 × AL 301 4850 200 0033^① Order number

Power box 2

Ideal for use with battery brushcutters or hattery lawn mowers Contains: 2 × AP 300 S, 1 × AL 501 Order number 4850 200 0035^①

Power box 3 (similar to illustration) Ideal for use with the MSA 300 battery chainsaw. Contains: 2 × AP 500 S. 1 × AL 501

Order number **EA01 200 0002** ^①

BATTERY CARRIER

For simple and practical transport of up to six AP batteries. AP batteries not included in delivery.



Order number 4850 490 0600

 $\textcircled{\scriptsize 10}$ Battery box (Systainer³ system) S (0000 882 9703) included in delivery 2) The maximum output is limited for some power tools when used with an AR battery with connecting cable or an AP battery in a holster. Battery life remains unchanged.

$\ensuremath{\mathfrak{I}}$ The comfort carrying system for the BGA 200 can only be used with the carrying system for AR L batteries It cannot be combined with the AP battery belt or the AP carrying system.

NEW

TIMBERSPORTS® EDITION CHAINSAW BAG

Flexible, durable bag made from water-resistant material in the TIMBERSPORTS® design for tidy storage and transport of chainsaws and accessories. Suitable for bar lengths up to 50 cm, base panel for increased stability, practical internal pockets for accessories such as batteries, charger, chains, marker sprays and more. The contents shown are not included with the bag.

Order number 0000 900 4300

BATTERY CARRY BAG

Easy-to-carry, lightweight, hard-wearing bag for clean storage of STIHL battery tools accessories, e.g. for two batteries with a charger.



Order number 0000 881 0520



Lightweight, durable bag for transport and storage of all STIHL KombiEngines with a loop handle, and the FS-KM or HL-KM KombiTools. Also ideal for the KMA 80 R, KMA 120 R, KMA 135 R, HSA 50, HSA 60, HSA 100, HLA 56, BGA 57, BGA 60, BGA 86 and BGA 100 battery power tools, each with one battery and charger. The contents shown are not included with the bag.

Order number 0000 881 0507

POWER TOOLS WITH A SOCKET

ENERGY SUPPLY AND CARRYING SYSTEMS





HSA 130 R (previously: HSA 94 R)

BGA 100



HSA 130 T (previously: HSA 94 T)



BGA 200

For charging the battery

BATTERY POWER SUPPLY



AP 300 S AP 500 S



ADVANCE X-Flex AP battery bag with connecting cable³



AP holster with connecting



AR 2000 L AR 3000 L

Connect-

ing cable

for AR L

batteries

AR 2000 L AR 3000 L



ing cable for AR L batteries



AP adapter

Connect-

CARRYING SYSTEMS



ADVANCE X-Flex modular harness system

For information about

pockets and holders for the ADVANCE X-Flex modular

harness system, see page 468



Battery belt with harness or AP carrying system³



Carrying system for AR L

ATTACHMENT OPTIONS



Support cushion set for BGA 100, FSA and RGA 140



Support cushion set for BGA 100. FSA and RGA 140



Comfort carrying system for the BGA 200³









AP-SYSTEM | BATTERY POWER TOOLS

WHAT DO THE 80% AND 100% CHARGING

A battery will reach 80% of its charging capacity relatively quickly via increasing voltage while the charging current remains uniform. Once this level has been achieved, the current decreases and the voltage stops increasing, which protects the battery cells. That is why the remaining 20% is only reached very slowly. This is so that the battery capacity is maintained over many charging cycles and the

TIMES MEAN?

service life is increased.

		AP 100	AP 200	AP 300 S		AP 500 S	AR 2000 L	AR 3000 L
			TIME SAFE	370M				
BATTERY POWER [®] (Wh)			187	281	_	337	1,015	1,520
BATTERY CHARGING TIMES, C	CAPACIT	Y: 80% / 100% (min)						,
AL 301	NEW	75/100	40/55	55/80		70/90	220/290	330/430
AL 301-4		30/45	40/55	55/80		70/90	220/290	330/430
AL 500	!	30/45	30/45	30/45		40/55	110/150	170/220
AL 501	NEW	30/45	25/35	30/45		40/55	120/160	180/230
WORKING HOURS PER BATTE	RY CHAF	RGE ^② (up to min)						
MSA 160 C-B	NEW	-	42	62		74	195	300
MSA 200 C-B	NEW	-	42	50		60	175	260
MSA 220 C-B	NEW	-	32	37		44	220	310
MSA 300/MSA 300 C-O		-	-	-		20 - 44 [@]	-	-
MSA 161 T		-	42	62		74	195	300
MSA 220 T/MSA 220 TC-O		-	16	29		34	109	174
HTA 66		18	42	68		82	210	300
HTA 66 K	NEW	18	42	68		82	210	300
HTA 86		18	42	68		82	210	300
HTA 135		10	22	70		54	160	240
HTA 150 Forest/maintenance variant	NEW	15/25	30/52	60/100		68/113	222/374	333/559
HTA 160	NEW	18	36	70		80	262	393
FSA 86 R with line mowing head/with	PolyCut	17/30	35/60	52/85		62/102	185/300	280/450
FSA 120 with grass-cutting blade	NEW [®]	30 - 20 ^③	60 - 40 ^③	100 - 60 ^③		130 - 70 ³	380 - 200 ^③	510 - 280 ^③
FSA 120 with line mowing head	NEW [®]	15 -10 ^③	30- 20 ^③	50-30 ^③		60-35 ^③	20-120 ^③	300 170 ^③
FSA 120 R with line mowing head	NEW ^⑤	15-10 ^③	30 - 20 ^③	50 - 30 ^③		60 - 35 ³	200 - 120 ³	300 - 170 ^③
FSA 135 with grass-cutting blade		25 - 16 ^③	50 - 30 ^③	100 - 50 ^③		120 - 60 ⁽³⁾	310 - 160 ^③	430 - 240 ^③
FSA 135 R with nylon mowing head		14 - 10 ^③	28 - 17 ^③	45 - 25 ^③		54 - 30 ³	160 - 90 ^③	220 - 130 ^③
FSA 200 with line mowing head	NEW ³	-	20 - 10 ^③	32 - 16 ^③		40 - 20 ³	120 - 60 ^③	180 - 90 ³
FSA 200 with brush-cutting knife	NEW [®]	-	32 - 16 ^③	60 - 30 ^③		70 - 35 ^③	210 - 105 ^③	315 - 150 ^③
FSA 200 with grass-cutting blade	NEW ³	-	32 - 16 ^③	60 - 30 ^③		70 - 35 ³	210 - 105 ^③	315 - 150 ^③
RGA 140		25 - 16 ^③	50 - 30 ³	100 - 50 [©]		120 - 60 ^③	310 - 160 ^③	430 - 240 ^③
HSA 100	NEW	75	150	225		270	1,135	1,700
HSA 130 R/HSA 130 T		54 - 42 ³	108 - 84 ^③	167 - 130 ^③		200 - 155 ^③	690 - 565 ³	985 - 800 ^③
HLA 66		72	144	223		268	715	1,040
HLA 86		72	144	223		268	715	1,040
HLA 135/HLA 135 K		32	64	95		114	345	520
KMA 120 R with FS-KM, line mowing head [©]	NEW ³	-	30 - 15 [©]	50 - 25 [®]		60 - 30 ⁽³⁾	180 - 90 ^③	270 - 130 ^③
KMA 120 R with FS-KM, grass-cutting blade [®]	NEW ³	-	60 - 35 ^③	100 - 55 ³		120 - 60 ^③	360 - 180 ^③	490 - 260 ³
KMA 135 R with FS-KM, line mowing head [©]		14-7 [®]	28 - 14 [©]	45 - 22 [®]		54 - 26 ⁽³⁾	160 - 80 ^③	200 - 115 ³
KMA 135 R with FS-KM, grass-cutting blade [©]		25 - 16 ^⑤	50 - 30 ^③	100 - 50 [⊚]		120 - 60 ^③	310 - 160 ^③	430 - 240 ^③

Recommended battery

Only while stocks last!

Reduced tool performance

⁻ Not recommended

① Power capacity according to the specifications of the cell manufacturer. The actual power capacity available during operation is lower, to increase service life

② The battery working times and area specifications for each battery charge are estimates and may vary depending on how the tool is used and what is being cut

³ Level 1 - level 3 / 4

 $[\]textcircled{4}$ The working time per battery charge varies depending on the operating mode selected

⑤ Available from spring 2024

Working times in combination with other KombiTools can be found at stihl.de/akku-laufzeiten

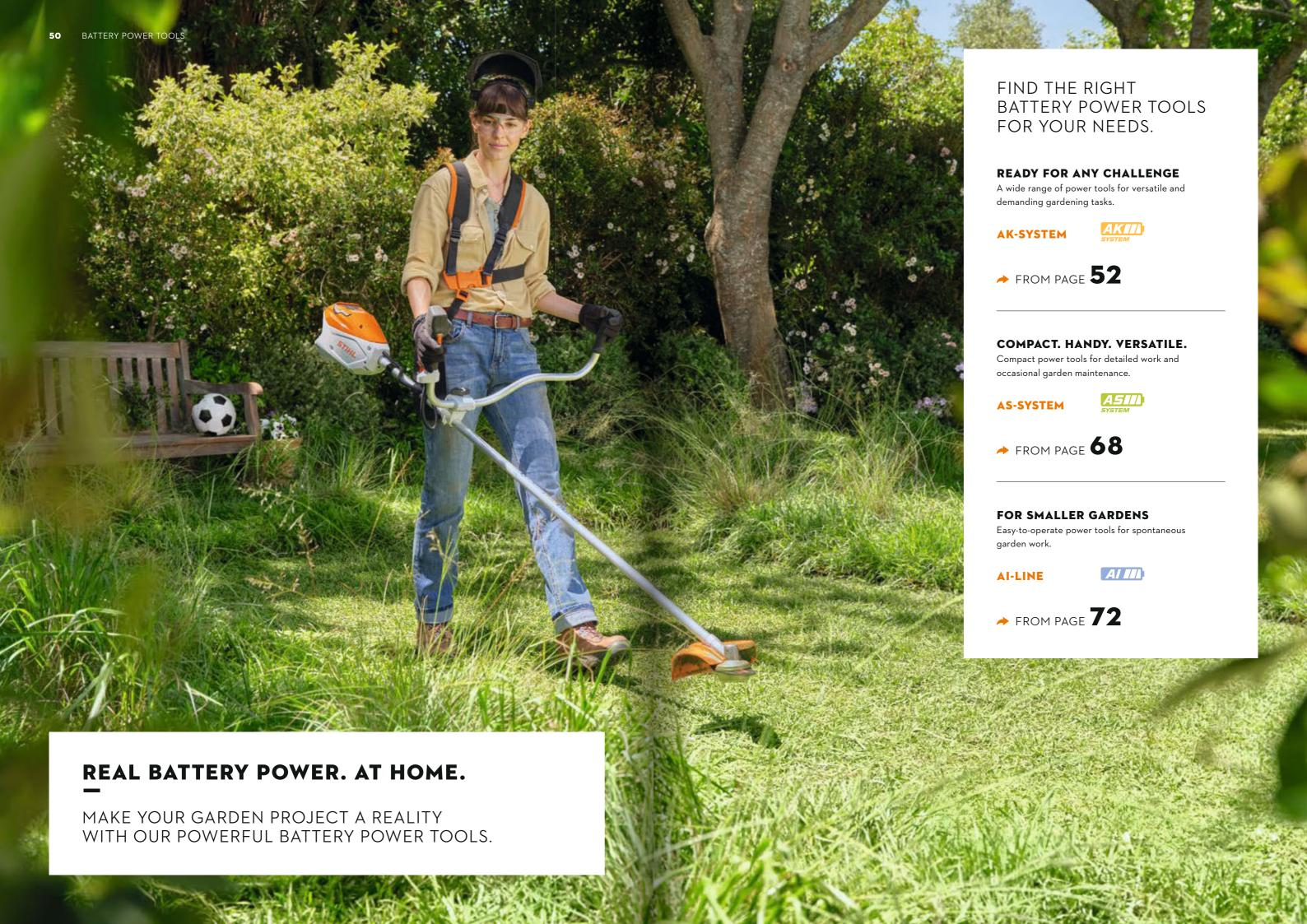
		AP 100	AP 200	AP 300 S	AP 500 S	AR 2000 L	AR 3000 L
				THE STATE OF THE S			
BATTERY POWER ^① (Wh)			187	281	337	1,015	1,520
WORKING HOURS PE	R BATTERY CHAF	RGE ^② (up to min)					
TSA 230		7	14	22	26	80	125
KGA 770		84	168	260	312	-	-
SGA 85		510	1,000	-	-	-	-
BGA 86		11	17	26	31	90	140
BGA 100		32 - 8 ^③	66, 28, 17, 12 ^③	103, 44, 26, 20 ^③	123, 52, 31, 24 ^③	375, 160, 100, 75 ^③	555, 225, 140, 105 ^③
BGA 200		24 - 4 ^③	49, 21, 11, 7 ³	95, 38, 20, 14 ³	114, 45, 24, 17 ³	315, 146, 76, 53 ^③	500, 220, 117, 85 ³
BGA 300		-	16, 13, 13, 13 ^③	25, 18, 14, 10 ^③	29, 21, 17, 12 ³	97, 72, 57, 48 ³	140, 105, 83, 61 ^③
SPA 130	NEW	50	100	150	180	545	815
SPA 140	NEW	50	100	150	180	545	815
RANGE PER BATTERY	CHARGE ^② (up to	m²)					
RMA 443 PV	NEW ⁴	-	360	530	640	-	-
RMA 448 PV	NEW ⁴	-	340	510	610	-	-
RMA 453 PV	NEW ⁽⁴⁾	-	300	450	540	-	-
RMA 765 V		-	-	400	480	2,050	3,100
RMA 2 RPV		210	420	630	760	-	-



Recommended battery
Reduced tool performance

⁻ Not recommended

Power capacity according to the specifications of the cell manufacturer. The actual power capacity available during operation is lower, to increase service life
 The battery working times and area specifications for each battery charge are estimates and may vary depending on how the tool is used and what is being cut







NEW **MSA 60 C-B**

36 V \cdot 0.9 kW $^{\circ}$ \cdot 2.5 $^{\circ}$ / 2.9 kg $^{\circ}$



Easy- and convenient-to-use battery chainsaw for occasional grounds maintenance and straightforward but skilled manual jobs. 1/4"-PM3 saw chain for excellent cutting performance and a clean cut, ergonomic control lever with potentiometer function for infinitely variable speed control, STIHL chain tensioning for tool-free tensioning of the saw chain, transparent oil tank for easy visual checking of the fill level. For more information on features and technical details, see page 114.

MSA 60 C-B excluding battery and charger @

Bar length 30 cm

MA04 011 5800 Order number

MSA 60 C-B set with AK 20 and AL 101⁽⁴⁾

30 cm Bar length Order number MA04 011 5806



NEW

MSA 70 C-B

36 V • 1.1 kW $^{\circ}$ • 2.5 $^{\circ}$ / 2.9 kg $^{\circ}$



Lightweight and comfortable battery chainsaw with 25% more cutting performance than the MSA 60 C-B. Ideal for occasional grounds maintenance, cutting logs on the ground and straightforward but skilled manual jobs. 1/4"-PM3 saw chain for excellent cutting performance and a clean cut, ergonomic control lever with potentiometer function for infinitely variable speed control, STIHL chain tensioning for tool-free tensioning of the saw chain, transparent oil tank for easy visual checking of the fill level. For more information on features and technical details, see page 114.

MSA 70 C-B excluding battery and charger ⁽⁴⁾

MAO4 011 5816

MSA 70 C-B set with AK 30 and AL 101⁽⁴⁾

HSA 50

36 V • 2.9 kg[©]

details, see page 158.

Bar length

Bar length

Order number

Order number

HSA 50 excluding battery and charger

HSA 50 set with AK 10 and AL 101

4521 011 3530

4521 011 3540

50 cm

Lightweight and quiet battery hedge trimmer for trimming

bushes, shrubs, and medium-sized hedges. Laser-cut,

blade geometry for perfect cuts and a healthy hedge.

diamond-ground and hardened blades, teardrop-shaped

Comfortable and effortless work due to optimum power

tool balance, ergonomically shaped control handle, loop

handle with inner switch, and low weight. Screw-on blade

tip protector to prevent wear when working near the ground

or along walls. For more information on features and technical

Bar length 30 cm

Order number

30 cm Bar length Order number

MA04 011 5822



HSA 60

36 V • 3.5 kg³



Battery hedge trimmer with very powerful cutting performance for demanding applications, such as trimming bushes and tall hedges. Laser-cut, diamond-ground and hardened blades, teardrop-shaped blade geometry for perfect cuts and a healthy hedge. Effortless and ergonomic working thanks to optimal power tool balance, rotatable multi-function handle, loop handle with inner switch, and STIHL anti-vibration system. Anti-block system for easy change of the cutting blades' rotational direction in the event of blockages. EC engine for constant output and long service life. Screw-on blade tip protector to prevent wear when working near the ground or along walls. For more information on features and technical details, see page 158.

HSA 60 excluding battery and charger

Order number HA06 011 3500

HSA 60 set with AK 10 and AL 101 Bar length 60 cm

HA06 011 3510 Order number



With guide bar and saw chain

B = STIHL Quick Chain Tensioning C = Comfort version

 \odot Further comparison values for petrol-driven chainsaws are available on page 114 2) Weight excluding battery, guide bar and saw chain 3 Weight excluding battery, including guide bar and saw chain

S Weight excluding battery

⁶ For explanation of symbols, see page 482



Lightweight battery pole pruner with high cutting performance for tree maintenance work of all types. 1/4"-PM3 saw chain and side-mounted chain tensioning. With branch hook for easy removal of cuttings from the tree, semi-transparent oil tank, ergonomic control unit and detachable shaft for easy transport and space-saving storage. Total length 280 cm. For more information on features and technical details, see page 120.



HTA 50 excluding battery and charger

HTA 50 set with AK 20 and AL 101³

HLA 56

36 V • 3.8 kg^③

Lightweight battery long-reach hedge trimmer for cutting taller hedges and shrubs in your home garden. Single-sided cutter blade in a teardrop shape, variably adjusted blade angle from -45° to +90°, detachable shaft for easy transport. Carrying length 115 cm, total length 210 cm. For more information on features and technical details, see page 164.



HLA 56 excluding battery and charger Bar length 45 cm

HA01 011 2900

HLA 56 set with AK 20 and AL 101

Order number

Bar length HA01 200 0011 Order number

HLA set with 2 × AK 20 and AL 101

Bar length 45 cm

HA01 200 0008 Order number

 \odot Further comparison values for petrol-driven pole pruners are available on page 120

2) Weight excluding battery, guide bar and saw chain

3 With guide bar and saw chain

Weight excluding battery







FOOT

See page 64

See page 64 HARNESS

⑤ Further comparison values for petrol-driven brushcutters are available on page 276

Weight excluding battery, including cutting tool and guard

³ For explanation of symbols, see page 482

FSA 57

36 V · 0.4 kW ^⑤ · 2.7 kg ^⑥

Very lightweight and easy-to-use battery brushcutter for maintaining lawns and lawn edges in outdoor areas around your home. Cutting circle diameter of 280 mm, shaft length adjustable at the press of a button and handle adjustment with no need for tools. Spacer for mowing around obstacles such as trees and shrubs. Soft handle with an optimised usage concept. AutoCut C 3-2 line mowing head that can be refilled from the outside with no tools needed Alternatively, the PolyCut 3-2 mowing head with plastic blades is available as an accessory. For more information on features and technical details, see page 276.

FSA 57 excluding battery and charger Order number 4522 011 5730

FSA 57 set with AK 10 and AL 101 Order number 4522 011 5740

FSA 57 set with 2 × AK 10 and AL 101 Order number 4522 200 0006



SEE FROM PAGE 282

FSA 60 R

36 V • 0.65 kW^⑤ • 3.1 kg^⑥







Battery brushcutter in a contemporary design for lawn and lawn edge maintenance. Cutting circle diameter 350 mm. Ergonomic control handle with infinitely variable speed control, loop handle, and sturdy aluminium shaft. Spacer bracket for mowing around obstacles such as trees and shrubs. With AutoCut C 6-2 mowing head. Alternatively, the PolyCut 6-2 mowing head with plastic blades is available as an accessory. For more information on features and technical details, see page 278.

ACCESSORIES: HARNESS See page 270

FSA 60 R excluding battery and charger Order number FA04 011 5700

FSA 60 R set with AK 20 and AL 101 Order number FA04 011 5740

FSA 60 R set with 2 × AK 20 and AL 101 Order number FA04 200 0002



CORRESPONDING BATTERIES AND CHARGERS

SEE FROM PAGE 65



PROFESSIONAL TIP

SOAKING POLYCUT BLADES

Did you know that PolyCut plastic blades last longer if they are stored in water? The blades absorb some of the moisture, making them less brittle, and this reduces wear on contact with fence posts or hard edges. The same course ally increase the service life of PolyCut blades, worn, and then keep mowing with the side that















NEW FSA 80

INCREASED PERFORMANCE IN THE AK-SYSTEM

The most powerful battery brushcutter in the STIHL AK-System, offering very good cutting performance for mowing grass and trimming lawn edges in your home garden. Brushless EC motor, speed control and two power settings (Eco and Max), bike handle, tool-free handle adjustment, tool detection, and harness for fatigue-free working achieved through good balance. With GSB GrassCut 230-2 blade. Wide range of cutting tools available as accessories. For more information on features and technical details, see page 278.



36 V ⋅ 1.0 kW^① ⋅ 4.9 kg^②

FSA 80 excluding battery and charger

Order number FA08 011 5700

FSA 80 set with AK 30 and AL 101

Order number FA08 011 5710

Additional versions

FSA 80 R excluding battery and charger FA08 011 5720

FSA 80 R set with AK 30 and AL 101 FA08 011 5730

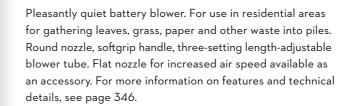
R = Loop handle





BGA 57

36 V • 9 N ³ • 2.3 kg ⁴



BGA 57 excluding battery and charger
Order number 4523 011 5960

BGA 57 set with AK 20 and AL 101

Order number 4523 011 5970

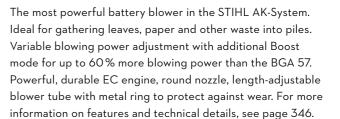
BGA 57 set with 2 × AK 20 and AL 101 Order number **4523 200 0006**



NEW

BGA 60

36 V \cdot 15 N $^{\odot}$ \cdot 2.3 kg $^{\odot}$



BGA 60 excluding battery and charger

Order number BA04 011 5900

BGA 60 set with AK 30 and AL 101 Order number **BAO4 011 5940**





② Weight excluding battery, including cutting tool and guard

Ш

5 Alas

`___

.

p

1

 $[\]ensuremath{\mathfrak{I}}$ Power given in Newton (N) for comparison of blower outputs

Weight excluding battery

³ For explanation of symbols, see page 482



SHA 56

36 V • 4.2 kg^①

A practical 2-in-1 tool for vacuuming leaves and hedge trimmings as well as blowing foliage and paper into piles. Converts easily from vacuum shredder to blower - no tools required. Turning handle with variable speed regulator for excellent ergonomics in both operating modes. Additional front handle, metal star-shaped shredder and padded harness for use as a vacuum shredder. The standard collection bag hooks onto the suction tube and has an asymmetrical design to facilitate maximum legroom. Backpack collection bag available as an accessory. Round nozzle and two-setting length-adjustable blower tube when used as a blower. Flat nozzle for increased air speed available as an accessory. For more information on features and technical details, see page 350.

SHA 56 excluding battery and charger Order number **\$A02 011 7100**

SHA 56 set with AK 20 and AL 101 Order number **\$A02 200 0000**

R = Loop handle





SHA 56 - ONE POWER TOOL, **TWO APPLICATIONS**

The SHA 56 is a practical 2-in-1 tool, both a vacuum shredder and a blower in one. Converting the vacuum shredder to a blower - or vice versa - is straightforward and does not require the use of tools. The handle can be turned through 180°. This ensures excellent ergonomics in both operating modes. The collection bag is quickly and easily hung onto the suction pipe, making the SHA 56 ready for use in an instant.



The overview of battery charging times, working time per charge and battery life is available on pages 66 and **67** as well as at **stihl.com** under STIHL battery technology - battery life and charging times.



② Further comparison values for petrol-driven KombiEngines are available on page 172 3 Weight excluding battery and KombiTool

① Weight excluding battery, in vacuum mode



NEW

KMA 80 R

36 $V \cdot 1.0 \, kW^{\odot} \, 3.1 \, kg^{\odot}$



Lightweight battery KombiEngine with high torque for energyefficient, low-noise working. Versatile use due to wide range of STIHL KombiTools. AK battery slot in the power tool, brushless EC motor, speed control and two power settings (Eco and Max), loop handle with tool-free handle adjustment. Barrier bar can be easily mounted or detached. Side gearshift lock, rotating suspension eyelet The KMA 80 R cannot be used with the FSB-KM brushcutter. For more information on features and technical details, see page 172.

KMA 80 R excluding battery and charger Order number FA08 011 6800

RELATED KOMBITOOLS:













RG-KM ROTARY CUTTING HEAD



SEE FROM PAGE 173

② Ear protection must be worn when using the BG-KM blower ⑤ For explanation of symbols, see page 482







Lightweight, easy-to-manoeuvre battery lawn mower with a 33 cm cutting width for small areas of lawn. With flow-

optimised blade, central cut-height adjustment and 2-level

height-adjustable bar. Including folding 30-litre grass catcher

box with fill-level indicator. For more information on features

RMA 239 C 36 V • 15.0 kg^①

> Lightweight, manoeuvrable battery lawn mower with a 37 cm cutting width for small to medium-sized areas of lawn. With flow-optimised blade, central cut-height adjustment as well as 2-setting height-adjustable folding comfort handlebar. Includes folding 40-litre grass catcher box with fill-level indicator. For more information on features and technical details, see page 236.

RMA 235 excluding battery and charger Order number 6311 011 1415

and technical details, see page 236.

RMA 239 C excluding battery and charger

6320 011 1435 Order number

RMA 239 C set with AK 30 and AL 101

6320 011 1463 Order number

RMA 239 excluding battery and charger 6320 011 1430

RMA 239 set with AK 30 and AL 101 6320 011 1461



NEW - AVAILABLE FROM SPRING 202

RMA 243

36 V • 25.0 kg^①

Compact battery lawn mower with a 41 cm cutting width, 4-in-1 function, side discharge as well as mulching insert and multi-blade for small to medium-sized lawns in noise-sensitive environments. Sheet steel housing with EC motor, additional battery transport slot, central cut-height adjustment and folding 2-setting height-adjustable comfort handlebar. Including folding 52-litre grass catcher box with fill-level indicator. For more information on features and technical details, see page 236.

RMA 243 excluding battery and charger Order number **WA20 011 1400**

RMA 243 set with AK 20 and AL 101 Order number WA20 011 1410



Battery lawn mower with 46 cm cutting width, 4-in-1 function, side discharge as well as mulching insert and multi-blade for medium-sized lawns in noise-sensitive environments. Sheet steel housing with EC motor, additional battery transport slot and single-gear wheel drive for convenient working. Central cut-height adjustment, folding 2-setting height-adjustable comfort handlebar. Including folding 52-litre grass catcher box with fill-level indicator. For more information on features and technical details, see page 236.

RMA 248 T excluding battery and charger WA21 011 1410

RMA 248 T set with AK 30 S and AL 101

WA21 011 1430 Order number

Order number

RMA 248 excluding battery and charger WA21 011 1400

RMA 248 set with AK 20 and AL 101 WA21 011 1420

C = Comfort version

NEW

RMA 235

36 V • 13.0 kg^①

Weight excluding battery

② For explanation of symbols, see page 482 T = single-gear wheel drive



BATTERY POWER TOOLS | AK-SYSTEM



Large battery lawn mower with 51 cm cutting width, 4-in-1 function, side discharge as well as mulching insert and multiblade for medium-sized lawns in noise-sensitive areas. Sheet steel housing with EC motor, additional battery transport slot and single-gear wheel drive for convenient working. Central cut-height adjustment, folding 2-setting height-adjustable comfort handlebar. Including folding 55-litre grass catcher box with fill-level indicator. For more information on features and technical details, see page 236.

RMA 253 T excluding battery and charger

WA22 011 1410 Order number

RMA 253 T set with AK 30 S and AL 101

WA22 011 1430 Order number

Additional versions

NEW

RMA 253 excluding battery and charger WA22 011 1400

RMA 253 set with AK 30 S and AL 101 WA22 011 1420



Compact battery lawn mower with a 41 cm cutting width, 4-in-1 function, side discharge as well as mulcher and multiblade for medium-sized lawns with lots of awkward corners. Plastic housing with plastic abrasion strips, central cut-height adjustment, as well as folding 2-setting height-adjustable comfort handlebar. With flow-optimised blade and automatic speed control for longer battery life. Electric Vario wheel drive for comfortable work. Including folding 52-litre grass catcher box with fill-level indicator. For more information on features and technical details, see page 236.

RMA 443 V excluding battery and charger

Order number WA40 011 1420

RMA 443 V set with AK 30 S and AL 101

WA40 011 1440

RMA 443 excluding battery and charger WA40 011 1400

RMA 443 set with AK 30 S and AL 101 WA40 011 1435



Powerful battery lawn mower with 46 cm cutting width, 4-in-l function, side discharge, as well as mulcher and multi-blade for medium-sized lawns. Plastic housing with plastic abrasion strips, central cut-height adjustment, as well as folding 2-setting height-adjustable comfort handlebar. With flowoptimised blade and automatic speed control for longer battery life. Electric Vario wheel drive for comfortable work. Including folding 52-litre grass catcher box with fill-level indicator. For more information on features and technical details, see page 238.

WA41 011 1430

RMA 448 V excluding battery and charger

Order number WA41 011 1400

RMA 448 V set with AK 30 S and AL 101



Highly maneuverable and efficient battery lawn mower with a 46 cm cutting width for small and medium-sized areas of lawn. With central cut-height adjustment and easily adjustable handle bar for user comfort. Usable for four applications: mowing, mulching, catching and grass side discharge. With robust steel housing, optional Eco mode, additional battery transportation slot and 60-litre textile grass catcher box. For more information on features and technical details, see page 238.

RMA 460 excluding battery and charger Order number 6368 011 1402



T = single-gear wheel drive V = Vario wheel drive

 Weight excluding battery ② For explanation of symbols, see page 482



RLA 240 36 V • 15.0 kg^①

Compact battery aerator for scarifying and combing smaller areas of lawn. Central adjustment of the working depth by means of a rotary switch on the housing, handlebar with 4-setting height adjustment, 34 cm working width, 16 blades. Including an aerator roller and 50-litre grass catcher box. For more information on features and technical details, see page 241.

RLA 240 excluding battery and charger

Order number 6291 011 6600

RLA 240 set with AK 30 and AL 101 Order number 6291 200 0006

RLA 240 set with 2 × AK 30 and AL 101 Order number 6291 200 0003

SHAFT EXTENSIONS

For simple extension of reach by 50 cm. Made of aluminium.

BATTERY POWER TOOLS | AK-SYSTEM



For HLA 56, weight 500 g Order number HA01 820 5000



PROTECTIVE FEET

For HTA 50, weight 465 g

For protecting the power tool and battery from direct contact with the ground.



For HLA 56 and HTA 50 Order number HA01 007 1000



NEW For KMA 80 R and KMA 120 R Order number FA08 007 1001



COLLECTION BAG ATTACHMENT SET

45 l. Reduces tool weight for fatigue-free working. Attachment set including collection bag, elbow and adapter. Tool-free mounting possible.



For SHA 56

SA02 007 1000 Order number

BATTERY CARRY BAG

Easy-to-carry, lightweight, hard-wearing bag for clean storage of STIHL battery tools accessories, e.g. for two batteries with a charger.



Order number 0000 881 0520

COVER FOR THE AK-SYSTEM BATTERY SLOT

To cover the battery slot on STIHL AK-System power tools (apart from the RMA 235,RMA 239, RMA 243, RMA 248, RMA 253, RMA 443, RMA 448 and RLA 240). Protects against dust and dirt during longer periods of storage.



Order number 4520 602 0900



TIMBERSPORTS® EDITION CHAINSAW BAG

Flexible, durable bag made from water-resistant material in the TIMBERSPORTS® design for tidy storage and transport of chainsaws and accessories. Suitable for bar lengths up to 50 cm, base panel for increased stability, practical internal pockets for accessories such as batteries, charger, chains, marker sprays and more. The contents shown are not included with the bag.

Order number 0000 900 4300

Only while stocks last!

AK BATTERIES

Compatible with the STIHL AK-System. Lightweight lithium-ion batteries with charge-level indicator (four LEDs). Available with different power capacities.



AK 10 Order number	72 Wh battery power, 0.8 kg $^{\odot}$ 4520 400 6530
AK 20 Order number	144 Wh battery power, 1.2 kg [©] 4520 400 6535
AK 30 Order number	180 Wh battery power, 1.3 kg [©] 4520 400 6540
	180 Wh battery power, 1.3 kg ^② 4520 400 6545

AL 101 STANDARD CHARGER

230 V. compatible with STIHL AK and AP batteries. Overnight charging of multiple batteries possible on one electric fuse. With chargelevel indicator (LED). Cable tie with Velcro tape. Wall-mounting possible.



Order number 4850 430 2520

AL 301 QUICK CHARGER

230 V. For shorter charge times for STIHL AK, AP and AR L batteries. Wall attachment and cable winding device in the casing base. With LED operating mode indicator and active battery cooling.

Order number EA09 430 5500



PROFESSIONAL TIP

FROM CHARGING TO STORAGE: HOW TO HANDLE BATTERIES CORRECTLY.

Charging our lithium-ion batteries is an easy, fast process. All you need to do is observe a few simple rules: Batteries should always be charged at room temperature where possible. There is no need to warm them up on a radiator - in fact, doing this could actually damage the battery. If you wish to charge your battery outdoors, please ensure that the battery is not exposed to direct sunlight while it charges. In addition, it is normally sufficient to charge the battery to around 80% of its capacity. This can save you time when you need to charge it quickly.

You should also ensure that the temperature is right when transporting and storing batteries: moderate temperatures (ideally around 20°C) are best. For storage, we recommend charging or discharging the battery until two LED lights are illuminated. This charge level has been found to be ideal for battery storage.

		_			
	-	_	_		
0	-	-			
		178	E.		
,	-	-			
•			_		

AK 10



AK 30

BATTERY POW	/ER [®]	72 Wh	144 Wh	180 Wh
BATTERY CH	IARGING TIMES, CAPACITY: 80%/100%			
AL 101	C	70/95 min	135/180 min	160/205 min
AL 301	172	25/40 min	30 / 50 min	35/60 min



















① Increased maximum battery performance capacity

³ Power capacity according to the specifications of the cell manufacturer The actual power capacity available during operation is lower, to increase service life

		ΑK	30
1	IEW	ΑK	30



AK 20

AK 10





BATTERY RA	NGE ⁽⁾ (E)	(AMPLE USE) AND WO	RKING TIME PER BAT	TTERY CHARGE®	(up to)	
MSA 60 C-B		When sawing square timber (10 × 10 cm): up to		18 min 60 cuts	40 min 160 cuts	55 min 190 cuts
MSA 70 C-B		When sawing square timber (10 × 10 cm): up to		18 min 60 cuts	40 min 160 cuts	45 min 210 cuts
HSA 50		Up to of hedge	Control of	50 min 175 m²	100 min 350 m²	130 min 420 m²
HSA 60		Up to of hedge	SHEET	70 min 220 m²	140 min 490 m²	175 min 560 m²
HLA 56		Up to of hedge	Service Control	50 min 190 m²	100 min 380 m²	120 min 460 m²
HTA 50		When sawing square timber (10 × 10 cm): up to		25 min 80 cuts	45 min 170 cuts	60 min 220 cuts
FSA 57 (with line mowing	ı head)	Lawn edges: up to/ Lawn: up to		25 min 625 m / 125 m²	50 min 1,250 m / 250 m²	60 min 1,500 m/300 m²
FSA 60 R [®] (with line mowing	ı head)	Lawn edges: up to/ Lawn: up to		13 min 500 m / 100 m²	30 min 1,250 m / 250 m²	38 min 1,500 m / 300 m²
FSA 80 R	NEW	Lawn edges: up to/ Lawn: up to		12 - 8 min [@] 500 m / 100 m²	25 – 15 min [©] 1,250 m / 250 m²	30 − 20 min [®] 1,500 m / 300 m²
FSA 80	NEW	Lawn edges: up to/ Lawn: up to		20 – 10 min [©] 1,000 m/200 m²	50 - 30 min [©] 2,500 m / 500 m²	60 - 40 min [©] 3,000 m / 600 m²
BGA 57		Dry leaves on asphalt: up to	-	10 min 380 m²	22 min 760 m²	27 min 900 m²
BGA 60		Dry leaves on asphalt: up to		9 min [©] 380 m ^{2©}	13 min [©] 760 m ^{2©}	16 min [©] 900 m² [©]
SHA 56		Dry leaves on asphalt in vacuum mode / blowing mode up to		12 min 38 m²/300 m²	25 min 75 m² / 600 m²	30 min 90 m²/700 m²

Only while stocks last!	Recommended battery
	Reduced tool performance

① The values provided are estimates and may vary depending on what is being cut or vacuumed ② The battery working times and area specifications for each battery charge are estimates and may vary depending on how the tool is used and what is being cut or vacuumed

AK 10

AK 20

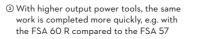
! AK 30 NEW AK 30 S







	TOL (LA	AMP EL OSE/ AND W	ORKING TIME PER BA	FIERT CHARGE	(ap to)	
KMA 80 R (with FS-KM instal and grass-cutting		Lawn edges: up to/ Lawn: up to		20 - 10 min [©] 1,000 m / 200 m²	40 - 20 min [©] 2,500 m / 500 m²	50 – 30 min [©] 3,000 m / 600 m²
RMA 235	NEW	Lawn: up to	A SECOND	150 m²	300 m²	400 m²
RMA 239	NEW	Lawn: up to	NA SEA	120 m²	250 m²	330 m²
RMA 239 C	NEW	Lawn: up to	NO.	120 m²	250 m²	330 m²
RMA 243 [©]	NEW [®]	Lawn: up to	NAME OF A	115 m²	230 m²	300 m²
RMA 248 [©]	NEW [®]	Lawn: up to	N. Santa	110 m²	220 m²	285 m²
RMA 248 T [©]	NEW [®]	Lawn: up to	NO BEACH	130 m²	260 m²	340 m²
RMA 253 [©]	NEW [®]	Lawn: up to	NAME OF THE PARTY	105 m²	210 m²	275 m²
RMA 253 T [©]	NEW [®]	Lawn: up to	A SA SALA	125 m²	250 m²	325 m²
RMA 443 [©]	NEW [®]	Lawn: up to	NO SEA	115 m²	230 m²	300 m²
RMA 443 V [©]	NEW [®]	Lawn: up to	NO BEACH	135 m²	270 m²	350 m²
RMA 448 V [©]	NEW [®]	Lawn: up to	ATTENDAMENT	130 m²	260 m²	340 m²
RMA 460		Lawn: up to	AND BEAR	120 m²	200 m²/168 m²	265 m²/218 m²
RLA 240		Lawn: up to		96 m² [©]	190 m² [⊙]	250 m² [©]



② Level 1-Level 2 ⑤ In Boost mode



Full performance capacity only achieved with AK 30 S
 When working in an area, only move the tool in one direction (no crossing-over)
 Available from spring 2024

COMPLETE A RANGE OF GARDEN JOBS WITH EASE





Battery garden pruner with a wide range of uses. For pruning trees and shrubs, cutting up garden waste, and building with wood. With a 1/4"-PM3 saw chain for high cutting power and performance. Non-slip control handle for outstanding ergonomics. Tool-free chain replacement and flexible protective hood for safe work, with charge-level indicator. The GTA 26 is available in a set or as a standalone tool. For more information on features and technical details, see page 465.

Included in the set:

1 × AS 2 lithium-ion battery, 28 Wh, 10.8 V

1 × AL 1 standard charger

1 × Light guide bar, 10 cm

1 × 1/4"-PM3 saw chain, 10 cm

1 × Multioil Bio, 50 ml

1 × black / orange carry bag with eyelets for wall mounting

GTA 26 excluding battery, charger and carry bag, including Multioil Bio, 50 ml

Order number GA01 011 6900

GTA 26 set with AS 2 and AL 1

Bar length Order number GA01 011 6910



NEW

EXTENSION

Extends reach by 150 cm, ergonomic handle arrangement and stable guidance of the GTA 26. With integrated branch hook that can be fitted to the GTA 26 without the use of tools, made from aluminium. Weight: 1.3 kg.

① Weight excluding battery, including shrub cutter

② Weight excluding battery, including cutting attachment

For GTA 26

Order number GA01 820 5000




Enables you to carry the GTA 26 on your belt for quick access to the tool when working. The adjustable leg strap secures the holster on your thigh for more comfortable wear. The additional flap holds the GTA 26 securely in the holster

For GTA 26

Order number GA01 490 1700









Compact battery shrub shears with shrub cutter for trimming and maintaining smaller evergreen hedges and small-leaved ornamental trees. Shrub cutter with optimised STIHL cutter geometry for an optimum cutting experience. With grass trimmer, also suitable for cutting lawn edges. Non-slip control handle for perfect ergonomics, rapid, tool-free blade change, and battery charge-level indicator so you can keep an eye on the remaining battery capacity at all times. The AS 2 battery works exclusively with the products in the AS-System and is not compatible with the HSA 25. The HSA 26 is available in a set or as a standalone tool. For more information on features and technical details, see page 158.

Included in the set:

- 1 × AS 2 lithium-ion battery, 28 Wh. 10.8 V
- 1 × AL 1 standard charger
- 1 × shrub cutter, cutting length of 20 cm, including blade scabbard
- 1 × grass trimmer, cutting width of 12 cm, including blade scabbard
- 1 × black / orange carry bag with eyelets for wall mounting

HSA 26 excluding battery, charger and carry bag, including shrub cutter and grass trimmer Bar length Order number HA03 011 3500

HSA set with AS 2 and AL 1

Bar length Order number HA03 011 3506



TELESCOPIC SHAFT

Facilitates ergonomic working in an upright position with the HSA 26. Easy and rapid connection with the HSA 26 well as easy changeover of the AS 2 battery in the handle. Telescopic adjustment on an infinitely variable basis, from 95-110 cm, working angle that can be adjusted through 125°, smooth-running rollers, softgrip handle. The telescopic shaft only fits the HSA 26 and is not compatible with the GTA 26 or the HSA 25.

For HSA 26 Order number HA03 710 7100



HSA 30

10.8 V • 2.0 kg^①

Ultralight, ergonomic battery hedge trimmer with good cutting performance, for trimming shrubs and hedges in your home's outdoor spaces. 45 cm bar length. Laser-cut, diamond-ground blade with 22 mm tooth spacing, integrated cut protection, screw-on tip protector, replaceable AS 2 lithium-ion battery with charge-level indicator. For more information on features and technical details, see page 158.

HSA 30 excluding battery and charger, including shrub cutter Bar length 45 cm

Order number HA08 011 3500

HSA 30 set with AS 2 and AL 1 Bar length HA08 011 3506 Order number



HSA 40

10.8 V • 2.1 kg^①

A very light, ergonomic battery hedge trimmer with good cutting performance, for trimming shrubs and hedges in your home's outdoor spaces. 50 cm bar length. Laser-cut, diamond-ground blade with 24 mm tooth spacing, integrated cut protection, screw-on tip protector, replaceable AS 2 lithium-ion battery with charge-level indicator. For more information on features and technical details, see page 158.

HSA 40 excluding battery and charger, including shrub cutter

Bar length Order number HA08 011 3520

HSA 40 set with 2 × AS 2 and AL 1 Bar length 50 cm HA08 011 3526 Order number









The first battery trimmer in the AS-System to make straightforward work of trimming and clearing in outdoor domestic areas. Compact design, replaceable AS 2 lithium-ion battery (28 Wh) with charge-level indicator, telescopic shaft and toolfree loop handle adjustment. Folding spacer bracket, adjustable working angle for mower unit, additional mower head pivotable up to 90° for vertical edging. Switch easily between the PolyCut 3-2 and the optional line mowing head; up to 6 spare blades can be carried directly on the machine. For more information on features and technical details, see page 276.

FSA 30 excluding battery and charger Order number FA10 011 5700

FSA 30 set with AS 2 and AL 1 Order number FA10 011 5710

NEW FSA 30

FSA 30 set with 2 × AS 2 and AL 1 Order number FA10 011 5720



POLYCUT 3-2 MOWING HEAD

The PolyCut 3-2 mowing head is the ideal choice for efficient mowing of mid-height grass and precise lawn edge maintenance. The cutting tool is equipped with two robust, moving plastic blades that can be easily switched without the use of additional tools.

① Further comparison values for petrol-driven brushcutters are available on page 276

- ② Weight excluding battery and cutting tool
- 3 Weight excluding battery and nozzles
- 482 Tor explanation of symbols, see page 482



Practical battery hand vacuum for vacuuming and cleaning smaller dry areas in the garage, workshop or car. With removable collection container for easy emptying and cleaning. Crevice nozzle and universal nozzle with removable bristle attachment for a range of applications. The locking solution enables continuous operation without needing to keep the control lever pressed down. Excellent filtering effect due to a two-level filter system. The charge level of the AS 2 battery can be viewed on an LED display at the press of a button. The SEA 20 is available in a set or as a standalone tool. For more information on features and technical details, see page 382.

Included in the set:

- $1 \times AS 2$ lithium-ion battery, 28 Wh, 10.8 V
- 1 × AL 1 standard charger
- 1 × crevice nozzle
- 1 × universal nozzle with removable bristle attachment
- 1 × extension hose, 49 cm
- 1 × vacuum hose
- 1 × carry bag

SEA 20 excluding battery and charger, including nozzles and carry bag

Order number **\$A03 011 7300**

SEA set with AS 2 and AL 1 Order number **SA03 011 7310**





SET OF MINI NOZZLES

Accessory set for the SEA 20 battery hand vacuum consisting of three extension hoses and nozzles that can be combined with one another. For cleaning particularly tight or difficult-to-access spots such as gaps between radiator bars.

Included in the set:

- 1 × adapter
- 2 × extension hose
- 3 × nozzle
- 1 × storage bag

For SEA 20

Order number SA03 007 1000

- ⑤ Power capacity according to the specifications of the cell manufacturer. The power capacity available during operation is lower, to increase service life
- The values provided are estimates and may vary depending on the actual cutting work done



AS 2 BATTERY

Lightweight, compact and powerful 10.8 V battery. Compatible with all 10.8 V power tools from the STIHL AS-System (not HSA 25). 28 Wh battery power[®], weight: 0.2 kg. IPX4 certified.

Order number **EA02 400 6500**



AL 1 STANDARD CHARGER

230 V. Compatible with the STIHL AS 2 battery. With charge-level indicator (flashing LED pattern). Cable tie with Velcro tape. Wall-mounting possible.

Order number **EA03 430 2500**

AS 2

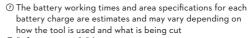
28 Wh





60 min / 80 min

BATTERY RANGE [©] (EXAMPLE	USE)		WORKING HOURS PER BATTERY CHARGE® (up to)
GTA 26	When sawing branches (Ø 4 cm) up to	80 cuts	25 min
HSA 26	Trim up to	30 boxwood balls	110 min
NEW HSA 30	Up to of hedge	50 m²	50 min
NEW HSA 40	Up to of hedge	80 m² [©]	80 min [©]
NEW FSA 30	Lawn edges: up to/ Lawn: up to	200 m / 45 m²	19 min
SEA 20	-		14 min



® Refers to two AS 2 batteries

AI-LINE



GET SMALL GARDEN JOBS DONE AT A MOMENT'S NOTICE



HSA 45



A very light battery hedge trimmer with good cutting performance, for trimming shrubs and hedges in your home's outdoor spaces. Single-sided cutting blade with 24 mm tooth spacing, integrated cut protection, screw-on tip protector, integrated lithium-ion battery (36 Wh) with charge-level indicator. Battery charging time 145 min/210 min (80 % / 100 %). For more information on features and technical details, see page 158.

Bar length 50 cm Order number 4511 011 3520



BGA 45



Easy-to-manoeuvre battery blower for cleaning small outdoor areas at home. Round nozzle, integrated lithium-ion battery (45 Wh) with charge-level indicator. Battery charging time $210 \, \text{min} / 300 \, \text{min} (80 \, \% / 100 \, \%)$. For more information on features and technical details, see page 346.

Order number 4513 011 5900






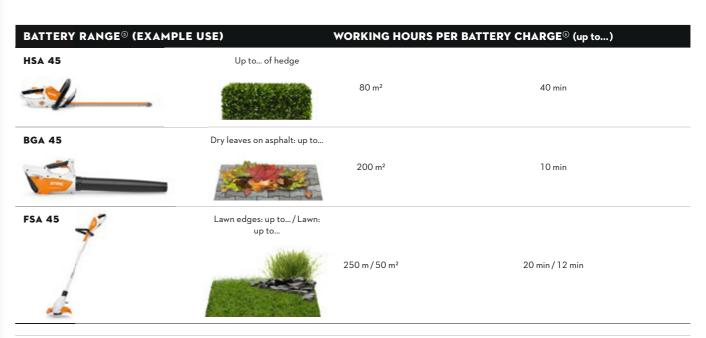
FSA 45

18 V • 0.24 kW ^(a) • 2.3 kg ⁽¹⁾

Compact battery brushcutter to make straightforward work of trimming and clearing in outdoor domestic areas. Integrated lithium-ion battery (36 Wh) with charge-level indicator, shaft and loop handle that can be adjusted without using tools, adjustable mowing unit working angle, including to facilitate vertical edge trimming, easy to change between the PolyCut blade and mowing line without changing the mowing head, spacer bracket. Battery charging time 145 min / 210 min (80%/100%). For more information on features and technical details, see page 276.

Order number 4512 011 5700





- Weight including battery
- ② Power given in Newton (N) for comparison of blower outputs
- 3 For explanation of symbols, see page 482
- ② Further comparison values for petrol-driven brushcutters are available on page 276 ⑤ The values provided are estimates and may vary depending on the actual cutting work done
- (a) The battery working times and area specifications for each battery charge are estimates and may vary depending on how the tool is used and what is being cut





SAWING AND CUTTING









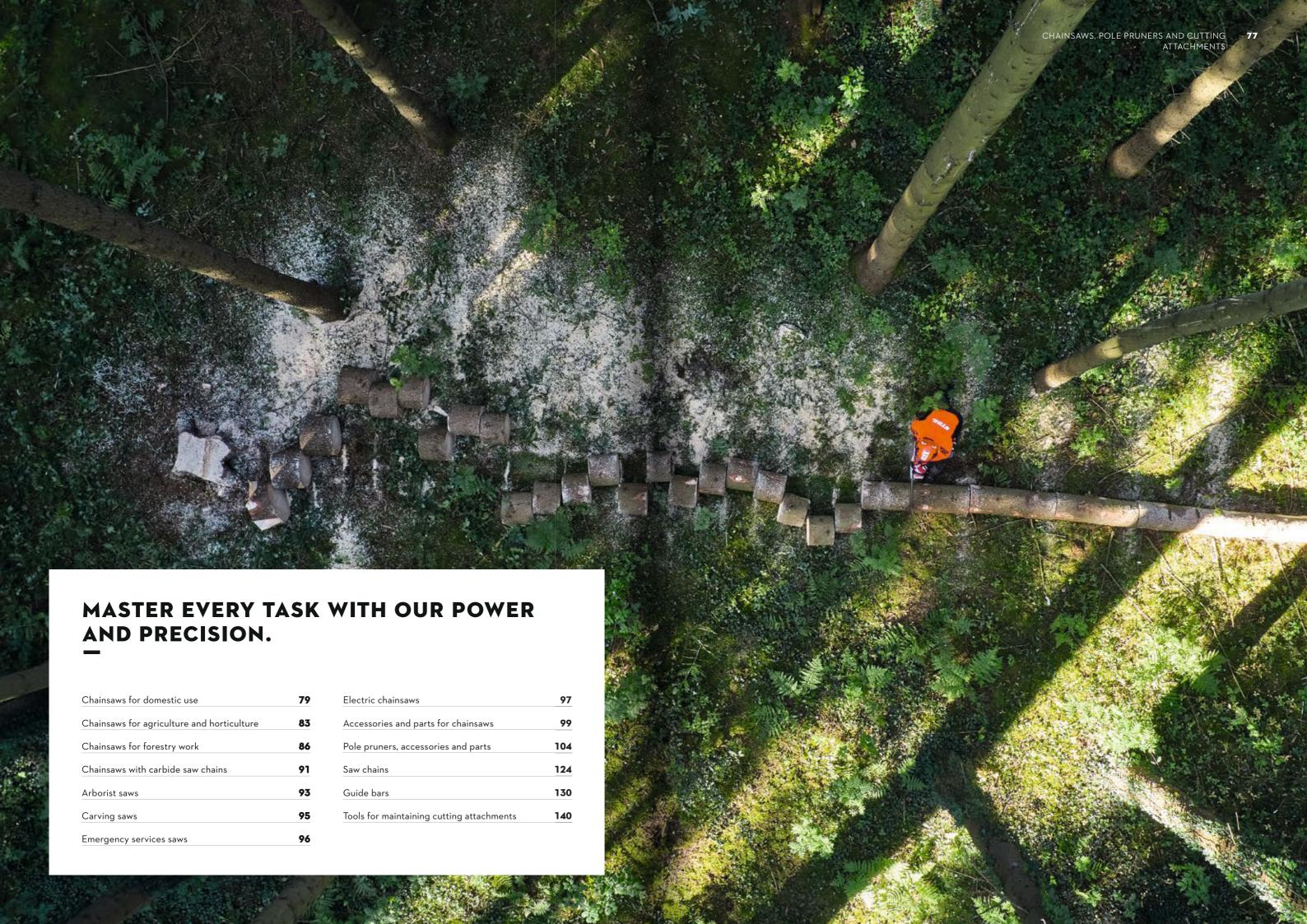












CHAINSAWS IN DETAIL



TECHNOLOGY

- **01** AIR FILTER SYSTEM WITH AIR ROUTING Offers a significantly longer filter service life in comparison with traditional air filter systems.
- **02** HD2 FILTER Keeps even the finest dust away from the engine, ensuring a particularly long service life. Easy to wash clean.
- **03** STIHL M-TRONIC

When cold starting, you only need to use a single start position on the combi-lever. Makes full throttle possible immediately after starting. Calculates the amount of fuel required and supplies it in line with requirements

- **04** CONTROLLED-DELIVERY OIL PUMP Allows the user to select just the right amount of oil for the task at hand.
- **05** STIHL INJECTION

Injection stands for the ideal power-to-weight ratio, compact design, and optimum engine performance. Operation is easier than ever. The combilever is no longer needed - just press the stop button to switch off the device.

For further explanations and information, see from page 482 and online at stihl.com

Please note that not all products are equipped with the features presented here. Only the most important features are described on this page.

CONVENIENCE

06 DECOMPRESSION VALVE Reduces the starting power needed, making it easier to start the chainsaw.

07 STIHL ELASTOSTART The special shock absorber grip means a smooth start-up process without sudden load peaks.

08 TOOL-FREE FUEL CAP Enables the user to open and close the tank cap quickly, easily and without tools.

09 STIHL ERGOSTART Ensures comfortable and effortless starting, without needing to jerk the cord - the spring between the start-up pulley and the crankshaft does the work during

10 STIHL QUICK CHAIN TENSIONING With STIHL Quick Chain Tensioning, it's easy to adjust the saw chain, with no need for tools and without coming into contact with the sharp saw chain itself. Just release the sprocket cover and turn the adjusting wheel to set the optimum tension.

CHAINSAWS FOR DOMESTIC USE

- For domestic garden work and skilled manual jobs
- Excellent for cutting firewood
- For grounds maintenance
- For felling small trees
- · For building with wood.



NEW

MSA 60 C-B

36 V • 0.9 kW 1 • 2.5 2 / 2.9 kg 3

Easy- and convenient-to-use battery chainsaw for occasional grounds maintenance and straightforward but skilled manual jobs. 1/4"-PM3 saw chain for excellent cutting performance and a clean cut, ergonomic control lever with potentiometer function for infinitely variable speed control, STIHL chain tensioning for tool-free tensioning of the saw chain, transparent oil tank for easy visual checking of the fill level.

MSA 60 C-B excluding battery and charger @

Bar length 30 cm MA04 011 5800 Order number

MSA 60 C-B set with AK 20 and AL 101⁽⁴⁾ Bar length MA04 011 5806 Order number



NEW

MSA 70 C-B

36 V • 1.1 kW^① • 2.5^② / 2.9 kg^③

Lightweight and comfortable battery chainsaw with 25 % more cutting performance than the MSA 60 C-B. Ideal for occasional grounds maintenance, cutting logs on the ground

and straightforward but skilled manual jobs. 1/4"-PM3 saw chain for excellent cutting performance and a clean cut, ergonomic control lever with potentiometer function for infinitely variable speed control, STIHL chain tensioning for tool-free tensioning of the saw chain, transparent oil tank for easy visual

MSA 70 C-B excluding battery and charger 4

Bar length 30 cm Order number MAO4 011 5816

checking of the fill level.

MSA 70 C-B set with AK 30 and AL 101⁽⁴⁾ Bar length

MAO4 011 5822 Order number

- C = Comfort version
- ① Further comparison values for petrol-driven chainsaws are available on page 114
- ② Weight excluding battery, guide bar and saw chain
- 3 Weight excluding battery, including guide bar and saw chain
- § For explanation of symbols, see page 482

B = STIHL Quick Chain Tensioning

With guide bar and saw chain



For tasks from cutting firewood to grounds maintenance or felling smaller trees, you're sure to find the perfect chainsaw for your needs among our MS 162, MS 172, MS 182 and MS 212 basic models. Equipped with a STIHL 2-MIX engine, STIHL anti-vibration system and single-lever control, each of these models offers the ideal combination of power, reliability and effortless operation. The MS 162 and MS 172 deliver proven STIHL quality at an attractive price-performance ratio, while the MS 182 and MS 212 offer long maintenance intervals along with additional comfort.



MS 162

30.1 cm³ · **1.2** kW / 1.6 hp · **4.5** kg^①

Entry-level model for cutting firewood and smaller maintenance tasks. With a powerful STIHL 2-MIX engine, side-mounted chain tensioning, STIHL anti-vibration system and combi-lever with stop function to make it easier to restart the warm chainsaw after a brief pause. Single-lever control enables all functions such as start, run and stop, to be operated with just one hand

Bar length	30 cm
Order number	1148 200 0000

MS 162 C-BE 1148 200 0001



NEW MS 172

31.8 cm³ · 1.4 kW / 1.9 hp · 4.5 kg^①

Compact chainsaw for grounds maintenance. With powerful STIHL 2-MIX engine and 3/8"-PM3 saw chain for excellent cutting performance and precise cuts. STIHL anti-vibration for low-fatigue working, side-mounted chain tensioning for safe re-tensioning of the saw chain, combi-lever with stop function to make it easier to restart the warm chainsaw after a brief pause in work. Convenient single-lever control to enable all functions, such as start, run and stop, to be operated with just one hand.

Bar length	35 cm
Order number	1148 200 0241

MS 172 C-BE 1148 200 0242



NEW MS 182

35.8 cm³ • 1.6 kW / 2.2 hp • 4.6 kg^①

Compact, versatile chainsaw for private grounds maintenance and gardening and landscaping work or skilled manual jobs. With powerful STIHL 2-MIX engine for very good cutting performance, STIHL anti-vibration system for low-fatigue working, side-mounted chain tensioning for easy and safe re-tensioning of the saw chain, tool-free fuel cap as well as sturdy metal bumper spikes for a precise cut. Convenient single-lever control for easy control of all functions with just one hand.

35 cm Order number 1148 200 0059

MS 182 C-BE



NEW MS 212

38.6 cm³ · 1.8 kW / 2.4 hp · **4.6 kg**^①

Powerful and versatile chainsaw for private grounds maintenance, gardening and landscaping, as well as building with wood or felling smaller trees. The STIHL 2-MIX engine ensures good cutting performance with low fuel consumption. With STIHL anti-vibration system, side-mounted chain tensioning, tool-free fuel cap, combi-lever with stop function and single-lever control for easy, convenient handling of the chainsaw. Sturdy metal bumper spikes to ensure the saw grips the wood securely for a precise cut.

Bar length 35 cm 1148 200 0139

1148 200 0179 MS 212 C-BE



APPROPRIATE FUELS AND LUBRICANTS

SEE FROM PAGE 404



B = STIHL Quick Chain Tensioning

C = Comfort version E = STIHL ErgoStart ① Weight excluding fuel, guide bar and saw chain

















MS 230

40.2 cm³ · 2.0 kW / 2.7 hp · 4.6 kg^①

Tough, powerful chainsaw with excellent power-to-weight ratio, STIHL anti-vibration system, tool-free fuel caps. Ideal for cutting firewood and building with wood. Great for felling small trees.

Bar length Order number	30 cm 1123 200 0564	ı	
Bar length Order number	35 cm 1123 200 0565		
Additional versions	:		
MS 230 C-BE	30 cm	1123 200 0566	
	35 cm	1123 200 0567	



MS 231

42.6 cm³ · 2.0 kW / 2.7 hp · 4.8 kg^①

Great for cutting firewood. Side-mounted chain tensioning for safe and easy chain tensioning, air filter system with routing for long cleaning intervals, tool-free fuel caps for safe and easy refuelling.

Bar length Order number	30 cm 1143 200 0216		
Bar length Order number	35 cm 1143 200 0217		
Additional versions: MS 231 C-BE	30 cm	1143 200 0218	
	35 cm	1143 200 0219	



MS 250

45.4 cm³ · 2.3 kW / 3.1 hp · 4.6 kg^①

Tough, powerful chainsaw with excellent power-to-weight ratio, STIHL anti-vibration system, tool-free fuel caps. Ideal for cutting firewood and building with wood. Great for felling small trees.

Bar length	30 cm		
Order number	1123 200 0568		
Bar length Order number	35 cm 1123 200 0569		
Additional versions:			
MS 250 C-BE	30 cm	1123 200 0331	
	35 am	1123 200 0527	



MS 251


45.6 cm³ · 2.2 kW / 3.0 hp · 4.8 kg^①

Suitable for harvesting firewood in the forest. Side-mounted chain tensioning, robust, durable cutting attachment with .325"-RM3 Pro saw chain and Light O4 guide bar.

Bar length Order number	35 cm 1143 200 0672		
Bar length Order number	40 cm 1143 200 0673		
Additional versions: MS 251 C-BE	35 cm 40 cm	1143 200 0670 1143 200 0671	

CHAINSAWS FOR AGRICULTURE AND HORTICULTURE

- For use in agriculture, landscape maintenance and skilled manual jobs
- For cutting firewood and timber





MSA 160 C-B

36 V \cdot 1.5 kW $^{\odot}$ \cdot 3.1 $^{\odot}$ / 3.5 kg $^{\odot}$

Sturdy battery chainsaw suitable for a range of timber work in low-noise areas. Easy and comfortable to use. 1/4"-PM3 saw chain for excellent cutting performance and precise cutting, ergonomic control handle with potentiometer function for infinitely variable speed control, STIHL Quick Chain Tensioning, transparent oil tank with tool-free cap.

MSA 160 C-B excluding battery and charger $^{ ext{@}}$

Bar length 30 cm

Order number MA03 200 0004



MSA 200 C-B 36 V · 1.8 kW³ · 3.1⁰/3.5 kg³



Powerful battery chainsaw with 20% more cutting performance compared with the MSA 160 C-B. Ideal for a range of timber work in low-noise areas. 1/4"-PM3 saw chain for rapid

timber work in low-noise areas. 1/4"-PM3 saw chain for rapid progress as you work and clean cutting, ergonomic control lever with potentiometer function for infinitely variable speed control, STIHL Quick Chain Tensioning and transparent oil tank with tool-free cap. Sturdy metal bumper spikes for precise guidance of the chainsaw on the wood.

MSA 200 C-B excluding battery and charger @

Bar length 35 cm

Order number MA03 200 0010

B = STIHL Quick Chain Tensioning

C = Comfort version

E = STIHL ErgoStart

① Weight excluding fuel, guide bar and saw chain

Further comparison values for petrol-driven chainsaws are available on page 114
 Weight excluding battery, including guide bar and saw chain

With guide bar and saw chain
 For explanation of symbols see p.

⑤ For explanation of symbols, see page 482





MSA 220 C-B

36 V • 2.1 kW^① • 3.1^② / 3.6 kg^③



Robust, powerful battery chainsaw for versatile applications such as felling, pruning, cutting to length, building with wood and maintaining young tree stocks. With the STIHL 3/8"-PS3 Pro saw chain for optimised energy efficiency and up to 20 % more cutting performance than the STIHL 3/8"-PS saw chain. Easy, convenient operation, ergonomic control lever with potentiometer function for infinitely variable speed control, STIHL Quick Chain Tensioning and transparent oil tank with tool-free cap. Sturdy metal bumper spikes for reliable and precise guidance of the chainsaw on wood.

MSA 220 C-B excluding battery and charger ⁽⁴⁾

Bar length 40 cm

Order number MA03 200 0021



MS 194 C-E

31.8 cm3 · 1.4 kW / 1.9 hp · 3.6 kg ⁽³⁾

Lightweight STIHL chainsaw for tree maintenance and lopping work, as well as cutting firewood to length. STIHL ErgoStart and the fuel pump for easy and effortless starting. With a 3/8"-PM3 saw chain. High cutting performance due to the STIHL 2-MIX engine.

Bar length	30 cm
Order number	1137 200 0332

Bar length 35 cm

1137 200 0408 Order number



MS 151 C-E

23.6 cm³ · 1.1 kW / 1.5 hp · 2.8 kg^⑤

Very lightweight STIHL chainsaw for cutting firewood to length, as well as for tree maintenance and lopping work. Ergonomic working without strain or tiredness. Effortless starting thanks to a manual fuel pump and STIHL ErgoStart. Easy-guidance 1/4" PM3 chain for a very precise cut. STIHL 2-MIX engine for high cutting performance.

Bar length Order number	25 cm 1146 200 0054	
Bar length	30 cm	



MS 271

50.2 cm³ • **2.6** kW / 3.5 hp • **5.6** kg ^⑤



For harvesting firewood. Air filter system with routing for a long filter service life, tool-free fuel caps for safe and easy refuelling, fast servicing access thanks to one-piece engine cover. With a Light 04 guide bar in an innovative design as well as the .325" RM3 Pro saw chain for improved cutting performance.

Additional versions:	1141 200 0040		
Bar length Order number	40 cm 1141 200 0645		
Order number	1141 200 0644		
bar iength	33 CIII		

1141 200 0654



MS 291

55.5 cm³ • **2.8** kW / 3.8 hp • **5.6** kg ^⑤



Great for harvesting firewood. Air filter system with pre-filter routing for a long filter service life, tool-free fuel caps for safe and easy refuelling and 3/8"-RM3 saw chain for good cutting performance.

Bar length Order number	35 cm 1141 200 0672	
Bar length Order number	40 cm 1141 200 0669	
Additional versions: MS 291 C-BE	35 cm	1141 200 0671



MS 311

59.0 cm³ • **3.1** kW / 4.2 hp • **6.2** kg ^⑤



For felling in medium-sized stands. Air filter system with routing for very long filter service life and decompression valve for effortless starting.

Bar length Order number	40 cm 1140 200 0725	
Bar length Order number	45 cm 1140 200 0729	



MS 310 **59.0** $cm^3 \cdot 3.2 \, kW / 4.4 \, hp \cdot 5.9 \, kg^{\odot}$

Great for harvesting wood in medium-density stands. STIHL anti-vibration system, side-mounted chain tensioning, decompression valve, tool-free fuel caps.

Bar length Order number	37 cm 1127 200 0346	
Bar length Order number	40 cm 1128 200 0347	



MS 391

64.1 cm $^3 \cdot 3.3$ kW / 4.5 hp $\cdot 6.2$ kg $^{\circ}$



Great for cutting firewood and for building with wood. Air filter system with routing for very long filter service life and decompression valve for effortless starting.

D I II	45
Order number	1140 200 0727
Dai leligtii	40 (111

1140 200 0189

Order number

B = STIHL Quick Chain Tensioning

E = STIHL ErgoStart

C = Comfort version

① Further comparison values for petrol-driven chainsaws are available on page 114 2) Weight excluding battery, guide bar and saw chain 3 Weight excluding battery, including guide bar and saw chain

With guide bar and saw chain

⑤ For explanation of symbols, see page 482

⁽²⁾ For explanation of quality marks, see page 491

CHAINSAWS FOR FORESTRY WORK

- Powerful, sustained and responsive
- Designed to overcome any professional challenge
- For all forestry work: felling, delimbing and cutting to length
- High performance, low weight and superb to work with
- Many models are fitted with STIHL M-Tronic as standard

The integrated fleece filter of the MSA 300 guarantees

fine dust and dirt away from the power electronics and electric engine. Once removed, the fleece air filter is very

easy to clean with our MS Plus Care & Clean Kit. When washing your PPE, just spray the included VarioClean Eco

directly onto the filter first, leave it to work briefly, and then

put it in the enclosed washbag and add it to the washing

STIHL VarioClean and then, after a brief period to let it

Our STIHL VarioClean Eco special cleaner

machine with your PPE. Alternatively you can spray it with

consistent performance - including in extreme conditions. Its extraordinarily fine-pored filter material keeps even very

PROFESSIONAL TIP

work, rinse it out with warm water.

can be found on page 414.





MSA 300 C-O 36 V · 3.0 kW^① · 4.5^② / 5.4 kg^③



The first STIHL battery chainsaw for professional applications. High performance capacity with three selectable operating modes for outstanding work in a range of applications. With STIHL .325"-RS Pro saw chain and Light O4 guide bar for very strong cutting performance. Easy, convenient handling thanks to intuitive operation and notification cockpit with LED display and control handle with potentiometer function for infinitely variable speed control. STIHL anti-vibration system, integrated cooling air filter and standard oil sensor with LED display

MSA 300 C-O excluding battery and charger @

Additional versions

M = STIHL M-Tronic

MSA 300 excluding Battery and charger (4)

to show that the oil is running low.

Bar length 35 cm Order number MA02 200 0021 Bar length MA02 200 0024 Order number

> MA02 200 0001 MA02 200 0004 40 cm

Note: Only when teamed with the STIHL AP 500 S battery can the MSA 300 be operated to the full extent of its functionality. If other STIHL batteries are used, we can neither guarantee that all functions will be available nor that the maximum possible sawing performance will be achieved.



C = Comfort version O = Oil sensor 2) Weight excluding battery, guide bar and saw chain

3 Weight excluding battery, including guide bar and saw chain

With guide bar and saw chain

3 Weight excluding fuel, guide bar and saw chain With lightweight guide bar

MS 201 C-M

35.2 cm³ • 1.8 kW / 2.4 hp • 4.0 kg ⁽⁵⁾



The lightest professional chainsaw from STIHL, ideal for delimbing. Optimum engine performance and simple starting, with just one start position. Captive nut on the sprocket cover, 3/8"-PS saw chain for strong cutting performance.

Bar length	30 cm [©]
Order number	1145 200 0265
Bar length	35 cm [©]



MS 260

50.2 cm³ · **2.6** kW / 3.5 hp · **4.8** kg^⑤



Perfect for lopping work, harvesting thin wood, and felling in medium-density stands. STIHL anti-vibration system, side-mounted chain tensioning, decompression valve, STIHL ElastoStart, and tool-free fuel caps.

Bar length Order number	37 cm 1121 200 0254
Bar length	40 cm
Order number	1121 200 0255



APPROPRIATE FUELS AND LUBRICANTS

SEE FROM PAGE 404



PROFESSIONAL TIP

The HD2 filter in our chainsaws delivers consistent performance - even in the toughest conditions. Its extraordinarily fine-pored filter material keeps even very fine dust and dirt away from the engine. To clean it, remove the HD2 filter and spray it with STIHL VarioClean or VarioClean Eco, briefly leaving it to take effect before rinsing out with warm water and letting it dry. Then it is ready to use again.



MS 261 C-M

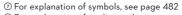
50.2 cm³ • **3.0** kW / 4.1 hp • **4.9** kg ^⑤



ANDREAS STITL MATERIAL STITLE AND MATERIAL STI

Great for working in low-density and medium-density stands. Single start position and stop button function mean easy starting. Long-life air filter system with HD2 filter necessitating only occasional cleaning, and captive nuts on the sprocket cover. With Light 04 guide bar and .325"-RS Pro saw chain for excellent cutting performance.

Bar length	35 cm		
Order number	1141 200 064	6	
Bar length	40 cm		
Order number	1141 200 064	47	
Additional versions	S:		
MS 261 C-BM	35 cm	1141 200 0648	
	40 cm	1141 200 0649	
MS 261 C-M VW	35 cm	1141 200 0650	
	40 cm	1141 200 0651	



® For explanation of quality marks, see page 491















MS 361

59.0 cm³ · **3.4** kW / 4.6 hp · **5.6** kg^①

Designed for dynamic acceleration and high torque, with a very good power-to-weight ratio. STIHL anti-vibration system, side-mounted chain tensioning, decompression valve, STIHL ElastoStart, compensator and tool-free fuel caps.

Bar length 1135 200 0491 Order number

Bar length

Order number 1135 200 0475



MS 362 C-M

59.0 cm³ · 3.5 kW / 4.8 hp · 5.6 kg^①





Great for working in medium-density stands. Long-life air filter system with HD2 filter for highly effective filtering, STIHL M-Tronic for optimum engine performance at all times, easy starting thanks to a single start position and stop-button function, captive nuts on the sprocket cover for quick and easy chain replacement.

Bar length Order number	40 cm 1140 200 0717		
Bar length Order number	45 cm 1140 200 0488		
Additional versions: MS 362 C-M VW	40 cm	1140 200 0720	
	45 cm	1140 200 0505	



C IN THE PRODUCT NAME STANDS FOR COMFORT FEATURE

Many STIHL tools are fitted with special comfort features as standard, and these can be identified by the C in the product name, e.g. MS 261 C-BM. The B indicates STIHL Quick Chain Tensioning; the M stands for STIHL M-Tronic.



MS 382

72.2 cm³ · **3.9** kW / 5.3 hp · **6.2** kg^①



Great for working in low-density and medium-density stands. Side-mounted chain tensioning for safe and easy chain tensioning, tool-free fuel caps for easy and safe filling with fuels and lubricants.

Bar length 1119 200 0257 Order number



MS 400 C-M

66.8 cm³ · 4.0 kW / 5.4 hp · 5.8 kg^①



The world's first chainsaw to include a magnesium piston, for a fantastic power-to-weight ratio and a high maximum speed. With excellent cutting performance for professional use in forests. Ideal for felling, delimbing, and preparation of wood in medium-density stands. Long-life air filter system with HD2 filter for excellent filtering effect. Easy and reliable starting thanks to a single start position and stop-button function, STIHL M-Tronic for consistently high engine performance. Captive nuts on the sprocket cover; tool-free fuel caps for easy and safe filling with fuels and lubricants.

ar length	45 cm
rder number	1140 200 0520
ar length	40 cm

1140 200 0521



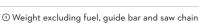
PAGE **415**

MS CARE & CLEAN KIT

Cleaning and maintenance kit for STIHL chainsaws.



Available as a sample pack and a special value pack.



3 For explanation of quality marks, see page 491

4 Compared with the 3/8" RS chain



MS 462 C-M

72.2 cm³ · 4.4 kW / 6.0 hp · 6.0 kg^①



The lightest high-performance saw in the 70 cm³ cubic capacity class. Extraordinarily easy to manoeuvre, with outstanding acceleration. For felling and delimbing in medium-density and high-density stands. Fitted with STIHL M-Tronic as standard, controlled-delivery high-performance oil pump for a high flow rate, and air filter system with HD2 filter for extremely effective filtering. Captive nuts on the sprocket cover make it easy to change the chain; tool-free fuel caps for easy and safe filling with fuels and lubricants.

Bar length	40 cm	
Order number	1142 200 0011	
Bar length	45 cm	
Order number	1142 200 0012	
Bar length	50 cm ^②	
Order number	1142 200 0028	3
Additional versions:		
MS 462 C-M VW	40 cm	1142 200 0023
	45 cm	1142 200 0024



MS 500i

79.2 cm³ · 5.0 kW / 6.8 hp · 6.2 kg^①



The first chainsaw with STIHL electronically controlled fuel injection. The best power-to-weight ratio on the market. Ideal for heavy timber harvesting and preparation thanks to its lightweight construction and excellent acceleration. Optimised bumper spikes, HD2 filter with excellent filtering effect, captive nut on the sprocket cover and tool-free filter cap, controlled-delivery, high-performance oil pump for high flow rate, tool-free fuel cap for easy and safe filling of fuels and

Bar length Order number	50 cm ³		
Bar length Order number	63 cm ³		
Bar length Order number	71 cm ^② 1147 200 0002		
Additional versions: MS 500i W	50 cm ² 63 cm ² 71 cm ²	1147 200 0003 1147 200 0004 1147 200 0005	



INNOVATIVE TOOTH SHAPE. **FOR EFFECTIVE WORK**

Thanks to the innovative saw tooth shape, the Rapid Hexa saw chain offers cutting performance that is ideal for professional forestry and harvesting wood. Its consistently high-quality cutting helps it stand out from the crowd. The blade tooth and Hexa file shapes are a perfect match, enabling the chain to be sharpened quicker and keeping it sharp up to 15 % longer⁴. All this means that you can work more effectively.

For easy retrofitting of your STIHL chainsaw to the new professional cutting system, go to page 127 to find out about our Hexa upgrade kits.



MS 651

91.1 cm³ · 5.0 kW / 6.8 hp · 7.3 kg^①

High-performance saws for demanding applications in high-density stands. STIHL anti-vibration system, HD2 filter with excellent filtering effect, controlled-delivery highperformance oil pump for high flow rate, equipped as standard with roller chain catcher.

Bar length	45 cm
Order number	1144 200 0240
Bar length	50 cm
Order number	1140 200 0219
Bar length	63 cm
Order number	1144 200 0189



MS 881

121.6 cm³ · 6.4 kW / 8.7 hp · 9.9 kg^①



The most powerful series-produced chainsaw in the world! Its extremely high performance makes it ideal for professional felling and processing large trees. STIHL 2-MIX engine for high cutting performance and engine power, coupled with efficient fuel usage. The stop-button function means that the warm chainsaw is ready to start at any time, and the HD2 filter ensures a long filter service life. Captive nuts on the sprocket cover make it easy to change the chain; tool-free fuel caps for easy and safe filling with fuels and lubricants.

Bar length	63 cm
Order number	1124 200 0201
Bar length	75 cm
Order number	1124 200 0199
Bar length	90 cm
Order number	1124 200 0200
Bar length	105 cm
Order number	1124 200 0206



MS 661 C-M

91.1 cm³ • **5.4** kW / 7.3 hp • **7.4** kg^①

B = STIHL Quick Chain Tensioning

C = Comfort version

E = STIHL ErgoStart



The competition chainsaw used in the STIHL TIMBERSPORTS® series. Big timber saw for the toughest jobs in forestry. STIHL M-Tronic quarantees optimum engine performance at all times, with easy starting due to single start position and stop-button function. Controlled-delivery high-performance oil pump for high flow rate, HD2 filter with excellent filtering effect.

Order number	1144 200 0322	
Bar length	71 cm ^②	
Order number	1144 200 0319	
Additional versions:		
	50 cm ²	1144 200 0415
Additional versions:		1144 200 0415 1144 200 0346

M = STIHL M-Tronic

W = Electrically heated handles



flexible solution for stowing the necessary equipment,

① Weight excluding fuel, guide bar and saw chain

② With lightweight guide bar

3 For explanation of quality marks, see page 491

CHAINSAWS WITH A CARBIDE SAW CHAIN

- For occasional use and professional applications
- Carbide-tipped saw chains that stay sharp up to ten times longer
- Particularly well-suited to working with dirty wood





MS 231 C-BE WITH DURO 3 SAW CHAIN

42.6 cm³ · 2.0 kW / 2.7 hp · 5.1 kg^①

Great for building with wood. STIHL Quick Chain Tensioning for safe and easy chain tensioning without tools, STIHL ErgoStart and manual fuel pump to ensure effortless starting, fitted as standard with the Duro 3 carbide saw chain which is suitable for cutting dirty wood.

Bar length 35 cm Order number 1143 200 0220



DURO CARBIDE SAW CHAIN 3

The Duro name is used to designate our carbide saw chains. These were designed for cutting dirty wood, and they stay sharp up to ten times longer than conventional saw chains, even with occasional ground contact.





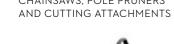














MS 261 C-M WITH DURO 3 SAW CHAIN

50.2 cm³ · 3.0 kW / 4.1 hp · 4.9 kg^①



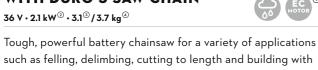
Great for construction industry work. Comes with STIHL M-Tronic as standard, meaning consistently high engine performance and easy starting due to a single start position. With .325"-RD3 Pro saw chain for increased cutting performance. Great for cutting very dirty wood.

Bar length 40 cm Order number 1141 200 0667



MSA 220 C-B WITH DURO 3 SAW CHAIN

36 V · 2.1 kW² · 3.1³ / 3.7 kg⁴



wood. Easy, convenient operation, ergonomic control lever with potentiometer function for infinitely variable speed control, STIHL Quick Chain Tensioning and transparent oil tank with tool-free cap. Sturdy metal bumper spikes for reliable and precise guidance of the chainsaw on wood. Equipped with the Duro 3 carbide saw chain as standard and therefore ideal for cutting dirty wood.

MSA 220 C-B with Duro 3 saw chain, excluding battery and charger ³

Bar length 35 cm

MA03 200 0027 Order number



MS 362 C-M WITH DURO 3 SAW CHAIN

59.0 cm³ · **3.5** kW / 4.8 hp · **5.6** kg^①



STIHL M-Tronic for optimum engine performance at all times and easy starting thanks to a single starting position. Long-life air filter system with HD2 filter for an excellent filtering effect, fitted as standard with a Duro 3 carbide saw chain which is especially good for cutting dirty wood.

Bar length 40 cm Order number 1140 200 0751



MSE 210 C-B WITH DURO 3 SAW CHAIN

230 V • 2.1 kW • 4.0 kg 6

Powerful electric saw with high cutting performance and excellent ergonomics for effortless use. STIHL Quick Chain Tensioning for fast and safe chain tensioning without tools, standard-fitted with the Duro 3 carbide saw chain for use by tradespeople.

35 cm Order number 1209 200 0159



PAGE 127

CARBIDE SAW CHAINS

Highly durable and wear-resistant saw chains thanks to



- B = STIHL Quick Chain Tensioning
- C = Comfort version M = STIHL M-Tronic
- O = Oil sensor T = Top handle
- ① Weight excluding fuel, guide bar and saw chain
- 2 Further comparison values for petrol-driven chainsaws are available on page 118
- 3 Weight excluding battery, guide bar and saw chain
- 4 Weight excluding battery, including guide bar and saw chain
- S With guide bar and saw chain
- Weight excluding cable, chain oil, guide bar and saw chain 3 Specially designed for working among tree branches; only for use by trained arborists

ARBORIST SAWS

- Lightweight special chainsaws for trained arborists
- For cutting branches and thinning of crowns
- With precise handling
- Optimum ergonomics
- Battery chainsaw for use in noise-sensitive areas





36 V • 1.25 kW³ • 2.1³ / 2.5 kg⁴



Lightweight, professional battery arborist saws[®] for use in noise-sensitive areas. With 1/4"-PM3 saw chain for a precise cut and high cutting performance, captive nut on the sprocket cover.

MSA 161 T excluding battery and charger ⁽⁵⁾

Bar length 25 cm 1252 200 0043 Order number

30 cm Bar length 1252 200 0044





MSA 220 TC-O

36 V • 2.1 kW³ • 2.7³ / 3.3 kg⁴



Powerful professional battery arborist saw[®] for debarking pieces of trunk, crown correction and removing dead wood. With the STIHL ³/8"-PS3 Pro saw chain for optimised energy efficiency and up to 20% more cutting performance than the STIHL 3/8"-PS saw chain. Electronic operating system with an unlock button for simple saw activation makes for particularly easy operation. Operator cockpit with 180° LED display for information on the operating status of the chainsaw as well as the engaged chain brake. Fitted as standard with an oil sensor and LED display for active notification when the oil level is low. Easy-clean air filter for long service life and optimum engine cooling, side-mounted chain tensioning, tool-free oil tank cap, and captive nut on the sprocket cover.

MSA 220 TC-O excluding battery and charger ⁵

30 cm[®] Bar length MA01 200 0046 Order number

 $35\,cm^{\odot}$ Bar length Order number MA01 200 0047

MSA 220 T excluding

MA01 200 0044 MA01 200 0045

ACCESSORIES: BUMPER SPIKES FOR MSA 220 T/TC-O

Large metal bumper spikes for coarse-barked wood.



MA01 664 0500

- ® With lightweight guide bar
- For explanation of symbols, see page 482
- ® For explanation of quality marks, see page 491



MS 151 TC-E

23.6 cm³ · 1.1 kW / 1.5 hp · 2.6 kg^①

STIHL's lightest arborist saw³. Ideal for a wide range of tree maintenance tasks such as removal of dead wood, crown maintenance, and removal of trunk and branch shoots. Manual fuel pump and STIHL ErgoStart guarantee easy starting. Fitted with a 1/4"-PM3 saw chain as standard, for a precise cut. STIHL 2-MIX engine for high cutting performance.

Bar length	25 cm
Order number	1146 200 0056
Bar length	30 cm

Order number 1146 200 0057



ACTIVE NOTIFICATION WHEN THE OIL LEVEL IS LOW

The MSA 220 TC-O and MSA 300 C-O battery chainsaws come with an integrated oil sensor. When the chain lubricant level is low, the appropriate LED in the saw's operating cockpit lights up red to alert the operator to the issue. When there is sufficient oil in the system, the LED stays off. Our recommended STIHL SynthPlus, STIHL BioPlus and STIHL ForestPlus chain lubricants can be found on page 410.



MS 194 T

31.8 cm³ · 1.4 kW / 1.9 hp · 3.3 kg^①

STIHL's versatile arborist saw[®]. For a range of tasks such as crown maintenance, dead wood removal, and removal of trunk and branch shoots. With a 1/4"-PM3 saw chain for a precise cut. High cutting performance due to the STIHL 2-MIX engine.

Bar length Order number	30 cm 1137 200 0314	
Bar length	35 cm	
Order number	1137 200 0312	



MS 201 TC-M

35.2 cm³ • 1.8 kW / 2.4 hp • 3.7 kg^①



STIHL's most powerful arborist saw. Fitted as standard with STIHL M-Tronic with calibration function for optimum engine performance from start-up. With the STIHL 3/8"-PS3 Pro saw chain for optimised energy efficiency and up to 20 % more cutting performance than the STIHL 3/8"-PS saw chain. Captive nut on the sprocket cover.

Bar length	35 cm ³
Order number	1145 200 0329
Bar length	30 cm ³

1145 200 0328

Order number



APPROPRIATE FUELS AND LUBRICANTS

Further comparison values for petrol-driven chainsaws

SEE FROM PAGE 404

are available on page 120

B = STIHL Quick Chain Tensioning ① Weight excluding fuel, guide bar and saw chain C = Comfort version


E = STIHL ErgoStart

T = Top handle

- 2) Specially designed for working among tree branches,
- only for use by trained arborists (5) Weight excluding battery, guide bar and saw chain 3 With lightweight guide bar
 - Weight excluding battery, including guide bar and saw chain

CARVING SAWS

- Special chainsaws for cutting wood, tree maintenance and use in orchards
- Ideal for precise cuts and fine contours
- Especially light, easily manoeuvrable and with low vibration
- Extremely low kickback
- Carving guide bar with optical guide tool





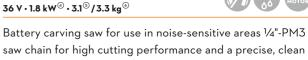


CHAINSAWS, POLE PRUNERS

AND CUTTING ATTACHMENTS

MSA 200 C-B

36 V · 1.8 kW[@] · 3.1^⑤ / 3.3 kg^⑥



saw chain for high cutting performance and a precise, clean cut. Ergonomic control lever with potentiometer function for infinitely variable speed control, STIHL Quick Chain Tensioning and transparent oil tank with tool-free cap.

MSA 200 C-B excluding battery and charger ⁽⁷⁾

Order number MA03 200 0011





MS 151 C-E

23.6 cm³ · **1.1** kW/1.5 hp · **2.8** kg[®]

STIHL's lightest carving saw. Easy and effortless starting thanks to a manual fuel pump and STIHL ErgoStart. Equipped with the STIHL Carving guide bar and $\frac{1}{4}$ "-PM3 saw chain for precise and safe work. STIHL 2-MIX engine for high cutting performance.

Bar length 1146 200 0059



MS 194 C-E

31.8 cm³ · 1.4 kW / 1.9 hp • **3.6 kg** [®]

Easy-to-manoeuvre carving saw. STIHL ErgoStart and the fuel pump enable easy and effortless starting. Equipped with the STIHL Carving guide bar and 1/4"-RMS saw chain for precise and safe work. High cutting performance due to the STIHL 2-MIX engine.

Bar length 30 cm 1137 200 0334

With guide bar and saw chain

® Weight excluding fuel, guide bar and saw chain

Tor explanation of symbols, see page 482

® For explanation of quality marks, see page 491

M = STIHL M-Tronic



- For emergency operations and fire-fighting
- Special saw chain with carbide alloy plating
- Tremendous performance in the medium rpm range





MS 462 C-M R

72.2 cm³ · 4.4 kW / 6.0 hp · 6.5 kg^①

For emergency operations and fire-fighting. Quick-release tensioner for easy securing of the cut-depth limiter, STIHL M-Tronic for optimum engine performance at all times, long-life air filter system with HD2 filter for extremely effective filtering. Large starter grip and decompression valve for safe and easy starting, special saw chain plated with impact-resistant carbide plates.

Bar length Order number 1142 200 0025



PROFESSIONAL TIP

Unlike ordinary chainsaws, special emergency services saws are usually used for plunge cutting, which means the front bar nose is inserted into the cutting material. The cut-depth limiter enables you to precisely define the desired cutting depth.



RDR RESCUE SAW CHAIN

Our special saw chain has blade teeth with all-over plating made from impact-resistant carbide plates, and is therefore ideal for even the toughest jobs in the fire services, emergency services and technical assistance services.

- B = STIHL Quick Chain Tensioning
- C = Comfort version
- M = STIHL M-Tronic
- R = Emergency services saw

ELECTRIC CHAINSAWS

- For private use, skilled manual jobs and agricultural applications
- For working in domestic spaces
- Powerful electric motors with high cutting performance
- Practical features
- Switches on at the push of a button





cutting performance. Good ergonomics for effortless work, side-mounted chain tensioning for securing and easily tensioning the chain, QuickStop Super chain brake, oil tank with transparent viewing window, and overload protection.

Bar length Order number	30 cm 1208 200 0304
Bar length	35 cm
Order number	1208 200 0332



MSE 170

230 V • 1.7 kW • 3.8 kg^②

Lightweight and convenient electric chainsaw for cutting firewood. Excellent ergonomics for effortless operation, soft handle for good grip and comfortable work, tool-free oil tank cap for easy and safe filling with chain oil, overload protection.

Bar length Order number	30 cm 1209 200 0154					
Bar length	35 cm					
Order number	1209 200 0155					
Additional versions:						
MSE 170 C-B	30 cm	1209 200 0162				
	35 cm	1209 200 0164				

- $\ensuremath{\ensuremath{\mbox{0}}}$ Weight excluding fuel, guide bar and saw chain
- Weight excluding cable, chain oil, guide bar and saw chain





CHAINSAWS, POLE PRUNERS



MSE 190

230 V • 1.9 kW • 3.8 kg^①

Excellent for cutting firewood. Excellent ergonomics for effortless operation, soft handle for good grip and comfortable work, tool-free oil tank cap for easy and safe filling with chain oil, overload protection.

Bar length Order numbe	30 cm r 1209 200 (30 cm 1209 200 0158								
Bar length Order numbe	35 cm r 1209 200 0	0157								
Additional versi MSE 190 C-B	ons: 30 cm 35 cm	1209 200 0165 1209 200 0153								



MSE 250

230 V • 2.5 kW • 4.6 kg^①

Powerful STIHL electric chainsaw for demanding tasks when building with wood. 3/8" RS3 saw chain and fully electronic engine function control for consistently high cutting performance even under load. Side-mounted chain tensioning, soft handle for comfortable work, tool-free oil tank cap for easy and safe filling with chain oil, LED overload indicator.

Bar length Order number	40 cm 1210 200 0032	
Bar length	45 cm 1210 200 0003	



MSE 210 C-B

230 V • 2.1 kW • 4.0 kg^①

Order number

Powerful electric saw with high cutting performance for cutting firewood and building with wood. Excellent ergonomics for effortless work. Quick Chain Tensioning for safe and easy chain tensioning without tools, soft handle for comfortable work, tool-free tank cap for safe and easy filling with chain oil, overload protection.

Bar length	35 cm
Order number	1209 200 0092
Bar length	30 cm

1209 200 0002



- For straightforward maintenance and inspection
- For making work easier
- Scabbards suitable for various bar lengths
- Carry bag or chainsaw case for easy transportation
- Tools and sawhorses

SERVICE KITS

Tackle your own straightforward maintenance work with the Service Kits for STIHL petrol-driven chainsaws: each kit contains a spark plug, fuel filter, and a fleece or HD2 air filter. With proactive, regular standard maintenance, you can protect your power tool against dirt and damage while also increasing its service life. The only additional maintenance implement you need is the combination socket tool supplied with your STIHL chainsaw.



NEW Service Kit 3 for MS 440, MS 460, MS 650, MS 660, MS 880

Order number 1124 007 4101

NEW Service Kit 4 for MS 441, MS 461, MS 881

Order number 1124 007 4102

NEW Service Kit 5 for MS 290, MS 310, MS 390 Order number 1127 007 4100

Service Kit 6 for MS 170 (machine number < 501926833; < 806742306), MS 180 (machine number < 507001102; < 808408057)

Order number 1130 007 4100

Service Kit 7 for MS 170 (machine number > 502696762; > 806742307),

MS 180 (machine number > 507033949: > 808412503)

Order number 1130 007 4101

Service Kit 8 for MS 193 C, MS 194 C Order number 1137 007 4100

Service Kit 9 for MS 171, MS 181, MS 211 Order number 1139 007 4100

Service Kit 10 for MS 311 (machine number < 177141852; < 295591589), MS 362 (machine number < 177600964; < 296650585), MS 391

(machine number < 177167777; < 293277554)

Order number 1140 007 4100

Service Kit 11 for MS 261, MS 362 (machine number

177610358 - 183603946; > 296984305)

Order number 1140 007 4101

Service Kit 12 for MS 241, MS 362 (machine number > 183717483), MS 400 Order number 1140 007 4102

Service Kit 13 for MS 271, MS 291, MS 311 (machine number > 177198332; > 296246447), MS 391 (machine number > 177197832: > 295938026)

Order number 1140 007 4103

Service Kit 14 for MS 462 Order number 1142 007 4101

Service Kit 15 for MS 231, MS 251 Order number 1143 007 4100

Service Kit 16 for MS 661 Order number 1144 007 4101

Service Kit 17 for MS 500i

Order number 1147 007 4101 **Service Kit 18** for MS 162, MS 172

Order number 1148 007 4100

Service Kit 19 for MS 182, MS 212 Order number 1148 007 4101

Service Kit 45 for MS 170 (with STIHL 2-MIX engine), MS 180 (with STIHL 2-MIX engine)

Order number 1130 007 4103

CHAIN GUARD FOR ARBORIST SAWS



Snaps firmly into place on the sprocket cover. Covers the bumper spikes.

For MS 193 T, MS 194 T, MS 201 T and MSA 220 T

Up to 35 cm bar length

Order number 0000 792 9160

Up to 40 cm bar length

Order number 0000 792 9161

CHAIN GUARD EXTENSION



30 cm long, suitable for use with scabbards up to 90 cm (0000 792 9179).

Order number 0000 792 9140



SCABBARDS					
Up to 25 cm	0000 792 9170 ^③				
Up to 35 cm	0000 792 9171 ^③	0000 792 9172 [©]			
Up to 37 cm			0000 792 9174		
Up to 45 cm		0000 792 9173	0000 792 9175		0000 792 9175
Up to 55 cm			0000 792 9176 ^⑤		
Up to 63 cm			0000 792 9177	0000 792 9177	
Up to 75 cm			0000 792 9178	0000 792 9178	
Up to 90 cm			0000 792 9179	0000 792 9179	

- $\textcircled{1} \ \mathsf{Depending} \ \mathsf{on} \ \mathsf{the} \ \mathsf{intended} \ \mathsf{purpose}, \ \mathsf{additional} \ \mathsf{personal} \ \mathsf{protective} \ \mathsf{equipment} \ \mathsf{may} \ \mathsf{be} \ \mathsf{needed}$ 2) Part order numbers for guide bars, for more details consult the overview from page 136
- 3 Except Light bar 3005 008 4909 in the MS 162 attachment
- 4 Available for Light bar 3005 008 4909 i in the MS 162 attachment

- ③ Also for 3005 000 4721/50 cm
- 6 From MS 261 up
- ^o For MS 271, MS 291, MS 311, MS 391

COMBINATION SOCKET TOOL

For tensioning the chain and changing the chain, bar and spark plug.

Width across flats 19[®]

Order number 1119 890 3405

Width across flats 19-13¹ Order number 1129 890 3401

Width across flats 19-16®

0000 890 3400 Order number

Width across flats 16 and 13 $^{\odot}$

Order number 0000 890 3402



Practical, multi-function quality tool in a sturdy plastic case. 3.5 mm flat-blade screwdriver for carburettor adjustment and cleaning grooves, Torx® TX 27 screwdriver, nylon pouch with belt loop.

Width across flats 19-13[©] Order number 0000 881 5501

Width across flats 19-16® Order number 0000 881 5502





Lightweight design. For cutting firewood with ease, max. load 70 kg.



Our sawhorses are made from wood exclusively sourced from sustainable, environmentally responsible forestry businesses.

0000 881 4602



FUELS AND LUBRICANTS, HAND TOOLS AND FORESTRY ACCESSORIES

SEE FROM PAGE 404

Por MS 150, MS 151 and MS 201

® For MS 162, MS 170, MS 171, MS 172, MS 180, MS 181, MS 182, MS 193, MS 211, MS 212, MS 231, MS 241, MS 251

® For explanation of quality marks, see page 491





NEW TIMBERSPORTS® **EDITION CHAINSAW BAG**

Flexible, durable bag made from water-resistant material in the TIMBERSPORTS® design for tidy storage and transport of chainsaws and accessories. Suitable for bar lengths up to 50 cm, base panel for increased stability, practical internal pockets for accessories such as batteries, charger, chains, marker sprays and more. The contents shown are not included with the bag.

Order number 0000 900 4300



CHAINSAW BAG

For tidy storage and transport of chainsaws with bar lengths up to 45 cm. The contents shown are not included with the bag.

Order number 0000 881 0508



CHAINSAW CASE

For storage and transport of all battery and petrol-driven chainsaws with bar lengths ≤ 50 cm (not suitable for the following electric chainsaws and petrol-driven chainsaws: MS 500i, MS 661 C-M, MS 880 and MS 881). The contents shown are not included with the bag.

Order number 0000 900 4009

ADVANCE X-FLEX MODULAR HARNESS SYSTEM



PROFESSIONAL WORK IN THE FOREST

Choose from the comprehensive range of pockets and holders in the modular harness system to equip yourself with the ideal accessories for working in the forest. At a minimum you will need the ADVANCE X-Flex hip belt or ADVANCE X-Flex harness to be able to use them. The ADVANCE X-Flex shoulder harness is a helpful addition, especially if there is very heavy load on the belt. Of course you can also use one of the pre-configured ADVANCE X-Flex forestry sets. These include a number of frequently used system components; you can add to these at any time by purchasing further modules.



ADVANCE X-FLEX HIP BELT

Padded hip harness with suspension eyelets for shoulder harness and FS harness. With an attachment bar for securing pockets and holders using the STIHL clip system. Robust clasp housing made from aluminium. Stomach padding as an accessory for even more comfortable wear.

Size	Waist circumference	Order number
S	78 - 127 cm	0000 710 9102
М	89 - 143 cm	0000 710 9103
L	98 - 177 cm	0000 710 9104



ADVANCE X-FLEX HARNESS

Slimline harness for carrying lighter loads and use in high temperatures. With suspension eyelets for the shoulder harness and attachment bar for securing pockets and holders using the STIHL clip system.

Size	Waist circumference	Order number
S	78 - 127 cm	0000 798 240
М	89 - 143 cm	0000 798 240
L	98 - 177 cm	0000 798 240



NEW ADVANCE X-FLEX SHOULDER HARNESS

Complements the hip harness and belt for heavy loads. Very comfortable wear thanks to padding and adjustable harness length. It is easy to attach pockets and holders using the clip system. Large areas of high-visibility orange for good visibility.

0000 790 5801



ADVANCE X-FLEX BASIC FORESTRY SET

- Includes a universal pocket, felling wedge pocket, holster for chalk holder and sappie holder
- Hip belt or belt available separately
- Shoulder harness can be added

0000 007 4800 Order number



ADVANCE X-FLEX PRO FORESTRY SET

- Includes a shoulder harness, stomach padding, universal pocket, felling wedge pocket, holder for chalk holder and sappie holder
- Hip belt or belt available separately

Order number

0000 007 4801



INNOVATIVE STIHL CLIP SYSTEM

All pockets and holders in the ADVANCE X-Flex modular harness system can be easily and quickly attached to the harnesses thanks to the innovative STIHL-developed clip system, which uses metal clips. The pockets and holders come with the clips already equipped, though they can also be bought individually online. So you can even equip them to other pockets you already have, and clip them onto a harness or belt.

ADVANCE X-FLEX POCKETS AND HOLDERS

Add practical pockets and holders to your harness system, to ensure that you have tools, other work materials or even your smartphone close at hand at all times.



Order number



0000 882 6100

MEASURING TAPE HOLDER

NEW

Order number

Order number





SMARTPHONE POCKET

NEW



0000 882 6700 Order number

NEW



Order number 0000 882 6200



CALLIPER HOLDER



HOOKAROON **HOLDER**

NEW

1 pair

Order number



0000 490 1800

Order number 0000 882 6300

NEW HOLSTER FOR CHALK HOLDER

0000 881 1603 Order number



RADIO POCKET



0000 882 6600



NEW SECURING CLIPS

2 units

Order number



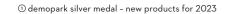
Order number

MORE INFORMATION ON THE BAGS AND HOLDERS OF THE MODULAR HARNESS SYSTEM

CAN BE FOUND ON PAGE 468



0000 740 8800



POLE PRUNERS, **ACCESSORIES AND PARTS**

- Available as a petrol-driven or battery power tool
- For thinning out shrubs
- For pruning fruit trees
- Range of up to five metres
- Backpack carrying system for effortless working



HTA 50

36 V ⋅ 0.8 kW^① ⋅ 3.6 kg^②

Lightweight battery pole pruner with high cutting performance for tree maintenance work of all types. 1/4"-PM3 saw chain and side-mounted chain tensioning. With branch hook for easy removal of cuttings from the tree, semi-transparent oil tank, ergonomic control unit and detachable shaft for easy transport and space-saving storage. Total length 280 cm.



HTA 50 excluding battery and charger $^{\scriptsize \textcircled{3}}$ Order number LA02 011 6400

HTA 50 set with AK 20 and AL 101^{\odot}

HT 56 C-E

27.2 cm³ · 0.8 kW / 1.1 hp · 6.4 kg⁴

Comfortable entry-level model with STIHL 2-MIX engine for tree, grounds and fruit tree maintenance. 1/4"-PM3 saw chain, lightweight and compact transmission with branch hook, detachable shaft for long range and easy transport. Total length 280 cm.

C = Comfort version E = STIHL ErgoStart

Order number 4139 200 0007

HTA 66 36 V • 1.1 kW^①

3.3 kg^②



Very lightweight and quiet yet powerful battery pole pruner for grounds, garden and orchard maintenance. With 1/4"-PM3 saw chain, lightweight drive head with branch hook and rigid shaft. Total length 240 cm.



HTA 66 excluding battery and charger ³

NEW HTA 66 K excluding battery and charger

LA03 011 6416

HTA 86

36 V · 1.1 kW^① · 4.6 kg^②



Powerful battery pole pruner for use in tree maintenance and orchards and by local authorities. Quiet and low-vibration. For pruning trees, removing dead wood and breakage from storms, and for cutting back fruit trees. 1/4"-PM3 saw chain, lightweight and compact drive head with sturdy branch hook for easy removal of loose cuttings from the tree. Very stead-guided professional telescopic shaft with rapid adjustment for precise biting characteristics and a precise cut. Total length 270-390 cm.

HTA 86 excluding battery and charger

31.4 cm³ • 1.05 kW / 1.4 hp • 7.9 kg⁴

HT 105

Order number 4138 200 0054

HT 75

25.4 cm³ • **0.95** kW / 1.3 hp • **7.3** kg ⁽⁴⁾

Lightweight petrol-driven pole

pruner for professional use. For

or breakage from storms, and

1/4"-PM3 saw chain, lightweight

and compact transmission with

professional telescopic shaft with rapid adjustment for precise biting characteristics and a precise cut. Total length. Total length

cast-on robust branch hook.

Particularly steady-guided

270 - 390 cm.

for cutting back fruit trees.

delimbing trees and general tree

maintenance, removing dead wood

Powerful petrol-driven pole pruner with STIHL 4-MIX® engine for professionals in tree maintenance and orchards and by local authorities. For delimbing trees, removing dead wood or breakage from storms, and for cutting back fruit trees. 1/4"-PM3 saw chain, lightweight and compact transmission with cast-on robust branch hook. Particularly steady-guided professional telescopic shaft with rapid adjustment for precise biting characteristics and a precise cut. Total length 270 - 390 cm.

4182 200 0194 Order number

ACCESSORIES: PROTECTIVE

See page 111

FOOT

① Further comparison values for petrol-driven pole pruners are available on page 120

② Weight excluding battery, guide bar and saw chain

3 With guide bar and saw chain (4) Weight excluding fuel, guide bar and saw chain ⑤ For explanation of symbols, see page 482 6 For explanation of quality marks, see page 491













36.3 cm³ • **1.4** kW / 1.9 hp • **6.0** kg^①

Lightweight, powerful petrol-driven pole pruner with STIHL 4-MIX® engine for professional use. For delimbing trees and general tree maintenance, removing dead wood or breakage from storms, and for cutting back fruit trees. 1/4"-PM3 saw chain, lightweight and compact gearbox with cast-on robust branch hook, rigid shaft. Total length 212 cm.

CHAINSAWS, POLE PRUNERS

AND CUTTING ATTACHMENTS

Order number 4182 200 0203

HT 135

36.3 cm³ • **1.4** kW / 1.9 hp • **7.9** kg^①

Powerful STIHL petrol pole pruner with STIHL 4-MIX® engine for professional tree maintenance, orchard care and municipal applications. For delimbing trees, removing dead wood or breakage from storms, and for cutting back fruit trees. 1/4"-PM3 saw chain, lightweight and compact transmission with cast-on robust branch hook. Very stead-guided professional telescopic shaft with rapid adjustment for precise biting characteristics and a precise cut. Total length 270-390 cm.

Order number 4182 200 0198







High-performance STIHL battery pole pruner. Quiet and low-vibration. For professional use in tree maintenance, orchards and local authorities. For pruning trees, removing dead wood and breakage from storms, and for cutting back fruit trees. 1/4"-PM3 saw chain, lightweight magnesium transmission with cast-on, sturdy branch hook for easy removal of loose cuttings from the tree. Very steady-guided professional telescopic shaft with rapid adjustment for precise biting characteristics and a precise cut. Total length 285-405 cm.

HTA 135 excluding battery and charger








MS CARE & CLEAN KIT

Cleaning and maintenance kit for STIHL chainsaws. Available as a trial pack with STIHL VarioClean Eco and cleaning brush including groove cleaner, or as a special value pack MS Plus Care & Clean Kit with additional wash bag for air filters.



① Weight excluding fuel, guide bar and saw chain











② Further comparison values for petrol-driven pole pruners are available on page 120

³ Weight excluding battery, guide bar and saw chain, including protective foot

④ Including guide bar, saw chain and protective foot

⑤ For explanation of symbols, see page 482 For explanation of quality marks, see page 491

HTA 150

36 V · 1.8 kW^① • **4.7 kg**^②





FOR PROFESSIONAL TREE STOCK MAINTENANCE IN FORESTRY AND LOCAL **AUTHORITIES**

CHAINSAWS, POLE PRUNERS

AND CUTTING ATTACHMENTS

Extremely powerful STIHL battery pole pruner for professional maintenance work and especially as a forestry maintenance saw for young stand maintenance in forests. Quiet and low-vibration. ³/₈"-PM3 saw chain, short rigid shaft for a precise cut, ergonomic control handle with LED display and lightweight, sturdy magnesium transmission. Loop handle and Flexband HT. Option of a STIHL ADVANCE X-TREEm HT forestry harness for highly ergonomic and efficient work on young tree stocks. Total length 196 cm.





HTA 150 forestry variant excluding battery and charger ³

NEW set ADVANCE X-TREEm HT with ADVANCE X-Flex hip belt + ADVANCE X-TREEm HT forestry harness + Flexband HT

Size S Order number 0000 200 0006 Order number 0000 200 0007 Order number 0000 200 0008

FOR PROFESSIONAL TREE MAINTENANCE IN AGRICULTURE AND ORCHARDS

Very powerful STIHL battery pole pruner for professional use when pruning fruit crops and cultivated plants as well as orchards. Quiet and low-vibration. 1/4"-PM3 saw chain, short rigid shaft for a precise cut, ergonomic control handle with LED display and lightweight, sturdy magnesium gearbox. Total length 196 cm.



HTA 150 maintenance variant excluding battery and charger ³



ADVANCE X-TREEM HT FORESTRY HARNESS

with our new ADVANCE X-TREEm HT forestry harness, the ADVANCE X-Flex hip belt, and the Flexband HT.



① Further comparison values for petrol-driven pole pruners are available on page 120

2) Weight excluding battery, guide bar and saw chain, including protective foot

3 Including guide bar, saw chain and protective foot





NEW

HTA 160 36 V · 1.8 kW^① 6.9 kg^②

1/4"-PM3 saw chain, lightweight

telescoping shaft with rapid

Total length 285-405 cm.







Powerful STIHL battery pole pruner for use in professional tree maintenance in orchards, agriculture and forestry. Quiet and low-vibration. magnesium transmission with caston, sturdy branch hook for easy removal of loose cuttings from the tree. Steady-guided professional adjustment for exact positioning and precise cutting, ergonomic control handle with LED display. INCLUDING **PROTECTIVE**

HTA 160 excluding battery and charger (§ Order number **LA01 200 0015**



APPROPRIATE FUELS AND LUBRICANTS

SEE FROM PAGE 404















SERVICE KITS

Tackle your own straightforward maintenance work with the Service Kits for STIHL petrol-driven pole pruners: each kit includes a spark plug, fuel filter, and paper or fleece air filter. With proactive, regular standard maintenance, you can protect your power tool against dirt and damage while also increasing its service life. The only additional maintenance implement you need is the combination socket tool supplied with your STIHL pole pruner.

Service Kit 29 for FS 87, FS 90, FS 100, FT 100, HL 90, HL 95, HL 100, HT 100, HT 101, KM 90, KM 100

Order number 4180 007 4101

Service Kit 30 for FS 89, FS 91, FS 111, KM 111 Order number 4180 007 4102

Service Kit 31 for BT 131, FR 131, FS 131, FS 311, KM 131

Order number 4180 007 4103



For protecting the power tool and battery from direct contact with the ground.

For HTA 66, HTA 86, HLA 66 and HLA 86 Order number 4857 007 1001

For protecting the power tool and battery from direct contact with the ground. Already included in delivery with the HTA 135, HTA 150 and HTA 160

For HLA 135, HTA 135, HTA 150, HTA 160 and KMA 135 R

Order number LA01 007 1002

For protecting the power tool and battery from direct contact with the ground.

For HLA 56 and HTA 50

Order number HA01 007 1000



RTS HARNESS

For prolonged use. Can be adjusted to the user's size, and enables effortless and ergonomic work. For pole pruners, KombiEngines with HT-KM or HL-KM 145° and long-reach hedge trimmers. Cannot be used with HL 94 KC-E and HLE 71 K.

Order number 0000 790 4400

BRACKET FOR PROFESSIONAL TELESCOPIC SHAFT



For outstanding ergonomic design in combination with a shoulder strap or the RTS harness. The tool is easy to attach and quick to release. Already included in delivery with the HT 135 and HTA 135.

For HT 135, HTA 86, HTA 135, HTA 160 and HLA 86

Order number 0000 790 8600

HTA 50 SHAFT EXTENSION

For simple extension of reach by 50 cm. Made from aluminium. Weight: 465 g.

ANGLED GEARHEAD 30°



Order number 4182 640 0200







When working with the HTA 150 pole pruner, the ADVANCE X-Flex modular harness system can be easily and quickly upgraded with the help of the ADVANCE X-TREEm forestry harness and the Flexband HT. Upgrade to enjoy the full benefits of a harness system designed specifically for work with pole pruners.

AVAILABLE FROM SPRING 2024

ADVANCE X-TREEM HT SET

Size S

- ♥ With the ADVANCE X-TREEm HT forestry harness
- With the ADVANCE X-Flex size S hip belt (78 - 127 cm waist)
- With the Flexband HT

Order number

0000 200 0006

Size M

- ♥ With the ADVANCE X-TREEm HT forestry harness
- ♥ With the ADVANCE X-Flex size M hip belt (89 - 143 cm waist)
- With the Flexband HT

Order number

0000 200 0007

Size L

- With the ADVANCE X-TREEm HT forestry harness
- With the ADVANCE X-Flex size L hip belt (98 - 177 cm waist)
- With the Flexband HT

Order number 0000 200 0008

FLEXBAND ADVANCE X-TREEm HT

Clipped to the ADVANCE X-TREEm HT forestry harness Carabiner for easy clippingin of the HTA 150. Infinitely variable quick adjustment.





ADVANCE X-TREEM HT FORESTRY HARNESS

Forestry harness used in combination with the Flexband HT provides the perfect ergonomic design for forestry maintenance with the HTA 150. Adjustable size and flexible clip-in points for the Flexband HT. Can be combined with accessories from the modular harness systems.

ADVANCE X-FLEX HIP BELT

Padded hip harness with suspension eyelets for shoulder harness and FS harness. With an attachment bar for securing pockets and holders using the STIHL clip system. Robust clasp housing made from aluminium. Stomach padding as an accessory for even more comfortable wear.

ADVANCE X-FLEX POCKETS AND HOLDERS

Add practical pockets and holders to your harness system, to ensure that you have batteries, work materials or even your smartphone close at hand at all times.



BATTERY BAG

Order number

0000 491 0300





Order number



RADIO POCKET

Order number

0000 882 6600



Order number

0000 440 5100



0000 882 6700

Order number



SECURING CLIPS

2 units

Order number

0000 740 8800



0000 491 1000



MORE INFORMATION ON **POCKETS AND HOLDERS**

CAN BE FOUND ON PAGE 468



INNOVATIVE STIHL CLIP SYSTEM

All pockets and holders in the ADVANCE X-Flex modular harness system can be easily and quickly attached to the harnesses metal clips. The pockets and holders come with the clips already clip them onto a harness or belt.

 $\ensuremath{\mathsf{AR}}$ battery with connecting cable or an AP battery in a holster. Battery life remains unchanged.

















		Order number	Bar length $^{\odot}$ (cm)	Displacement (cm³)	Power output (kW / hp)	Power consumption (kW)	Rated voltage (V)	Weight (kg)	Power-to-weight ratio (kg / kW)	Sound pressure level [©] (dB(A))	Sound power level $^{\odot}$ (dB(A))	Vibration level, left / right $^{\odot}$ (m/s $^{\circ}$	STIHL engine (2-MIX/4-MIX®)/ STIHL battery system	Cable length (m)	Saw chain pitch	STIHL Oilomatic saw chain type ⁽	Lightweight guide bar	Side-mounted chain tensioning	STIHL Quick Chain Tensioning	Manual fuel pump	STIHL ElastoStart	STIHL ErgoStart	Air filter system with routing	HD2 filter	Tool-free fuel cap	Overload protection	Soft handle
CHAINSAWS FOR DOMEST	TIC USE	Ε																									
MSA 60 C-B	NEW	MA04 011 5800	30	-	0.7 ^⑤ /-	0.9	36	2.5 [©] / 2.9 ^⑦	-	83	94	3.2 / 3.4	AK-System		1⁄4" P	PM3	-	-	•	-	-	-	-	-	•	•	•
MSA 60 C-B SET with AK 20 + AL 101	NEW	MA04 011 5806	30	-	0.7 ^⑤ /-	0.9	36	3.7 [®] /4.1 [®]	-	83	94	3.2 / 3.4	AK-System		1⁄4" P	PM3	-	-	•	-	-	-	-	-	•	•	•
MSA 70 C-B	NEW	MA04 011 5816	30	-	0.9 ^⑤ /-	1.1	36	2.5 [©] / 2.9 ^⑦	-	83	94	3.2 / 3.4	AK-System		1⁄4" P	PM3	-	-	•	-	-	-	-	-	•	•	•
MSA 70 C-B SET with AK 30 + AL 101	NEW	MA04 011 5822	30	-	0.9 ^⑤ /-	1.1	36	3.8 [®] /4.2 [®]	-	83	94	3.2 / 3.4	AK-System		1⁄4" P	PM3	-	-	•	-	-	-	-	-	•	•	•
MS 162	NEW	1148 200 0000	30	30.1	1.2 /1.6	-	-	4.5 [®]	3.8	100	111	3.2/3.0	2-MIX		3/8" P	PM3 [®]	-	•	-	-	0	-	-	-	-	-	-
MS 162 C-BE	NEW	1148 200 0001	30	30.1	1.2 /1.6	-	-	4.8 [®]	4.0	100	112	3.6/3.0	2-MIX		3/8" P	PM3 [®]	-	-	•	•	-	•	-	-	-	-	_
MS 172	NEW	1148 200 0241	35	31.8	1.4 /1.9	-	-	4.5 [®]	3.2	101	112	3.5 / 3.2	2-MIX		3/8" P	PM3 [®]	0	•	-	-	0	-	-	-	-	-	
MS 172 C-BE	NEW	1148 200 0242	35	31.8	1.4 /1.9	-	-	4.8 [®]	3.5	101	112	3.2 / 3.2	2-MIX		3/8" P	PM3 [®]	0	-	•	•	-	•	-	-	-	-	
MS 182	NEW	1148 200 0059	35	35.8	1.6/2.2	-	-	4.6 [®]	2.8	103	112	3.1 / 3.7	2-MIX		3/8" P	PM3	0	•	-	-	0	-	-	-	•	-	_
MS 182 C-BE	NEW	1148 200 0099	35	35.8	1.6 / 2.2	-	-	4.9 [®]	3.0	103	112	3.1 / 3.7	2-MIX		3/8" P	PM3	0	-	•	•	-	•	-	-	•	-	_
MS 212	NEW	1148 200 0139	35	38.6	1.8 / 2.4	-	-	4.6 [®]	2.6	103	113	3.1 / 3.7	2-MIX		3/8" P	PM3	0	•	-	-	0	-	-	-	•	-	
MS 212 C-BE	NEW	1148 200 0179	35	38.6	1.8 /2.4	-	-	4.9 [®]	2.7	103	113	3.1 / 3.7	2-MIX		3/8" P	PM3	0	-	•	•	-	•	-	-	•	-	
MS 230		1123 200 0564 1123 200 0565	30 35	40.2	2.0 / 2.7	-	-	4.6 [®]	2.3	101	113	6.9/8.9	-		3/8" P	PM3	0	0	0	-	0	-	-	-	•	-	_
MS 230 C-BE		1123 200 0566 1123 200 0567	30 35	40.2	2.0 / 2.7	-	-	4.9 ¹⁰⁰	2.5	101	113	6.3/7.2	-		3/8" P	PM3	0	0	•	•	-	•	-	-	•	-	_
MS 231		1143 200 0216 1143 200 0217	30 35	42.6	2.0 / 2.7	-	-	4.8 [®]	2.4	103	113	3.9/3.9	2-MIX		3/8" P	PM3	0	•	0	-	0	-	•	0	•	-	
MS 231 C-BE		1143 200 0218 1143 200 0219	30 35	42.6	2.0 / 2.7	-	-	5.1 [®]	2.6	103	113	3.9/3.9	2-MIX		3/8" P	PM3	0	-	•	•	-	•	•	0	•	-	_
MS 250		1123 200 0568 1123 200 0569	30 35	45.6	2.3 /3.1	-	-	4.6 [®]	2.0	101	114	6.9/8.9	-		3/8" P	PM3	0	•	0	-	0	-	-	-	•	-	_
MS 250 C-BE		1123 200 0331 1123 200 0527	30 35	45.6	2.3 /3.1	-	-	4.9 [®]	2.2	101	114	5.2/7.2	-		3/8" P	PM3	0	-	•	•	-	-	-	-	•	-	-
MS 251		1143 200 0672 1143 200 0673	35 40	45.6	2.2 /3.0	-	-	4.8 [®]	2.2	103	113	3.9/3.9	2-MIX		.325"	RM3 Pro	0	•	0	-	0	-	•	0	•	-	-
MS 251 C-BE		1143 200 0670 1143 200 0671	35 40		2.2 /3.0	-	-	5.1 [®]	2.4	103	113	3.9/3.9	2-MIX		.325"	RM3 Pro	0	-	•	•	-	•	•	0	•	-	-
CHAINSAWS FOR AGRICU				E																							
MSA 160 C-B		MA03 200 0004		-				3.1 6 / 3.5 7	-				AP-System		1/4" P		-	-	•	-	-	-	-	-	•	•	•
MSA 200 C-B		MA03 200 0010	35	-	1.4 ^⑤ /-			<u> </u>	-	85	93	4.6 / 3.9	AP-System		1⁄4" P		-	-	•		-	-	-	-	•	•	•
MSA 220 C-B	NEW	MA03 200 0021	40	-	1.7 ^⑤ /-	2.1	36		-	91	99	4.8 / 3.6	AP-System		3/8" P	PS3 Pro	-	-	•	-	-	-	-	-	•	•	•
MS 151 C-E		1146 200 0054 1146 200 0055	25 30	23.6	1.1 / 1.5	-	-	2.8 [®]	2.5	95	108	4.9 / 4.9	2-MIX		1⁄4" P	PM3	-	•	-	•	-	•	-	-	•	-	
MS 194 C-E		1137 200 0332 1137 200 0408	30 35	31.8	1.4 /1.9	-	-	3.6 [®]	2.6	101	112	3.6/3.6	2-MIX		3/8" P	PM3 [®]	-	•	-	•	-	•	-	-	•	-	_
MS 271		1141 200 0644 1141 200 0645	35 40	50.2	2.6 /3.5	-	-	5.6 [®]	2.2	103	113	4.5 / 4.5	2-MIX		.325"	RM3 Pro	-	•	-	-	0	-	•	0	•	-	
MS 271 C-BE		1141 200 0653 1141 200 0654	35 40	50.2	2.6 / 3.5	-	-	6.2 [®]	2.4	103	113	4.5 / 4.5	2-MIX		.325"	RM3 Pro	-	-	•	•	-	•	•	0	•	-	-

[•] Fitted as standard o Retrofittable (accessory)

B = STIHL Quick Chain Tensioning

C = Comfort version

E = STIHL ErgoStart

① The actual bar length is shorter than the stated bar length. Other available cutting attachments are detailed from page 136
② K-factor in accordance with Directive 2006 / 42 / EC = 2.0 dB(A)
③ K-factor in accordance with Directive 2006 / 42 / EC = 2 m/s²

A detailed explanation of the STIHL saw chain types can be found from page 124
 Mechanical output as a comparative value for petrol-driven chainsaws
 Weight excluding battery, guide bar and saw chain
 Weight excluding battery, including guide bar and saw chain

⁽a) Weight including battery, excluding guide bar, saw chain and charger

⑨ Weight including battery, with guide bar and saw chain, excluding charger⑨ Weight excluding fuel, guide bar and saw chain

¹⁰ Narrow cutting attachment

CHAINSAWS FOR AGRICULTURE AND HORTICULTURE M5 291	Overload protection Soft handle
MS 291 C-BE	
MS 310	
MS 310 1127 200 0346 37	
MS 311	
CHAINSAWS FOR FORESTRY WORK MSA 300 MA02 200 0001 35	
MSA 300 MAO2 200 0001 MAO2 200 0001 MAO2 200 00021 MAO2 200 00021 MAO2 200 00221 MAO2 200 MAO	
MSA 300 C-O MA02 200 00024 40	
MS 201 C-M 1145 200 0266	• •
MS 260 1121 200 0254 37 40 50.2 2.6/3.5 4.9 [®] 1.8 99 113 3.6/4.1 3.325* RS - •	• •
MS 261 C-M 1141 200 0646 35 1141 200 0647 40 50.2 3.0/4.1 4.9 [®] 1.6 105 114 3.5/3.5 2-MIX 3.25" RS Pro - • - • • • • - • - • - • - • • • • • - •	
1141 200 0740 75	
1141 200 0740 75	
MS 261 C-BM 1141 200 0048 55 50.2 3.0/4.1 5.1 [®] 1.7 105 114 3.5/3.5 2-MIX .325" RS Pro - • - • - • • - • - • - • - • - • - •	
MS 261 C-M VW 1141 200 0650 35 1141 200 0651 40 50.2 3.0/4.1 5.1® 1.7 105 114 3.5/3.5 2-MIX .325" RS Pro - • • • • • • • • • - • • • - •	
MS 361 1135 200 0491 37 1135 200 0475 40 59.0 3.4/4.6 5.6 [®] 1.6 103 115 3.6/3.6 2-MIX 3/8" RS - • • • • •	
MS 362 C-M 1140 200 0717 40 1140 200 0488 45 59.0 3.5/4.8 5.6 [®] 1.6 106 115 3.5/3.5 2-MIX 3/8" RS - • • • • • • • • • •	
MS 362 C-M VW 1140 200 0720 40 1140 200 0505 45 59.0 3.5/4.8 5.8 [®] 1.7 106 115 3.5/3.5 2-MIX 3/8" RS - • • • • - • • • - • • • - • • • • - •	
MS 382 1119 200 0257 45 72.2 3.9/5.3 6.2 [®] 1.6 106 118 5.4/5.4 - ¾" RS - • • • • •	
MS 400 C-M 1140 200 0520 40 1140 200 0521 45 66.8 4.0/5.4 5.8 [®] 1.5 107 116 3.5/3.5 2-MIX 3/8" RS - • • • • • • • • •	
1142 200 0011 40 MS 462 C-M 1142 200 0012 45 72.2 4.4/6.0 6.0 [©] 1.4 108 118 4.8/3.6 2-MIX 3/8* RS - • • • • - • • • - • • • • - • • • • - • • - • • - • • • - • • • - • • • - •	
1142 200 0023 40 MS 462 C-M VW 1142 200 0024 45 72.2 4.4/6.0 6.1 [®] 1.4 108 118 4.8/3.6 2-MIX - 3/6" RS - • • • • - • • • • - • • • - • • • • - • • • • • • • - •	
1147 200 0000 50 1147 200 0001 63 79.2 5.0/6.8 6.2 [®] 1.2 106 117 4.2/4.0 2-MIX - 3/6" RS • • • - • • • • • 1147 200 0002 71	
1147 200 0003 50 1147 200 0004 63 79.2 5.0/6.8 6.3 [©] 1.3 106 117 4.2/4.0 2-MIX - 3/8" RS • • • - •	
1144 200 0240 45 MS 651 1140 200 0219 50 91.1 5.0/6.8 7.3 [©] 1.5 107 119 6.9/6.9 - 3/6* RS - • • • •	

[•] Fitted as standard o Retrofittable (accessory)

B = STIHL Quick Chain Tensioning

C = Comfort version
E = STIHL ErgoStart
i = STIHL Injection

M = STIHL M-Tronic

O = Oil sensor

V = Electric carburettor heating W = Electrically heated handles

① The actual bar length is shorter than the stated bar length.

Other available cutting attachments are detailed from page 136
② K-factor in accordance with Directive 2006/42/EC = 2.0 dB(A)
③ K-factor in accordance with Directive 2006/42/EC = 2 m/s²
④ A detailed explanation of the STIHL saw chain types can be found from page 124

Mechanical output as a comparative value for petrol-driven chainsaws
 Weight excluding battery, guide bar and saw chain
 Weight excluding battery, including guide bar and saw chain
 Weight excluding fuel, guide bar and saw chain

	Order number	Bar length $^{\odot}$ (cm)	Displacement (cm³)	Power output (kW / hp)	Power consumption (kW)	Rated voltage (V)	Weight (kg)	Power-to-weight ratio (kg / kW)	Sound pressure level [©] (dB(A))	Sound power level [®] (dB(A))	Vibration level, left / right $^{\odot}$ (m/s²)		STIHL engine (2-MIX/4-MIX®)/ STIHL battery system	Cable length (m)	Saw chain pitch	STIHL Oilomatic saw chain $type^{\Theta}$	Lightweight guide bar	Controlled-delivery oil pump	Side-mounted chain tensioning	STIHL Quick Chain Tensioning	Manual fuel pump	Decompression valve	STIHL ElastoStart	STIHL ErgoStart	Air filter system with routing	HD2 filter	Electrically heated handles	STIHL M-Tronic	Tool-free fuel cap	Overload protection	Soft handle
CHAINSAWS FOR FORESTRY W	ORK																														
MS 660	1122 200 0389 1122 200 0541	50 63	91.6	5.2 /7.1	-	-	7.3 [®]	1.4	101	114	7.0/7.0		-	-	3/8"	RS	0	•	•	-	-	•	•	-	-	0	-	-	•	-	-
МЅ 661 С-М	1144 200 0364 1144 200 0322 1144 200 0319	50 63 71	91.1	5.4 /7.3	-	-	7.4 [®]	1.4	105	115	6.9/5.6		2-MIX	-	3/8"	RS	•	•	•	-	-	•	•	-	-	•	-	•	•	-	-
MS 661 C-M W	1144 200 0415 1144 200 0346 1144 200 0344	50 63 71	91.1	5.4 /7.3	-	-	7.6 [®]	1.4	105	115	6.9/5.6		2-MIX	-	3/8"	RS	•	•	•	-	-	•	•	-	-	•	•	•	•	-	_
MS 881	1124 200 0201 1124 200 0199 1124 200 0200 1124 200 0206	63 75 90 105	121.6	6.4 /8.7	-	-	9.9®	1.5	106	118	8.9/8.9		2-MIX	-	.404"	RS	-	•	•	-	-	•	•	-	-	•	-	-	•	-	-
CHAINSAWS WITH CARBIDE SA	W CHAINS																														
MS 231 C-BE	1143 200 0220	35	42.6	2.0 / 2.7	-	-	5.1 [®]	2.6	103	113	3.9 / 3.9		2-MIX	-	3/8" P	PD3	0	-	-	•	•	-	-	•	•	0	-	-	•	-	-
MS 261 C-M	1141 200 0667	40	50.2	3.0 / 4.1	-	-	4.9 [®]	1.6	105	114	3.5 / 3.5		2-MIX	_	.325"	RD3 Pro	-	•	•	-	-	•	•	-	•	•	-	•	•	-	-
MS 362 C-M	1140 200 0751	40	59.0	3.5 / 4.8	-	-	5.6 [®]	1.6	106	115	3.5 / 3.5		2-MIX	-	3/8"	RD3	-	•	•	-	-	•	•	-	•	•	-	•	•	-	_
MSA 220 C-B	MA03 200 0027	35	-	1.7 ^⑤ /-	2.1	36	3.1 [©] / 3.7 [©]	-	91	99	4.8 / 3.6		AP-System	-	3/8" P	PD3	-	-	-	•	-	-	-	-	-	-	-	-	•	•	•
MSE 210 C-B	1209 200 0159	35	-	-	2.1	230	4.0 [©]	-	93	104	3.4 / 4.2	_	-	4.0	3/8" P	PD3	0	-	-	•	-	-	-	-	-	-	-	-	•	•	•
ARBORIST SAWS																															
MSA 161 T	1252 200 0043 1252 200 0044	25 30	-	1.0 ^⑤ /-	1.25	36	2.1 [©] / 2.5 [©]	-	83	94	2.1 / 2.2		AP-System	-	1⁄4" P	PM3	-	-	•	-	-	-	-	-	-	-	-	-	•	•	•
MSA 220 T	MA01 200 0044 MA01 200 0045	30 35	-	1.7 ^⑤ /-	2.1	36	2.7 [©] / 3.3 ^⑦	-	94	104	3.4/3.0		AP-System	-	3/8" P	PS3 Pro	•	•	•	-	-	-	-	-	-	-	-	-	•	•	-
MSA 220 TC-O	MA01 200 0046 MA01 200 0047	30 35	-	1.7 ^⑤ /-	1.7	36	2.7 [©] / 3.3 ^⑦	-	94	104	3.4/3.0		AP-System	-	3/8" P	PS3 Pro	•	•	•	-	-	-	-	-	-	-	-	-	•	•	-
MS 151 TC-E	1146 200 0056 1146 200 0057	25 30	23.6	1.1 /1.5	-	-	2.6 [®]	2.4	96	107	4.9 / 4.9		2-MIX	-	1/4" P	PM3	-	-	•	-	•	-	-	•	-	-	-	-	•	-	-
MS 194 T	1137 200 0314 1137 200 0312	30 35	31.8	1.4 /1.9	-	-	3.3 [®]	2.4	100	110	3.6/3.6		2-MIX	-	1/4" P	PM3	-	-	•	-	•	-	•	-	-	-	-	-	•	-	-
MS 201 TC-M	1145 200 0329 1145 200 0328	30 35	35.2	1.8 /2.4	-	-	3.7 [®]	2.1	100	111	3.5/3.1		2-MIX	-	3/8" P	PS3 Pro	•	•	•	-	-	-	•	-	-	-	-	•	•	-	-

W = Electrically heated handles

[•] Fitted as standard o Retrofittable (accessory)

B = STIHL Quick Chain Tensioning M = STIHL M-Tronic

C = Comfort version E = STIHL ErgoStart

T = Top handle

The actual bar length is shorter than the stated bar length. Other available cutting attachments are detailed from page 136
 K-factor in accordance with Directive 2006/42/EC = 2.0 dB(A)
 K-factor in accordance with Directive 2006/42/EC = 2 m/s²
 A detailed explanation of the STIHL saw chain types can be found from page 124

Mechanical output as a comparative value for petrol-driven chainsaws
 Weight excluding battery, guide bar and saw chain
 Weight excluding battery, including guide bar and saw chain
 Weight excluding fuel, guide bar and saw chain
 Weight excluding cable, chain oil, guide bar and saw chain

		Order number	Bar length $^{\odot}$ (cm)	Displacement (cm³)	Power output (kW / hp)	Power consumption (kW)	Rated voltage (V)	Weight (kg)	Power-to-weight ratio (kg / kW)	Sound pressure level $^{\odot}$ (dB(A))	Sound power level $^{\odot}$ (dB(A))	Vibration level, left / right^{Θ} (m/s²)		STIHL engine (2-MIX/4-MIX®)/ STIHL battery system	Cable length (m)	Saw chain pitch	STIHL Oilomatic saw chain type $^{\odot}$	Total length including cutting attachment (cm)	Lightweight guide bar	Controlled-delivery oil pump	Side-mounted chain tensioning	STIHL Quick Chain Tensioning	Manual fuel pump	Decompression valve	i g	Air niter system with routing HD2 filter	STIHL M-Tronic	STIHL anti-vibration system	Tool-free fuel cap	rload prote	LED overload indicator Soft handle	Ĕ
CARVING SAWS																																
MSA 200 C-B	NEW	MA03 200 0011	30	-	1.4 ^⑤ /-	1.8	36	3.1 ^⑦ / 3.3 ^⑧	-	85	93	4.6/3.9		AP-System	-	1⁄4" P	PM3	-	-	-	•	•	-		-	-		-	•	•	- •	
MS 151 C-E		1146 200 0059	30	23.6	1.1 /1.5	-	-	2.8 [©]	2.5	96	108	4.9 / 4.9		2-MIX	-	1⁄4" P	PM3	-	-	-	•	-	•	-	-	-		-	•	-		
MS 194 C-E		1137 200 0334	30	31.8	1.4 /1.9	-	-	3.6 [©]	2.6	101	112	3.6/3.6		2-MIX	-	1/4"	RMS	-	-	-	•	-	•	- •	-	-	-	-	•	-		-
EMERGENCY SERVICES	SAWS												_																			
MS 462 C-M R		1142 200 0025	50	72.2	4.4 /6.0	-	-	6.5 [©]	1.5	108	119	3.3/2.7	-	2-MIX	-	3/8"	RDR	-	-	•	•	-	-	• -	•	•	•	-	•	-		-
ELECTRIC CHAINSAWS		1208 200 0304	30										_																			
MSE 141		1208 200 0332	35	-	-	1.4	230	3.6 [®]	-	90	101	3.3 / 4.2		-	0.3	3/8" P	PM3 [©]	-	•	-	•	-	-					-	-	•		
MSE 170		1209 200 0154 1209 200 0155	30 35	-	-	1.7	230	3.8 [®]	-	92	103	2.9/3.4		-	0.5	3/8" P	PM3 [®]	-	•	-	•	-	-		-	-	-	-	•	•		-
MSE 170 C-B		1209 200 0162 1209 200 0164	30 35	-	-	1.7	230	3.9 [®]	-	92	103	2.9/3.4		-	4.0	3/8" P	PM3 [®]	-	•	-	-	•	-				-	-	•	•	- •	
MSE 190		1209 200 0158 1209 200 0157	30 35	-	-	1.9	230	3.8 [®]	-	92	103	2.9/3.4		-	1.7	3/8" P	PM3	-	•	-	•	-	-				-	-	•	•	- •	
MSE 190 C-B		1209 200 0165 1209 200 0153	30 35	-	-	1.9	230	3.9 [®]	-	92	103	2.9/3.4		-	4.0	3/8" P	PM3	-	•	-	-	•	-				-	-	•	•	- •	
MSE 210 C-B		1209 200 0092 1209 200 0002	30 35	-	-	2.1	230	4.0 [®]	-	93	104	3.4 / 4.2		-	4.0	3/8" P	PM3	-	•	-	-	•	-				_	-	•	•	- •	
MSE 250		1210 200 0032 1210 200 0003	40 45	-	-	2.5	230	4.6 [®]	_	94	105	3.1 / 4.1		-	4.0	3/8"	RS3	-	-	-	•	_	-				_	-	•	•	• •	
POLE PRUNERS																																
HTA 50		LA02 011 6400	25	-	0.6 [©] /-	0.8	36	3.6 ^⑦	-	78	94	0.5/1.0		AK-System	-	1/4"	PM3	280	-	-	-	-	-				-	-	•	-		
HTA 50 SET with AK 20 + AL 101		LA02 200 0001	25	-	0.6 [©] /-	0.8	36	4.8 ⁽ⁱⁱ⁾	-	78	94	0.5/1.0		AK-System	-	1/4"	PM3	280	-	-	-	-	-			-	-	-	•	-		
HT 56 C-E		4139 200 0007	25	27.2	0.8/1.1	-	-	6.4 [©]	-	91	106	5.2 / 4.9		2-MIX	-	1⁄4" P	PM3	280	-	-	•	-	-	- •	-		_	-	•	_		_
HTA 66		LA03 200 0004	25	-	0.85 [©] /-	1.1	36	3.3 (9)	-	78	93	1.0/1.0		AP-System	-	1⁄4" P	PM3	240	-	-	•	-	-		-		-	-	•	•	- •	
HTA 66 K	NEW	LA03 011 6416	30	-	0.85 ^⑥ /-	1.1	36	3.1 ^⑦	-	82	93	1.2/1.4		AP-System	-	1⁄4" P	PM3	198.5	-	-	•	-	-		-	-	-	-	•	•	- •	-
HTA 86		LA03 200 0002	30	-	0.85 [©] /-	1.1	36	4.6 ^⑦	-	77	93	1.0/1.0		AP-System	-	1⁄4" P	PM3	270 - 390	-	-	•	-	-		-		-	-	•	•	- •	-
HT 75		4138 200 0054	30	25.4	0.95 / 1.3	-		7.3 [©]	-	92	110	4.6 / 6.0		-	-	3/8" P	PM3 [®]	270 - 390	-		•	-	-		-		-	•	•	-		_
HT 105		4182 200 0194	30	31.4	1.5 /1.4	-	-	7.9 [®]	-	92	108	5.0/5.5		4-MIX®	-	1⁄4" P	PM3	270 - 390	-	-	•	-	•				-	•	•	-		•
HTA 135		LA01 200 0002	30	-	1.1 ^⑥ /-	1.5	36	6.8 [®]	-	83	96	4.3/5.1		AP-System	-	1⁄4" P	PM3	285 - 405	-	-	•	-	-				-	-	•	•	- •	-
HTA 150 Forestry variant	NEW	LA01 200 0020	30	-	1.4 [©] /-	1.8	36	4.7 ¹²	-	94	100	3.6/4.8		AP-System	-	3/8" P	PM3	196	-	-	•	-	-				-	-	•	•	- •	-
HTA 150 Maintenance variant	NEW	LA01 200 0021	30	-	1.4 [©] /-	1.8	36	4.7 ¹²	_	89	96	3.6 / 4.8		AP-System	-	1/4" P	РМ3	196	-	-	•	-	-			-	_	_	•	•	- •	_
HTA 160	NEW	LA01 200 0015	30	-	1.4 ⁶ /-	1.8	36	6.9 [®]	-	85	101	4.3/5.1		AP-System	-	1⁄4" P	РМ3	285 - 405	-	-	•	-	-		-	-	-	-	•	•	- •	
HT 134		4182 200 0203	30	36.3	1.4 /1.9	-	-	6.0 [©]	-	92	109	3.2/3.2		4-MIX®	-	3/8" P	PM3	212	-	-	•	-	•				-	•	•	-		•
HT 135		4182 200 0198	30	36.3	1.4 /1.9	-	-	7.9 [©]	-	92	109	4.3 / 4.8		4-MIX®	-	1/4" P	PM3	270 - 390	-	-	•	-	•		-			•	•	_		•

Fitted as standardRetrofittable (accessory)

B = STIHL Quick Chain Tensioning

C = Comfort version E = STIHL ErgoStart M = STIHL M-Tronic R = Emergency services saw

The actual bar length is shorter than the stated bar length. Other available cutting attachments are detailed from page 136
 K-factor in accordance with Directive 2006 / 42 / EC = 2.0 dB(A)
 K-factor in accordance with Directive 2006 / 42 / EC = 2 m/s²
 A detailed explanation of the STIHL saw chain types can be found from page 124

Mechanical output as a comparative value for petrol-driven chainsaws
 Mechanical output as a comparative value for petrol-driven pole pruners
 Weight excluding battery, guide bar and saw chain
 Weight excluding battery, including guide bar and saw chain
 Weight excluding fuel, guide bar and saw chain

[®] Weight excluding cable, chain oil, guide bar and saw chain

® Weight including battery, excluding guide bar and saw chain, excluding charger

® Weight excluding battery, guide bar and saw chain, including protective foot

[®] Narrow cutting attachment

STIHL SAW CHAINS AND GUIDE BARS

FOR POWERFUL CUTTING. MAXIMUM PRECISION AND A LONG SERVICE LIFE

All saw chains and guide bars produced by STIHL are developed in-house and meet the highest quality standards. This helps us to ensure that the cutting attachment and powerhead are perfectly coordinated and deliver the best possible performance as you work.

STIHL EMATIC SYSTEM



HARD CHROME COATING

To make the blade teeth more

hard-wearing, their top plates

are also galvanised during

production.

The STIHL Ematic system strikes the perfect balance between sufficient chain lubrication comprises a STIHL Ematic guide bar, an Oilomatic saw chain and a variable-flow or reduced-flow oil pump.

SPECIFIC SHAPE OF CUTTING TOOTH

The special tooth shape determines the customer benefit during use, for example, cutting performance, long service life, or sharpening characteristics of the saw chain. Every user can therefore find the right saw chain. More on tooth shapes on our saw chains from page 124.

WEAR MARKS

The blade teeth of STIHL saw chains are supplied with markings on the running face of the tooth to support practical handling and easy orientation. These indicate when a blade tooth needs to be resharpened or is wearing out.

STIHL OILOMATIC SAW CHAINS

A fine oil channel and recesses indented in each drive link ensure that saw chains and guide bars are constantly and evenly lubricated, while reducing wear and prolonging the service life compared to conventional saw chains.

STRETCHING

The final production step for every STIHL saw chain involves elongation under a high and constant tensile load. This minimises stretching during first use and increases the length of time for which the saw chain can be used before needing to be re-tensioned.

SERVICE FIELD

to select the right saw chain here.

WEIGHT-OPTIMISED, STURDY DESIGN

STIHL guide bars with the "Light" designation consist of three electrically welded metal plates, the middle of which is extensively hollowed out. This ensures a high level of stability combined with reduced weight, and allows for strength-saving work. Special lightweight guide bars that weigh even less are identified by a "P" in the product name.

HARDENED CHAIN TRACK

To ensure a long guide bar service life, the chain track is hardened using electromagnetic induction, making it especially hard-wearing.

SPROCKET NOSE WITH SEALED BEARING

The sealed bearing with lifetime lubrication prevents the penetration of dirt which could cause corrosion. The bar is low-maintenance and has a long service life.



You can find all the details you need

STIHL EMATIC **GUIDE BARS**

every drop of chain lubricant is delivered to the Oilomatic saw chain via the optimised



123

STIHL SAW CHAINS

AND CUTTING ATTACHMENTS

SWISS PRECISION

For decades, STIHL saw chains have been manufactured at our in-house plant in Wil, Switzerland using specialised machines that we have designed ourselves. This strong focus on the product makes all the difference: Today STIHL offers saw chains for every application, every type and thickness of wood, every performance class and numerous chainsaw brands. What all of our saw chains have in common is that they deliver outstanding cutting performance, are durable and extremely quiet in use.

MICRO

RELIABLE AND COMFORTABLE

Micro saw chains are particularly reliable and comfortable to use. The half-chisel tooth chain offers a high-quality cut with minimum vibration, and is easy to sharpen correctly. In addition, the rounded blade tooth allows for simple sharpening, making the saw chain very popular with occasional users and professionals alike.

MICRO SAW CHAINS

- SOFT CUTTING CHARACTERISTICS
- **LOW CHATTER**
- EASY TO SHARPEN CORRECTLY



	1⁄4" P	1/4"	³⁄8" P	.325"	3/8"	.404"
1.3 cm	-	3660	3613	3693 ^②	3650	-
1.5 cm ^①	-	-	-	3685	3651	-
1.6 cm	-	-	-	3686	3652	3668

MICRO 3 SAW CHAINS

- LOW-KICKBACK AND MINIMUM VIBRATION COURTESY OF THE HUMPED DRIVE LINK (3)
- **LOW CHATTER**
- EASY TO SHARPEN CORRECTLY



	1⁄4" P	1/4"	³⁄8" P	.325"	3/8"	.404"
1.1 cm	3670	-	3610 ^②	-	-	-
1.3 cm	-	-	3636	3695 ^②	3662	-
1.5 cm ¹	-	-	-	3688	-	-
1.6 cm	-	-	-	3689	3664	-

SUPER

POWERFUL AND STRONG

Super saw chains are ideal for professional forestry and harvesting wood. The full-chisel tooth and low cutting resistance allow for a very strong cutting performance.

SUPER SAW CHAINS

- **EXCELLENT PIERCING AND CUTTING** PERFORMANCE
- HIGH-QUALITY CUT
- ✓ LOW CHATTER



	1⁄4" P	1/4"	³⁄8" P	.325"	3/8"	.404"
1.3 cm	-	-	3617	3690 ^②	3623	-
1.5 cm ^①	-	-	-	3638	3622	-
1.6 cm	-	-	-	3639	3621	3946

SUPER 3 SAW CHAINS

- O LOW-KICKBACK AND MINIMUM VIBRATION COURTESY OF THE HUMPED DRIVE LINK (3)
- **LOW CHATTER**
- EXCELLENT PIERCING AND CUTTING PERFORMANCE



	1⁄4" P	1/4"	³⁄8" P	.325"	3/8"	.404"
1.1 cm	-	-	3699 ^②	-	-	-
1.3 cm	-	-	3616	3694 ^②	3624	-
1.6 cm	-	-	-	-	3626	-

THE POWER DUO: 3/8"-PS3 PRO AND LIGHT 04

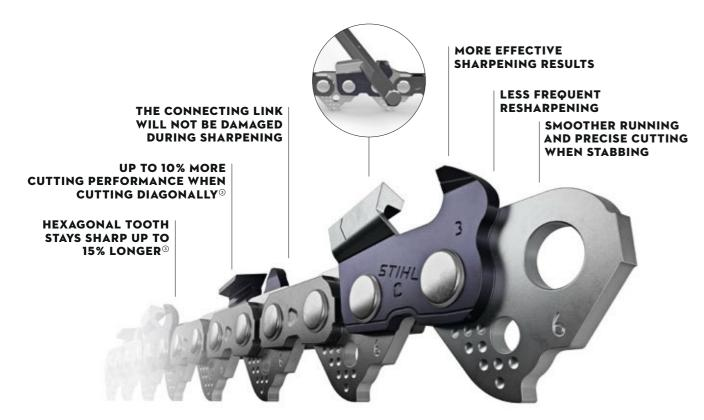
The ideal cutting system for battery and petrol-driven chainsaws with a performance class of 1.6-2.0 kW: the 3/8"-PS3 Pro saw chain and the Light 04 guide bar with 1.1 mm groove width. The slender blade tooth and guide bar allow for up to 20 % improved cutting performance compared to a conventional 3/8"-PS saw chain with a drive link thickness of 1.3 mm. But it is not just the superb efficiency of the cutting attachment that you'll notice; its easy handling is just as impressive. Even when you apply a little more pressure as you saw, the chain glides virtually effortlessly through the wood. The result: a precise, clean cut in next to no time.



HEXA

WORK MORE EFFECTIVELY: LONGER SERVICE LIFE WITH CONSTANTLY HIGH CUTTING PERFORMANCE

Our Hexa saw chains are ideal for professional forestry and tree maintenance. The Hexa chain has distinctive V-shaped teeth. This special design keeps the chain sharp for up to 15% longer[®] and has a longer service life. The exclusively developed hexagonal file is perfectly adapted to the shape of the Hexa blade teeth so that saw chains can be sharpened less frequently, but also more quickly and easily in comparison with other saw chains.



HEXA SAW CHAINS

- ✓ WORK MORE EFFECTIVELY
- **QUICKER RESHARPENING**
- STAYS SHARP FOR UP TO 15% LONGER®



	1⁄4" P	1/4"	³⁄8" P	.325"	3/8"	.404"
1.6 cm	-	-	-	-	3132	-

HEXA 3 SAW CHAINS

- O LOW-KICKBACK COURTESY OF THE HUMPED DRIVE LINK (3)
- ✓ WORK MORE EFFECTIVELY
- **QUICKER RESHARPENING**
- STAYS SHARP FOR UP TO 15% LONGER®



	1⁄4" P	1/4"	3⁄8" P	.325"	3/8"	.404"
1.6 cm	-	-	_	-	3134	-

HEXA UPGRADE KITS

For easily retrofitting your STIHL chainsaw to the new Hexa cutting system

Each kit contains:

- 2 × Hexa saw chains
- 1 × Hexa file (5.2 × 200 mm)
- 1 × wooden handle for the Hexa file

	(E)
for	ength (cm

HEXA UPGRADE KIT	S					
UPGRADE KIT 2	3132 007 4700	MS 362, MS 400, MS 462, MS 500i	40	3/8"	1.6	3132 000 0060
UPGRADE KIT 3	3132 007 4701	MS 362, MS 400, MS 462, MS 500i	45	3/8"	1.6	3132 000 0066
UPGRADE KIT 4	3132 007 4702	MS 362, MS 400, MS 462, MS 500i, MS 661	50	3/8"	1.6	3132 000 0072
UPGRADE KIT 5	3132 007 4703	MS 362, MS 400, MS 462, MS 500i, MS 661	63	3/8"	1.6	3132 000 0084

DURO

FOR THE TOUGHEST WORK


Duro saw chains are ideal for demanding applications, e.g. when cutting dirty wood. Their special carbide plating makes these saw chains particularly robust and low-wear. They stay sharp for up to ten times longer without sharpening, making them significantly more durable than conventional saw chains.

DURO 3 SAW CHAINS

- OURTESY OF THE HUMPED DRIVE LINK (3)
- FOR PARTICULARLY DEMANDING APPLICATIONS
- STAYS SHARP UP TO TEN TIMES LONGER THAN CONVENTIONAL SAW CHAINS WITHOUT SHARPENING

	1⁄4" P	1/4"	³⁄8" P	.325"	3/8"	.404"
1.3 cm	-	-	3612	3696 ^②	3681	-
1.5 cm ^①	-	-	-	3666	3682	-
1.6 cm	-	_	-	3667	3683	_













① Chains for saws from other manufacturers

② Narrow cutting attachment (Pro)

³ Compared with the 3/8"-RS chain

SAW CHAINS FOR SPECIALISED APPLICATIONS

We offer saw chains that are especially tailored for specialised and particularly demanding applications. The matching guide bars are also available from STIHL, see page 130.

CARVING



Special saw chain for wood carving. Minimum vibration, very good cutting performance, shortened cutter top plate means it is not necessary to apply pressure when piercing, capable of a noticeably better piercing speed compared to conventional 1/4" saw chains.



EMERGENCY RESCUE



Special saw chain for the toughest jobs, suitable for use by fire services, emergency services and technical assistance teams (e.g. for wood with nails, composite material and bulletproof glass). Blade teeth with all-over plating made from impact-resistant carbide plates.



Chain pitch for standard chain	Chain pitch for special applications	Chain for special applications	
Cha	Cha	Cha	
star	for a	spe	

CARVING				
MS 151, MSA 60, MSA 70, MSA 120, MSA 140, MSA 160, MSA 200	1⁄4" P	1⁄4" P	3670 000 0064	3005 000 3105
MS 162, MS 172, MS 182, MS 212	3/8"	1/4"(1)	3661 000 0064	3005 000 3205
MS 170, MS 171, MS 180, MS 181, MS 194	3/8"	1/4"②	3661 000 0064	3005 000 3205
EMERGENCY SERVICES (RDR)				
MS 462 C-M R	3/8"	3/8"	3944 000 0072	3005 002 9421

CUTTING TO LENGTH

Tree harvester / firewood processor (RMHS, RMH)



Robust and durable saw chain for use on special machines in mechanical wood harvesting and firewood preparation.

Reduced tensions result in low levels of crack formation with low wear and a particularly long service life. Must not be used on hand-guided chainsaws.





LONGITUDINAL CUT (RMX. PMX)



Special longitudinal cut saw chain for use on longitudinal cut tools as well as mobile small sawmills. Half-chisel tooth chain with high cut quality, with a low level of vibration and soft cutting characteristics.

More information is available from your STIHL dealer.





NEW CUT KITS

Even the best saw chains become blunt over time. But if you are unable to sharpen your saw chain while you work, or if the entire cutting attachment needs replacing, we have the right solution for you. STIHL Cut Kits are machine-specific sets, each consisting of two saw chains and one guide bar in a special value pack. This means that you have cutting attachments to hand which are ideally coordinated to your chainsaw or your GTA 26, wherever you are and at any time. So you will always be ready for work!

Each kit contains:

2 × saw chains

1 × guide bar

Jse for	

Bar length (cm)
Saw chain pitch
Drive link thickne
STIHL Oilomatic

-

x guide bar

CUT KITS								
CUT KIT 1	3007 000 9900	GTA 26	10	1⁄4" P	1,1	PM3	3670 000 0028	3007 003 0101
CUT KIT 2	3005 000 9900	MS 162, MS 170, MS 171, MS 172	30	3/8" P	1,1	PM3 [@]	3610 000 0044	3005 000 3905
CUT KIT 3	3005 000 9901	MS 162, MS 170, MS 171, MS 172, MS 180, MS 181	35	3/8" P	1,1	PM3 [@]	3610 000 0050	3005 008 3909
CUT KIT 4	3005 000 9902	MS 180, MS 182, MS 211, MS 212, MS 231	35	3/8" P	1,3	РМ3	3636 000 0050	3005 000 4809
CUT KIT 5	3005 000 9903	MS 182, MS 211, MS 212	40	3/8" P	1,3	PM3	3636 000 0055	3005 000 4813
CUT KIT 6	3005 000 9904	MSA 120, MSA 140, MSA 160, MS 151	30	1⁄4" P	1,1	PM3	3670 000 0064	3005 008 3405
CUT KIT 7	3005 000 9905	MSA 200	35	1⁄4" P	1,1	PM3	3670 000 0072	3005 008 3409
CUT KIT 8	3005 000 9906	MSA 220	35	3/8" P	1,3	PM3	3616 000 0050	3005 000 4809
CUT KIT 9	3005 000 9908	MS 251	40	.325"	1,3	RM3	3695 000 0062	3005 000 7013
CUT KIT 10	3003 000 9901	MS 261, MS 271, MSA 300	40	.325"	1,3	RS Pro	3690 000 0067	3003 000 3313
CUT KIT 11	3003 000 9902	MS 261, MS 271, MS 291	40	.325"	1,3	RM3 Pro	3695 000 0067	3003 000 3313
CUT KIT 12	3003 000 9903	MS 261, MS 271, MS 291	45	.325"	1,3	RM3 Pro	3695 000 0074	3003 008 3317
CUT KIT 13	3003 000 9904	MS 291, MS 311, MS 360, MS 361, MS 362, MS 391, MSE 220, MSE 250	40	3/8"	1,6	RS	3621 000 0060	3003 000 7713
CUT KIT 14	3005 000 9909	MSA 220, MS 194, MS 182, MS 212, MS 201/ MS 200T	30	3/8"P	1,1	PS3 Pro	3699 000 0044	3005 000 4405
CUT KIT 15	3005 000 9910	MSA 220, MS 194, MS 182, MS 212, MS 201/ MS 200T	35	3/8"P	1,1	PS3 Pro	3699 000 0050	3005 000 4409
CUT KIT 16	3005 000 9911	MSA 220, MS 194, MS 182, MS 212, MS 201/ MS 200T	40	3/8"P	1,1	PS3 Pro	3699 000 0055	3005 000 4413
CUT KIT 17	3005 000 9912	MSA 220, MS 194, MS 182, MS 212, MS 201/ MS 200T	45	3/8"P	1,1	PS3 Pro	3699 000 0061	3005 000 4417

³ A detailed explanation of the STIHL saw chain types can be found from page 124

① Rapid chain sprocket and clutch drum required for retrofitting Carving to 1/4" (set order number: 1148 007 1002)

② Rapid chain sprocket required for retrofitting Carving to 1/4" (order number: 1123 640 2007)

⁴ Narrow cutting attachment

STIHL GUIDE BARS

MASTER ANY CHALLENGE

STIHL has the right guide bar for every application. Intensive research, high-quality materials, and innovative production methods guarantee that every guide bar is of STIHL quality.

THREE-PART GUIDE BARS

Universal-use, three-part guide bars are lightweight and yet robust. They are made of three electrically welded metal plates; the middle plate is extensively hollowed out. This results in a reduced weight, without any compromise in terms of stability. The closed bearing on the sprocket nose mean that these bars are maintenance-free, making your tool both easy to handle and versatile.

LIGHT 01

(previously: Rollomatic E Mini)

- For smaller chainsaws and pole pruners
- ✓ For ¼"-P and ¾"-P pitch saw chains
- Groove width 1.1 mm
- Low-kickback, maintenance-free
- One rivet (01) on the sprocket nose



LIGHT 04

(previously Rollomatic E)

- For smaller to medium-sized chainsaws
- \circ For 3/8"-P .325" and 3/8" pitch saw chains
- Groove width 1.1 mm, 1.3 mm and 1.6 mm
- Low-kickback, maintenance-free
- ♥ Four rivets (04) on the sprocket nose



LIGHT 06

(previously: Rollomatic E)

- For powerful chainsaws and the toughest applications
- ♥ For saw chains with a ³/8" pitch
- Groove width 1.6 mm
- Robust guide bar structure, recognisable by the six rivets (06) on the sprocket nose





NEW STIHL GUIDE BAR DESIGN

New name, cutting-edge design. Just like the long-proven guide bars they replace, our new guide bars are developed in-house and digitally printed using ultra-modern machines made especially for STIHL. You can find out which guide bars are already available in the new design on page 136 and you will find further details about the new guide bar design on page 133.

SPECIAL BARS

CARVING

(previously: Carving E)

- Special guide bars for wood carving
- For ¼"-P and ¼" pitch saw chains
- Groove width 1.1 mm and 1.3 mm
- $\ensuremath{\bigcirc}$ With protective carbide plating (stellite) on the bar nose
- Particularly low kickback, lightweight, with optical guide tool



ONLY WHILE STOCKS LAST!

TIMBERSPORTS® EDITION

A must-have for fans - special bars in the TIMBERSPORTS® design. Same design as our standard Rollomatic E (35 cm, 1.3 mm) guide bars for 3/8" P pitch saw chains and the Light O4 (40 cm, 1.3 mm) for saw chains with a pitch of .325".

Bar length Order number	35 cm 3005 829 4809	
Bar length	40 cm	_
Order number	3003 829 3313	



Æ





133

LIGHTWEIGHT GUIDE BARS

Their special manufacturing process makes STIHL lightweight guide bars up to 30% lighter than traditional bars. This not only makes it easier to work with the saw, but also reduces the strain on the user, particularly during professional use in tree maintenance and in the forest. Lightweight guide bars are available for small and lightweight chainsaws, right up to powerful felling saws.

LIGHT P01

(previously: Rollomatic E Mini Light)

- For smaller chainsaws and pole pruners
- Made from fibreglass-reinforced polyamide (P) for a weight reduction of up to 25% compared to conventional guide bars
- For saw chains with a 3/8"-P pitch
- Groove width 1.1 mm



(previously: Rollomatic E Light)

- ♥ For smaller to medium-sized chainsaws
- Made from fibreglass-reinforced polyamide (P) for a weight reduction of up to 30% compared to conventional guide bars
- For saw chains with a 3/8"-P pitch
- Groove width 1.3 mm

ROLLOMATIC ES LIGHT

- For powerful chainsaws and professional use in forestry
- ✓ Made of special wear-resistant steel with hollowed-out cavities for a weight reduction of up to 30% compared to conventional bars
- ☑ With replaceable bar nose and maintenance-free sprocket nose bearing
- For saw chains with a 3/8" pitch
- Groove width 1.6 mm









SOLID BARS AND REPLACEABLE NOSE BARS

Guide bars with a solid steel body. The hardened special steel ensures high stability and durability. For use with mid- to high-output chainsaws. The familiar classic - reliable and long-lasting.

ROLLOMATIC ES

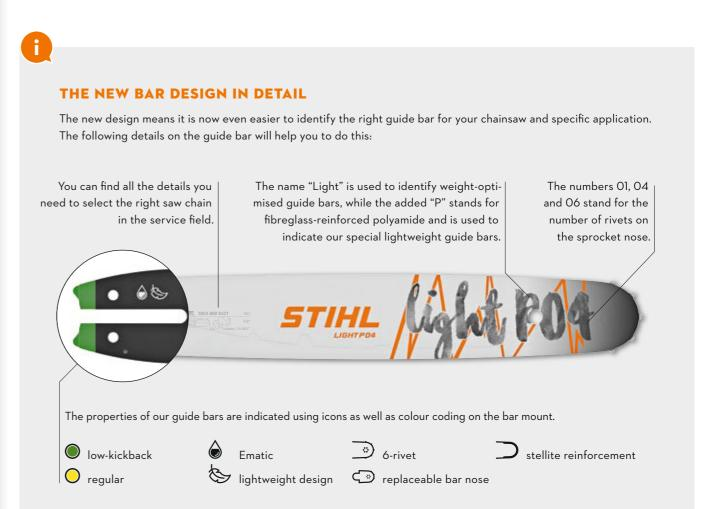
- For professional applications with powerful chainsaws
- Particularly sturdy, durable solid steel bar
- With replaceable bar nose
- Maintenance-free
- For saw chains with a 3/8" and .404" pitch
- Groove width 1.6 mm

DUROMATIC E

- For the toughest forestry applications with powerful chainsaws
- Particularly sturdy, durable solid bar with protective carbide plating (stellite) on the bar nose
- For saw chains with a 3/8" and .404" pitch
- Groove width 1.6 mm







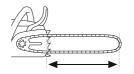
HOW TO CHOOSE THE RIGHT CUTTING ATTACHMENT

To use your chainsaw most efficiently, it should be perfectly coordinated with the guide bar and saw chain. We will show you how to choose the right cutting attachment.

CHOOSING A GUIDE BAR

You can select the right guide bar based on your preferred bar length and the groove width of your chainsaw model.









CHAINSAW MODELS

You can find the model number of your chainsaw on the rating plate located on the side of your power tool, or on the inside of the chain brake.

BAR LENGTH

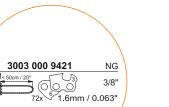
The bar length required depends on your planned application.

DRIVE LINK THICK-NESS/GROOVE WIDTH

The drive links guide the saw chain on the bar. The groove width of the guide bar and the drive link thickness of the saw chain must match.

GUIDE BAR PART ORDER NUMBER

The part order numbers for STIHL guide bars can be found from page 136.





You can find all of the details you need to select the right saw chain in the service field of every STIHL guide bar.





CHOOSING A SAW CHAIN

Once you have chosen the right guide bar, you can use the information in the guide bar service field to determine the 11-digit order number of the matching saw chain.







CHAIN TYPE

The chain type is determined by the shape of the blade tooth. You should select the right chain type based on your preferred saw chain properties.

4-DIGIT PART ORDER NUMBER

The 4-digit part order number is determined by the chain type, the chain pitch and the groove width / drive link thickness. The correct chain pitch is indicated in the service field of the guide bar.

→ For the 4-digit part order numbers for our STIHL saw chains, see from pages 124 and 136.

+ 000

DRIVE LINKS The number of drive links

determines the length of the saw chain. Only the drive links are counted, and not the blade teeth for example. The correct number of drive links for the bar length is indicated in the service field of the guide bar.

+ 00 + NUMBER OF



11-DIGIT SAW CHAIN **ORDER NUMBER**











CUTTING ATTACHMENT OVERVIEW

CHAINSAWS, POLE PRUNERS AND CUTTING



THE POWER DUO: 3/8"-PS3 PRO AND LIGHT 04

The cutting attachment, consisting of the 3/8"-PS3 Pro saw chain and Light O4 guide bar with 1.1 mm groove width is ideal for chainsaws in the 1.6-2.0 kW performance class. Its slender shape allows for up to 20% improvement in cutting performance compared to the familiar 3/8"-PS saw chain with a drive link thickness of 1.3 mm. The cutting attachment is distinguished by its low pressure-sensitivity and glides almost effortlessly through the wood thanks to its strong cutting performance. The result: precise, clean cuts in next to no time.

	Bar length © (cm) Chain pitch (inches) Drive link thickness/ groove width (mm) Number of drive links	Micro part order number	Micro 3 part order number	Super part order number	Super 3 part order number	Duro 3 part order number	Light PO1 (previously: Rolld matic E Mini Light), Light F (previously: Rollomatic E Li Order number	Light Order number	Light O1 (previously: Rollomatic E M Order number	Light 04 (previously Rollomatic E) Order number	Number of teeth in sprock
CHAINSAWS AND PRUNERS		SAW CHA	INS				GUIDE BARS				
GTA 26	10 1/4" P 1.1 28	-	3670	-	-	-		3007 003 0101	-	-	-
MS 151, MS 151 T, MS 194 T, MSA 120, MSA 140, MSA 60, MSA 70, MSA 160,	25 ¼"P 1.1 56	-	3670	-	-	-		-	3005 008 3403	-	8
MSA 160 T, MSA 200	30 1/4" P 1.1 64	-	3670	-	-	-	_	-	3005 008 3405	-	8
MS 151 T, MS 194 T, MS 151, MSA 160, MSA 200	35 1⁄4" P 1.1 72	-	3670	-	-	-		-	3005 008 3409	-	8
MSA 161 T	25 1⁄4" P 1.1 57	-	3670	-	-	-	-	-	3005 008 3403	-	8
	30 ¼"P 1.1 65	-	3670	-	-	-		-	3005 008 3405	-	8
MS 162, MS 171, MS 172, MS 180 ^② , MS 181, MS 194, MSE 141, MSE 170	30 ³ / ₈ " P 1.1 44	-	3610	-	-		3005 000 7605	-	3005 000 3905	-	7
	35 ³ / ₈ " P 1.1 50	-	3610	-	-	_	3005 000 7609	-	3005 003 3909	-	7
	40 ³ / ₈ " P 1.1 55	-	3610	-	-			-	3005 008 3913		7
MS 180, MS 182, MS 201, MS 211, MS 212, MS 231 $^{\circ}$, MS 241, MSE 170 $^{\circ}$,	30 ³ / ₈ " P 1.1 44	-	-	-	3699	-		-	-	3005 000 4405	9
MSE 190 ³ , MSE 200 ³ , MSE 210 ³ , MSE 230 ³ , MSA 220 C-B	30 ³ / ₈ " P 1.3 44	-	3636	3617	3616	3612	3005 000 7405	-	-	3005 000 4805	9
	35 3/8" P 1.1 50	-	-	-	3699		-	-	-	3005 000 4409	9
	35 ³ / ₈ " P 1.3 50	-	3636	3617	3616	3612	3005 000 7409	-	-	3005 000 4809	9
	40 3/8" P 1.1 55	-	-	-	3699	-		-	-	3005 000 4413	9
	40 ³ / ₈ " P 1.3 55	-	3636	3617	3616	3612	3005 000 7413	-	-	3005 000 4813	9
MSE 250	37 3/8 1.6 56	-	-	-	3626	3683	-	-	-	3003 008 6111	10
	40 3/8 1.6 60	-	-	-	3626	3683		-	-	3003 000 7713	9
	40 3/8 1.6 60	-	-	-	3626	3683		-	-	3003 008 6113	10
	45 3/8 1.6 66	-	-	-	3626	3683		-	-	3003 008 7717	10
MS 201 T, MSA 220 T	30 ³ / ₈ " P 1.3 44	-	3636	-	3616	3612	3005 000 7405	-	-	3005 000 4805	9
	35 3/8" P 1.3 50	-	3636	-	3616	3612	3005 000 7409	-	-	3005 000 4809	9
	40 ³ / ₈ " P 1.3 55	-	3636	-	3616	3612	3005 000 7413	-	-	3005 000 4813	9

CHAINSAWS

MS 261, MS 271, MSA 300

MS 251²

of teeth

11

11

11

11

11

10

11

10

11

Duromatic E Order number

-

-

-

-

-

3003 000 9213

Rollomatic ES Order number

-

-

-

-

-

-

-

-

_

omatic E)

Light 06 (previously Rollor Order number

-

-

-

-

_

\(\cdot \) \(\cd																			
MS 291, MS 311, MS 362, MS 391	35	3/8	1.6	54	3652	3664	3621	3626	3132	3134	3683	-	-	-	3003 000 7709	-	-	9	-
	37	3/8	1.6	56	3652	3664	3621	3626	3132	3134	3683	-	-	-	3003 008 6111	-	-	10	-
	40	3/8	1.6	60	3652	3664	3621	3626	3132	3134	3683	-	-	-	3003 000 7713	-	-	9	-
	40	3/8	1.6	60	3652	3664	3621	3626	3132	3134	3683	-	-	-	3003 008 6113	-	-	10	-
	45	3/8	1.6	66	3652	3664	3621	3626	3132	3134	3683	-	-	-	3003 008 7717	-	-	10	-
MS 400, MS 462, MS 500i, MS 661	40	3/8	1.6	60	3652	3664	3621	3626	3132	3134	3683	-	-	-	-	3003 000 5213	-	11	3003 000 921
	45	3/8	1.6	66	3652	3664	3621	3626	3132	3134	3683	-	-	-	-	3003 000 5217	-	11	3003 000 921
	50	3/8	1.6	72	3652	-	3621	3626	3132	3134	3683	-	3003 000 2021	-	-	3003 000 5221	-	11	3003 000 922
	63	3/8	1.6	84	3652	-	3621	3626	3132	3134	3683	-	3003 000 2031	-	-	3003 000 5231	-	11	3003 001 563
MS 500i, MS 661	71	3/8	1.6	91	-	-	3621	3626	3132	3134	3683	-	3003 000 2038	-	-	-	3003 000 6038	11	-
	80	3/8	1.6	105	-	-	3621	3626	3132	3134	3683	-	3003 000 2046	-	-	-	3003 000 6046	11	-
MS 661	90	3/8	1.6	114	-	-	3621	3626	3132	3134	3683	-	3003 000 2053	-	-	-	3003 000 6053	11	-
MS 881 ³	53	.404	1.6	68	3668	-	3946	-	-	-	-	-	-	-	-	-	-	-	3002 001 922
	63	.404	1.6	80	3668	-	3946	-	-	-	-	-	-	-	-	-	3002 000 9731	-	3002 000 923
	75	.404	1.6	91	3668	-	3946	-	-	-	-	-	-	-	-	-	3002 000 9741	-	3002 000 804
	90	.404	1.6	104	3668	-	3946	-	-	-	-	-	-	-	-	-	-	-	3002 002 805
	90	.404	1.6	108	3668	-	3946	-	-	-	-	-	-	-	-	-	3002 000 9753	-	-
POLE PRUNERS					SAW CH	AINS						GUIDE BARS							
HT 56, HT 135, HTA 50, HTA 66, HTA 86, HTA 135	25	1⁄4" P	1.1	56	-	3670	-	-	-		-	-	-	3005 008 3403	-	-	-	8	-
HTA 150 (maintenance variant), HTA 160	30	1⁄4" P	1.1	64	-	3670	-	-	-		-	-	_	3005 008 3405	-	-	-	8	-
HTA 150 (forestry variant)	30	3/8" P	1.1	44	-	3610	-	-	-	-	-	3005 000 7605	-	3005 000 3905	-	-	-	7	-
	30	3/8" P	1.1	44	-	-	-	3699	-	-	-	-	-	-	3005 000 4405	-	-	9	-
						3610				_		3005 000 7605	_	3005 000 3905	_	_		7	_

Light POI (previously: Rollomatic E Mini Light), Light PO4 (previously: Rollomatic E Light) Order number

GUIDE BARS

-

-

3667

3696

3667

3696

3667

3696

3667

3696

3667

Rollomatic ES Light Order number

-

-

-

-

-

-

matic E Mini)

Light O1 (previously F Order numb

-

-

-

-

-

-

-

 $\widehat{\sqsubseteq}$

Light 04 (previously Rollor Order number

3005 000 4709

3005 000 7009

3005 000 4713

3005 000 7013

3003 000 5306

3003 000 3309

3003 008 6811

3003 000 3313

3003 008 6813

Drive link thickness/ groove width (mm)

35 .325 1.6 56

35 .325 1.3 56

40 .325 1.3 62

35 .325 1.3 60

37 .325 1.6 62

40 .325 1.3 67

40 .325 1.6 67

40 .325 1.6

32 .325 1.6

Chain pitch (inches)

Bar $\operatorname{length}^{\oplus}(\operatorname{cm})$

Number of drive links

62

56

SAW CHAINS

3693

3693

3686

3693

3686

3693

3686

3689

3695

3689

3695

3689

3695

3689

3695

3689

3639

3690

3639

3690

3639

3690

3639

3690

3639

-

3694

3694

3694

3694

-

-

-

-

-

① The actu

ACCESSORIES

FILING KITS

Includes file holder with round file, flat file and file gauge in a sturdy case.



1/4" P Order number	5605 007 1000	3/8" Order number	5605 007 1029
Order number	3003 007 1000	Order number	3003 007 1029
1/4" and 3/8" P		.404"	
Order number	5605 007 1027	Order number	5605 007 1030
.325"			
Order number	5605 007 1028		



2-IN-1 FILE HOLDER

Practical tool for quickly sharpening the teeth and depth gauge in a single step. Ideal for occasional use For 1/4"-P-, 3/8"-P-, .325"-, 3/8"- and .404" saw chains, integrated file tolerance compensation (only from STIHL).

		3/8"	Ø 5.2 mm
1/4" P	Ø 3.2 mm	(cannot be used	with 3/8" Hexa)
Order number	5605 750 4306	Order number	5605 750 4305
1/4" and 3/8" P	Ø 4.0 mm	.404"	Ø 5.5 mm
Order number	5605 750 4303	Order number	0000 750 4300
.325"	Ø 4.8 mm		
Order number	5605 750 4304		

ACCESSORIES: REPLACEMENT ROUND FILE FOR 1/4"-P SAW CHAIN

Only for the 2-in-1 file holder for sharpening the 1/4"-P saw chain, not to be used for filing by hand, \emptyset 3.2 × 200 mm.

Order number 0000 893 6401

ACCESSORIES: REPLACEMENT FLAT FILE FOR THE DEPTH GAUGE

For the 2-in-1 file holder, for sharpening the depth gauge.

Order number **0814 252 3001**



FILE HOLDER WITH ROUND FILE

1/4" P	Ø 3.2 mm 5605 750 4300	
Order number	5605 /50 4300	
1/4" and 3/8" P	Ø 4.0 mm	
Order number	5605 750 4327	
.325"	Ø 4.8 mm	
Order number	5605 750 4328	
3/8"	Ø 5.2 mm	
Order number	5605 750 4329	
.404"	Ø 5.5 mm	
Order number	5605 750 4330	

SAW CHAIN ROUND FILES

For STIHL filing kits and file holder (without file handle).

1/4" P Order number	Ø 3.2 × 150 mm 5605 771 3206		
1/4" and 3/8" P	Ø 4.0 × 200 mm	.404"	Ø 5.5 × 200 mm
Order number	5605 772 4006	Order number	5605 772 5506
.325"	Ø 4.8 × 200 mm		Ø 3.5 × 200 mm
Order number	5605 772 4806	Order number	5605 772 3506
3/8"	Ø 5.2 × 200 mm		Ø 4.5 × 200 mm
Order number	5605 772 5206	Order number	5605 772 4506

TRIANGULAR SHARPENING FILE

For FG 2 and FG 3, for reworking the depth gauge and for scratcher-tooth circular saw blades.

Order number 0811 421 8971

FLAT FILE

For precise reworking of the depth gauge. 150 mm.

Order number 0814 252 3356

ACCESSORIES FOR HEXA

FOR EASY SHARPENING OF YOUR PROFESSIONAL SAW CHAIN

SHARPENING SET

Includes file holder with Hexa file. flat file and file gauge in a sturdy case.

HEXAGON FILE FOR HEXA

For Hexa saw chain (without file handle).

Ø 5.2 × 200 mm

5607 772 5201

3/8" Hexa

3/8" Hexa

3/8" Hexa

Order number

Order number

Order number 5607 007 1000



FL4 FILING GAUGE

For manual reworking of the depth gauge, made from hardened steel with special coating. Two settings for hard and soft wood. Both the groove and the bar's oil hole can be cleaned using the hook.

3/8" Hexa

Order number 0000 893 4009

For checking side- and top-plate cutting angle, tooth length and depth gauge setting, and cleaning the groove and oil hole in the guide bar.

3/8" Hexa

Order number 1110 893 4000



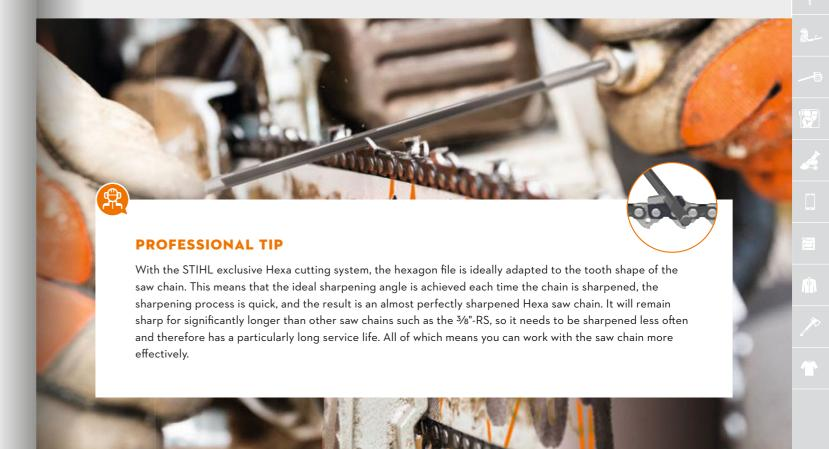


GRINDING WHEEL

For the STIHL universal sharpener.

→ The STIHL universal sharpener can be found on page 143.

5203 750 7018



FF 1 FILE HOLDER RANGE

Exclusive STIHL file holder guide. For accurate and easy file handling and proper chain sharpening. Ideal supplement to STIHL filing kits, minimal effort required, file not included

1/4" P	Ø 3.2 mm	.325"	Ø 4.8 mm
Order number	5614 000 7504	Order number	5614 000 7501
1/4", 3/8" P ^①	Ø 4.0 mm	3/8"	Ø 5.2 mm
Order number	5614 000 7503	Order number	5614 000 7500
3/8" P ^②	Ø 4.0 mm	.404"	Ø 5.5 mm
Order number	5614 000 7502	Order number	5614 000 7505

FG 2 FILING TOOL 34

Precision hand-filing tool made of metal. For workbench mounting, 🥥 without file handles and file.



Order number 5604 000 7501

ACCESSORIES: SCREW CLAMP

For workbench mounting, set of 2 needed.

Order number 5604 890 5800



FG 3 FILING TOOL®

Precision hand-filing tool made of metal. For attaching to the guide bar, without file handles and file.





FG 4 ROLLER FILING TOOL

Exclusive STIHL roller filing tool. Ideal for weekly precision sharpening. Compact, minimal effort required, with file tip for

1/4", 3/8" P ^①	Ø 4.0 mm	.325"	Ø 4.8 mm
Order number	5612 000 7503	Order number	5612 000 7501
3/8" P ^②	Ø 4.0 mm	3/8"	Ø 5.2 mm
Order number	5612 000 7502	Order number	5612 000 7500

adjusting the depth gauge setting, file not included.

FILE GAUGES

For manual reworking of the depth gauge, made from hardened steel with special coating. Two settings for hard and soft wood. Both the groove and the bar's oil hole can be cleaned using the hook.



FL1	1/4" P	FL4	³ / ₈ "
Order number	0000 893 4006	Order number	0000 893 4009
FL2	_{3/8} " p ^②	FL5	.404"
Order number	0000 893 4007	Order number	0000 893 4010
FL3 Order number	.325" 0000 893 4008		

For checking side- and top-plate cutting angle, tooth length and depth gauge setting, and cleaning the groove and oil hole in the guide bar.

ı" P	1/4", 3/8" P, .325" and 3/8"	
rder number 0000 893 4005	Order number	1110 893 4000

1106 893 4000 Order number

FILE HANDLES

Plastic handle. Suitable for round and Hexa files of 3.2 to 5.5 mm and all flat



Order number 0000 881 4504



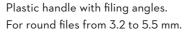
Wooden handle for all triangular, flat, round and Hexa files.



NEW For 3.2 mm files

Order number 0811 490 7862

For files from 4.0 to 5.5 mm Order number 0811 490 7860





Order number 0000 881 4500

FH3

softgrip handle. For flat files u p to 150 mm.



Order number 0000 881 4503

Soft handle with filing angles. For round files from 3.2 to 5.5 mm.



Order number 0000 881 4502



Tool for removing burrs from the guide bar. Ergonomically shaped plastic holder with flat file (100 × 22 mm) made of hardened tool steel.



Order number 5605 773 4400

ACCESSORIES: FLAT FILE



Order number 5605 773 4200

CHECK GAUGE

For measuring the pitch of the chain and sprocket, as well as the thickness of the drive link and groove width of the guide



Order number 0000 893 4105

For determining the degree of wear on chain sprockets. Regular checks and proactive replacement reduce wear on the cutting attachment.



Order number 0000 893 4101

MAINTENANCE SET FOR CUTTING **ATTACHMENTS**

Consists of check gauge 0000 893 4105 / 4101 and file gauge 1110 893 4000.



Order number 0000 007 1016

FILE ANGLE PLATE

Aid for filing the chain. Angle lines (25°/30°) for aligning the file, two magnetic clamps.



Order number 0000 750 9900

STORAGE CASE FOR SAW CHAINS

Durable, lightweight plastic box. Two separators.

18 × 12 × 4 cm Order number 0000 882 5900



STIHL USG BASIC UNIT

Universal filing tool for all STIHL saw chains and circular saw blades for FS models and hedge trimmer blades. Complete with swivel support for all STIHL Oilomatic saw chains and two shaped grinding wheels. Also suitable for sharpening STIHL Duro saw chains.



Order number 5203 200 0008

USG ACCESSORIES (NOT PICTURED)

Swivel head for scratcher-tooth saw chains ³ Order number **5203 750 1405**

Swivel head for hedge trimmer blade $^{\odot}$ Order number 5203 750 1400

Swivel head for FS circular saw blades ⁽⁵⁾ Order number 5203 750 2800

Foot tensioner

5203 007 1003 Order number

Diamond dressing attachment Order number 5203 890 4400

Diamond grinding wheel for 3/8" PD3, .325" RD3 and 3/8" RD3

Order number 5203 757 0906

Diamond grinding wheel for 3/8" RDR Order number 5203 757 0901

Grinding wheel for 3/8" Hexa Order number 5203 750 7018

FILING VICES

Lightweight and convenient design. Easy to drive into the wood and fix the guide bar, includes practical holster.



L 700

Large and heavy-duty design Can be easily driven into wood.



Order number 0000 881 0403















Order number

Entry-level model for the maintenance of shrubs and bushes in the garden. STIHL anti-vibration system, STIHL ElastoStart, single-sided cutting blades, integrated cut protection.

Bar length 45 cm 4228 011 2937 Order number Bar length 60 cm

4228 011 2938



HS 46

21.4 cm³ • 0.65 kW / 0.9 hp • 4.0 kg^①

Lightweight hedge trimmer, ideal for demanding applications in residential areas. STIHL anti-vibration system, master control lever, tool-free fuel cap, single-sided cutting blades, integrated cut protection.

Bar length 45 cm Order number 4242 011 2902

4242 011 2927



27.2 cm³ · 0.75 kW / 1.0 hp · 5.0 kg¹

Lightweight hedge trimmer, ideal for landscapers and tea farmers. Single-sided handle for ergonomic working and good cut control. High cutting quality and excellent cutting performance due to the single-sided cutting blade with upper and lower blade sharpened as well as tip sharpened. Aluminum catcher blade for the easy removal of plant cuttings. With tool-free fuel caps. Including hook for carrying strap.

4228 011 2943 Order number

C = Comfort version

E = STIHL ErgoStart

HEDGE TRIMMERS IN DETAIL



TECHNOLOGY

01 EC ELECTRONICS

In the AP-System, the electronic control unit recognises the respective load during use and actively influences the EC engine. This results in a consistent blade stroke, even while pruning very thick hedges, as well as always achieving the optimum power output.

02 STIHL ELECTRIC MOTOR (EC)

Alongside their impressive performance, the professional hedge trimmers in the AP-System have an EC engine with automatic switching of rotation direction. This makes it possible to release the cutter when necessary.

CONVENIENCE

- **03** ROTATING MULTI-FUNCTION HANDLE Can be easily moved into the optimum position for side and overhead cutting.
- **04** SOPHISTICATED BLADE GEOMETRY A sophisticated blade shape and specially coordinated trimming and cutting gears ensure the best performance.
- **05** LOOP HANDLE WITH INNER SWITCH Comfortable to hold and energy-sparing, particularly when working for extended periods.
- **06** SCREW-ON TIP PROTECTOR Protects the tip of the hedge trimmer blade from wear, and makes it easier to cut close to walls and the ground.



PETROL-DRIVEN

• Powerful tools with low weight and high cutting performance

• For park and landscape maintenance

• Delivers the perfect cut for thick hedges

• For use on large grounds

and ornamental trees

HEDGE TRIMMERS

Please note that not all products are equipped with the features presented here. Only the most important features are described on this page. For further explanations and information, see from page 482 and online at stihl.com.

1) Weight excluding fuel, fully assembled

HS 56 C-E

21.4 cm³ · 0.65 kW / 0.9 hp · 4.5 kg^①

For use in landscaping and horticulture. STIHL anti-vibration system, STIHL ErgoStart, master control lever, tool-free fuel cap, double-sided cutting blades, screw-on cut and tip protector.

Bar length

60 cm

4242 011 2947



HS 82 R

22.7 cm³ · **0.7** kW / 1.0 hp · from **5.3** kg^①

Professional tool with low blade speed for powerful cutting. A simplified start-up sequence for convenient starting. STIHL anti-vibration system, double-sided cutting blades in the pruning version, rotating multi-function handle, screw-on cut and tip protector, stop button.

Bar length Order number 60 cm 4237 011 2977

HS 82 RC-E

4237 011 2982



HS 82 T

22.7 cm³ · **0.7** kW / 1.0 hp · from **5.1** kg^①

Professional tool with high blade speed for fine cutting. A simplified start-up sequence for convenient starting. STIHL anti-vibration system, double-sided cutting blades in the trimming version, rotating multi-function handle, screw-on cut and tip protector, stop button.

Bar length Order number

60 cm

4237 011 2985



HS 87 R

22.7 cm³ · 0.7 kW / 1.0 hp · 5.5 kg^①

Professional power tool with single-sided cutting blades in the pruning version. A simplified start-up sequence for convenient starting. STIHL anti-vibration system, long-life air filter system, double-sided cutting blades, screw-on tip protector, stop button, low blade speed.

Bar length 75 cm 4237 011 2991



HS 87 T

22.7 cm³ • **0.7** kW / 1.0 hp • **5.2** kg ^①

Professional power tool with single-sided cutting blades in the trimming version. STIHL 2-MIX engine, STIHL anti-vibration system, long-life air filter system, double-sided cutting blades, screw-on tip protector, stop button.

4237 011 2995 Order number



APPROPRIATE FUELS AND LUBRICANTS

SEE FROM PAGE 404



formance, for trimming shrubs and hedges in your home's

spacing, integrated cut protection, screw-on tip protector,

Battery charging time 145 min / 210 min (80 % / 100 %).

50 cm

4511 011 3520

outdoor spaces. Single-sided cutting blade with 24 mm tooth

integrated lithium-ion battery (36 Wh) with charge-level indicator.

HSA 45

18 V • 2.3 kg^②

Bar length



A5III

HSA 30 excluding battery and charger, including shrub cutter

Bar length HA08 011 3500

HSA 30 set with AS 2 and AL 1 Bar length





10.8 V • 2.1 kg^①

A very light, ergonomic battery hedge trimmer with good cutting performance, for trimming shrubs and hedges in your home's outdoor spaces. 50 cm bar length. Laser-cut, diamond-ground blade with 24 mm tooth spacing, integrated cut protection, screw-on tip protector, replaceable AS 2 lithium-ion battery with charge-level indicator.

HSA 40 excluding battery and charger, including shrub cutter

Order number HA08 011 3520

HSA 40 set with 2 × AS 2 and AL 1 Bar length 50 cm



HSA 30

10.8 V • 2.0 kg^①

Ultralight, ergonomic battery hedge trimmer with good cutting performance, for trimming shrubs and hedges in your home's outdoor spaces. 45 cm bar length. Laser-cut, diamond-ground blade with 22 mm tooth spacing, integrated cut protection, screw-on tip protector, replaceable AS 2 lithium-ion battery with charge-level indicator.

Order number

Order number HA08 011 3506

A5III



HSA 40

Bar length

HA08 011 3526 Order number



BATTERY SHRUB

BATTERY HEDGE

• For domestic use as well as professional

• For hedge trimming in noise-sensitive

cemeteries, schools, etc.

• Easy and comfortable to use

• Excellent cutting performance

residential areas and in hospital gardens,

SHEARS AND

TRIMMERS

applications



trimmers and long-reach hedge trimmers. Available

① Weight excluding battery, including shrub cutter ② Weight including battery

HSA 26

10.8 V • 0.8 kg^①

a set or as a standalone tool.

1 × AS 2 lithium-ion battery, 28 Wh, 10.8 V

HSA 26 excluding battery, charger and carry bag, including shrub cutter and grass trimmer

20 cm

HA03 011 3500

HA03 011 3506

Included in the set:

Bar length Order number

Bar length

1 × AL 1 standard charger

HSA 26 set with AS 2 and AL 1

Compact battery shrub shears with shrub cutter for trimming

and maintaining smaller evergreen hedges and small-leaved

trimmer, also suitable for cutting lawn edges. Non-slip control

handle for perfect ergonomics, rapid, tool-free blade change,

and battery charge-level indicator so you can keep an eye on

the remaining battery capacity at all times. The AS 2 battery

works exclusively with the products in the AS-System and is

not compatible with the HSA 25. The HSA 26 is available in

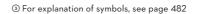
1 × shrub cutter, cutting length 20 cm, including blade scabbard

1 × grass trimmer, cutting width 12 cm, including blade scabbard

1 × black/ orange carry bag with eyelets for wall-mounting

ornamental trees. Shrub cutter with optimised STIHL cutter

geometry for an optimum cutting experience. With grass



AI III

A very light battery hedge trimmer with good cutting per-













NEW HSA 50

36 V • 2.9 kg^①

Lightweight and quiet battery hedge trimmer for trimming bushes, shrubs, and medium-sized hedges. Laser-cut, diamond-ground and hardened blades, teardrop-shaped blade geometry for perfect cuts and a healthy hedge. Comfortable and effortless work due to optimum power tool balance, ergonomically shaped control handle, loop handle with inner switch, and low weight. Screw-on blade tip protector to prevent wear when working near the ground or along walls.

HSA 50 excluding battery and charger Bar length

Order number 4521 011 3530

HSA 50 set with AK 10 and AL 101 50 cm

NEW **HSA 60**

36 V • 3.5 kg^①

Battery hedge trimmer with very powerful cutting performance for demanding applications, such as trimming bushes and tall hedges. Laser-cut, diamond-ground and hardened blades, teardrop-shaped blade geometry for perfect cuts and a healthy hedge. Effortless and ergonomic working thanks to optimal power tool balance, rotatable multi-function handle, loop handle with inner switch, and STIHL anti-vibration system. Anti-block system for easy change of the cutting blades' rotational direction in the event of blockages. EC engine for constant output and long service life. Screw-on blade tip protector to prevent wear when working near the ground or along walls.

HSA 60 excluding battery and charger Bar length 60 cm HA06 011 3500

HSA 60 set with AK 10 and AL 101 HA06 011 3510 Order number



Powerful universal hedge trimmer for use in noise-sensitive

34 mm tooth spacing for excellent cutting performance and

rapid work progress. Ergonomic, effortless working, even over

longer periods, thanks to optimal power tool balance, rotatable

EC engine for constant output and long service life. Screw-on

cut protection, blade tip protector for low-wear work close to

multi-function handle, loop handle and STIHL anti-vibration

system. Anti-block system for easy change of the cutting

blades' rotational direction in the event of blockages.

areas. Long-lasting sharpness, double-sided cutting blade with

NEW HSA 100 36 V • 3.7 kg^①





The rotatable multi-function handle enables precise and notably comfortable work when cutting to the side and at head height. You can rotate it 90° to the right or left depending on the application. This means an ergonomically favourable working position is always supported for every cut - even when working in several different directions. Joining our HSA 130 R, HSA 130 T and HSA 100 professional battery hedge trimmers, the HSA 60 battery hedge trimmer from the STIHL AK-System is equipped with a rotatable multifunction handle. Together with its low weight, optimum power tool balance, and STIHL anti-vibration system, it facilitates particularly low-fatigue work. Find out for yourself!

ERGONOMIC AND COMFORTABLE WORK -

THANKS TO A ROTATABLE MULTI-

FUNCTION HANDLE.

HSA 100 excluding battery and charger

HA07 011 3500 Order number

the ground or along walls.





① Weight excluding battery

Order number

② For explanation of symbols, see page 482

4521 011 3540



HSA 130 R (previously: HSA 94 R)

36 V \cdot from 4.1 kg $^{\circ}$



Extremely powerful and sturdy professional battery hedge trimmer with double-sided cutting blades in the pruning version. Low blade speed for powerful cuts. EC engine for constant output and long service life. Turning multi-function handle with three-setting stroke rate, ergonomic-operation loop handle with internal switch, friction-optimised blades and screw-on cut and tip protector. Battery operation with the aid of the AP holster with connecting cable and a carrying system, or an AR backpack battery (see page 45).

 ${f HSA}$ 130 ${f R}$ excluding battery and charger

Bar length 4869 011 3560 Order number

Bar length 75 cm Order number 4869 011 3561





HSA 130 T (previously: HSA 94 T)

36 V · from 3.9 kg^①

Extremely powerful and sturdy professional battery hedge trimmer with double-sided cutting blades in the trimming version. High blade speed for a particularly precise and clean cutting pattern. EC engine for constant output and long service life. Turning multi-function handle with three-setting stroke rate, ergonomic-operation loop handle with internal switch, friction-optimised blades and screw-on cut and tip protector. Battery operation with the aid of the AP holster with connecting cable and a carrying system, or an AR backpack battery (see page 45).

HSA 130 T excluding battery and charger

Bar length 60 cm Order number 4869 011 3566

75 cm Bar length Order number 4869 011 3567

R = Pruning T = Trimming

ELECTRIC HEDGE TRIMMERS

- For trimming hedges and bushes in domestic outdoor areas
- Easy to handle
- Especially light and quiet





HSE 42

230 V • 420 W • 3.0 kg^②

Ideal for trimming and cutting twigs and thin branches. Integrated cut protection, screw-on tip protector, mechanical blade brake, single-sided cutting blades, cable strain relief with lock.

45 cm 4818 011 3500 Order number



HSE 52

230 V • 460 W • 3.1 kg ³

Ideal for trimming and cutting twigs and thin branches. Integrated cut protection, screw-on tip protector, mechanical blade brake, single-sided cutting blades, cable strain relief with lock, tip protection on blade end.

Bar length 50 cm 4818 011 3501 Order number



HSE 61

230 V • 500 W • from 3.9 kg²

With 5-position turning handle for flexible, easy cutting. Integrated cut protection, screw-on tip protector, shaft extension, single-sided cutting blades, low vibration, cable strain relief.

Bar length 60 cm Order number 4812 011 3560



HSE 71

230 V • 600 W • from 4.1 kg ^②

Suitable for tough branches. Integrated cut protection, screw-on tip protector, shaft extension, single-sided cutting blades, 5-position rotary handle, minimum vibration, cable strain relief.

Bar length 60 cm Order number 4812 011 3576 Bar length 70 cm 4812 011 3577 Order number



HSE 81

230 V • 650 W • from 4.1 kg ^②

Ideal for hedges with thicker branches. Integrated cut and tip protector, shaft extension, double-sided cutting blades with wide tooth spacing, 5-position rotary handle, minimum vibration, cable strain relief.

Bar length Order number	50 cm 4812 011 3582	
Bar length Order number	60 cm 4812 011 3583	
Bar length Order number	70 cm 4812 011 3584	



② Weight excluding cable

3 For explanation of symbols, see page 482







- Handy helpers to lighten your workload
- Service kits for simple standard maintenance
- Tip protectors and catcher plate
- "Adjustable blade position" conversion kits





SERVICE KITS

Tackle your own straightforward maintenance work with the Service Kits for STIHL petrol-driven hedge trimmers: each kit contains a spark plug, fuel filter, and fleece filter. With proactive, regular standard maintenance, you can protect your power tool against dirt and damage while also increasing its service life. The only additional maintenance implement you need is the combination socket tool supplied with your STIHL hedge trimmer.

Service Kit 25 for	r HS 45
Order number	4140 007 4101

Service Kit 34 for HS 82 Order number 4237 007 4100

Service Kit 46 for the HS 45 (with STIHL 2-MIX engine) Order number 4140 007 4102

NEW Service Kit 48 for FS 23, FS 24, FS 25, FS 26, FS 94, HL 91, HL 94

Order number 4149 007 4102



CARRY BAG

Lightweight, durable bag for transport and storage of all STIHL KombiEngines with a loop handle, and the FS-KM or HL-KM KombiTools. Also ideal for the KMA 80 R, KMA 120 R, KMA 135 R, HSA 50, HSA 60, HSA 100, HLA 56, BGA 57, BGA 60, BGA 86 and BGA 100 battery power tools, each with one battery and charger. The contents shown are not included with the bag.

Order number 0000 881 0507



"ADJUSTABLE BLADE POSITION" **CONVERSION KITS**

Kit for adjusting the position of the blades after blades become worn.

Blade position kit, adjustable, 60 cm

For HS 82 R and HSA 130 R Order number 4237 007 1008

For HS 82 T and HSA 130 T Order number 4237 007 1001

Blade position kit, adjustable, 75 cm

For HS 82 R and HSA 130 R

Order number 4237 007 1009

For HS 82 T and HSA 130 T

Order number 4237 007 1002



For catching and removing cuttings. For a 50 cm cutting length, can be fitted tool-free on both sides.

For HSA 50, HSA 56, HSA 66, HSA 86, all HSE models, HLA 56, HLA 66 and HLA 86

Order number 4859 740 3300



MULTIPURPOSE GREASE

Multi-purpose grease for all STIHL hedge trimmer and electric chainsaw gear systems. Available in 40 g, 80 g and 225 g tub sizes.



TELESCOPIC SHAFT

Facilitates ergonomic working in an upright position with the HSA 26. Easy and rapid connection with the HSA 26 well as easy changeover of the AS battery in the handle. Telescopic adjustment on an infinitely variable basis, from 95-110 cm, working angle that can be adjusted through 125°, smooth-running rollers, softgrip handle. The telescopic shaft only fits the HSA 26 and is not compatible with the GTA 26 or the HSA 25.

For HSA 26

Order number HA03 710 7100



TIP PROTECTORS

Prevents the end of the cutter bar from getting damaged while working close to walls and the ground.

For HS 56 C-E, HS 82 T, and HSA 130 T

Order number 4237 792 9006

SUPERCLEAN

For HS 82 R and HSA 130 R Order number 4237 790 9802





Loosens resin and dirt from hedge trimmer blades and also acts as corrosion protection and lubricant. Available in a 50 ml and 300 ml spray can.

⋖	
ŋ	
Z	
⋝	
4	











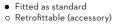








		Order number	Bar length (cm)	Displacement (cm³)	Power output (kW / hp)	Rated voltage (V)	Power consumption (W)	Weight (kg)	Sound pressure level $^{\odot}$ (dB(A	Sound power level $^{\odot}$ (dB(A))	Vibration level, left/right $^{\odot}$ (r	ı	ı	STIHL engine (2-MIX/4-MIX STIHL battery system	Total length (cm)	Stroke rate (rpm)	Tooth spacing (mm)	STIHL anti-vibration system	STIHL ElastoStart	STIHL ErgoStart	Rotating multi-function hand
PETROL-DRIVEN HEDGE	TRIMMER																				
HS 45		4228 011 2937	45	27.2	0.75 / 1.0	-	-	4.7 ^③	97	106	10.0/9.0			2-MIX	95	4,030	30	•	•	-	
HS 45		4228 011 2938	60	27.2	0.75 / 1.0	-	-	5.0③	97	106	10.0/9.0			2-MIX	110	4,030	30	•	•	-	
HS 46		4242 011 2902	45	21.4	0.65/0.9			4.0③	95	106	4.5 / 4.9			2-MIX	89	3,600	30	•	-	-	-
HS 46 C-E		4242 011 2927	55	21.4	0.65/0.9			4.3 ^③	95	106	4.5 / 4.9			2-MIX	100	3,600	30	•	-	•	
HS 52		4228 011 2943	60	27.2	0.75 / 1.0	-		5.0 ^③	100	109	13.5/13.3			2-MIX	106	4,000	34	-	-	-	-
HS 56 C-E		4242 011 2947	60	21.4	0.65/0.9	-	-	4.5 ^③	95	106	4.7 / 5.5			2-MIX	104	3,600	34	•	-	•	-
HS 82 R		4237 011 2977	60	22.7	0.7 /1.0	-	-	5.3 ^③	94	106	2.7 / 3.1			2-MIX	120	3,200	38	•	-	-	•
HS 82 RC-E		4237 011 2982	60	22.7	0.7 /1.0	-	-	5.3 ^③	94	106	2.5 / 2.9			2-MIX	120	3,200	38	•	-	•	•
HS 82 T		4237 011 2985	60	22.7	0.7 /1.0	-	-	5.1 ^③	95	106	2.7 / 2.1			2-MIX	121	5,100	30	•	-	-	•
HS 87 R		4237 011 2991	75	22.7	0.7 /1.0	-	-	5.5 ^③	96	106	3.1/3.0			2-MIX	135	3,200	38	•	-	-	
HS 87 T	100	4237 011 2995	75	22.7	0.7 / 1.0	-	-	5.2 ^③	97	107	2.6 / 2.6	_		2-MIX	135	5,100	30	•	-	-	-
BATTERY HEDGE TRIMME	:KS	11407 011 7500	20			10.0		0.8	40	90	-/1.0 [®]	_	•	2.24	FO	2 200	10				
HSA 26 HSA 26 SET with AS 2 + AL 10		HA03 011 3500 HA03 011 3506	20	-	-	10.8		1.0 ^⑤	69	80	-/1.0 [®]			AS-System AS-System	50	2,200	19	-	-	-	
HSA 30	NEW	HA08 011 3500	45	_	-	10.8	_	2.0 ⑦	82	90	1.9/1.4			AS-System	89	2,800	22	_	_	_	_
HSA 30 SET with AS 2 + AL 1	NEW	HA08 011 3506	45	-	-	10.8	-	2.2 [®]	82	90	1.9/1.4			AS-System	89	2,800	22	-	-	-	-
HSA 40	NEW	HA08 011 3520	50	-	-	10.8	-	2.1 ^⑦	82	90	1.9/1.4			AS-System	94	2,800	24	-	-	-	-
HSA 40 SET with 2 × AS 2 + AL 1	NEW	HA08 011 3526	50	-	-	10.8	-	2.3®	82	90	1.9/1.4			AS-System	94	2,800	24	-	-	-	-
HSA 45		4511 011 3520	50	-	-	18	-	2.3 [©]	75	83	1.4/1.5			Al-Line	91	2,500	24	-	-	-	-
HSA 50	NEW	4521 011 3530	50	-	-	36	-	2.9 ^⑦	78	89	2.0 / 1.6			AK-System	101	2,800	30	-	-	-	-
HSA 50 SET with AK 10 + AL 101	NEW	4521 011 3540	50	-	-	36	-	3.7®	78	89	2.0/1.6			AK-System	101	2,800	30	-	-	-	-
HSA 60	NEW	HA06 011 3500	60	-	-	36	-	3.5 ^⑦	77	85	1.5/1.0			AK-System	117	3,000	34	•	-	-	•
HSA 60 SET with AK 10 + AL 101	NEW	HA06 011 3510	60	-	-	36	-	4.3 [®]	77	85	1.5 / 1.0			AK-System	117	3,000	34	•	-	-	•
HSA 100	NEW	HA07 011 3500	60	-	-	36	-	3.7 ^⑦	76	84	1.0/0.8			AP-System	116	3,000	34	•	-	-	•
HSA 130 R		4869 011 3560	60	-	-	36	-	4.1 7	83	94	3.5 / 2.7			AP-System	117	2,800/3,000/3,200 [®]	38	-	-	-	•
HSA 130 R		4869 011 3561	75	-	-	36	-	4.4 ^⑦	84	95	3.6 / 2.8			AP-System	132	2,800/3,000/3,200 [®]	38	-	-	-	•
HSA 130 T		4869 011 3566	60	-	-	36	-	3.9 ^⑦	84	95	3.0 / 2.8			AP-System	118	4,400/4,700/5,000 [®]	30	-	-	-	•
HSA 130 T		4869 011 3567	75	-	-	36	-	4.1 ^⑦	85	96	2.5 / 2.9			AP-System	130	4,400/4,700/5,000 [®]	30	-	-	-	•
ELECTRIC HEDGE TRIMM	ERS																				
HSE 42		4818 011 3520	45	-	-	230	420	3.0 [®]	84	95	3.1 / 1.5			-	92	3,400	21	-	-	-	-
HSE 52		4818 011 3530	50	-	-	230	460	3.1 [®]	84	95	3.1 / 1.5			-	101	3,400	23	-	-	-	-
HSE 61		4812 011 3560	60	-	-	230	500	4.1 [®]	85	96	5.3 / 3.3			-	121	3,200	29	-	-	-	•
HSE 71		4812 011 3576	60	-	-	230	600	4.1 10	88	99	3.8 / 2.6			-	123	2,600	36	-	-	-	•
HSE 71		4812 011 3577	70	-	-	230	600	4.2 [®]	88	99	3.8 / 2.6			-	133	2,600	36	-	-	-	•
HSE 81		4812 011 3582	50	-	-	230	650	4.1 [®]	88	99	3.2 / 2.1			-	113	2,600	36	-	-	-	•
HSE 81		4812 011 3583	60	-	-	230	650	4.2 [®]	88	99	3.5 / 2.5			-	123	2,600	36	-	-	-	•
HSE 81		4812 011 3584	70	-	_	230	650	4.4 [®]	88	99	3.5 / 2.5				133	2,600	36	-	-	-	•



C = Comfort version E = STIHL ErgoStart

R = Pruning T = Trimming

① K-factor in accordance with Directive 2006/42/EC = 2.0 dB(A) ② K-factor in accordance with Directive $2006/42/EC = 2 m/s^2$ ③ Weight excluding fuel, fully assembled

Weight excluding battery, including shrub cutter
 Weight including battery and shrub cutter, but excluding charger
 Weight including battery

Weight excluding battery
 Weight including battery, excluding charger
 Weight excluding cable

1/15°

LONG-REACH HEDGE TRIMMERS IN DETAIL



TECHNOLOGY

01 BLADE SYSTEM

Friction-optimised smooth-running universal blades increase battery runtime by more than 20% compared to traditional blades and, when teamed with battery drive, ensure very good cutting performance during trimming and pruning.

02 METAL MESH AIR FILTER

The metal mesh air filter that is easy to clean from the outside ensures optimum engine cooling, protects the interior of the engine casing against dirt in the long term, and thereby maintains a long service life.

CONVENIENCE

03 MAGNESIUM TRANSMISSION

The lightweight magnesium transmission with cutter bar can be adjusted tool-free through 145°, for head-height, lateral and ground-level cutting.

- **04** CONTROL HANDLE WITH SPEED ADJUSTMENT The intuitive control handle with three-setting speed adjustment and LED display ensures ergonomic use.
- **05** BATTERY SLOT IN THE POWER TOOL STIHL AP batteries can be inserted directly into the engine housing. This makes your work even more mobile and enables the user to benefit from the good balance of the long-reach hedge trimmer, as well as maximum freedom while working.



CAN BE USED IN THE RAIN STIHL battery power tools with this symbol

IPX4 have passed extensive tests based on the IPX4 standard, and can therefore also be used without restriction in rainy conditions.

LONG-REACH HEDGE TRIMMER AND ACCESSORIES

- Petrol-driven, battery and electric models for professional applications in landscape maintenance as well as demanding domestic applications
- Available in short or long shaft versions
- For particularly wide, high or long hedges right down to ground level, and shrubs around the outside of the home.

HL 91 KC-E

24.1 cm³ · **0.9** kW / 1.2 hp · **5.8** kg^①

Optimised for professional cutting of clipped hedges and topiary. Extra-short shaft and reducedweight transmission made of die-cast magnesium, with STIHL ErgoStart, cutter bar adjustable by 130°. Total length 168 cm.



	60 cm		
r	4243 200 0019		

HL 94 C-E

24.1 cm³ · 0.9 kW/1.2 hp · **6.2 kg**^①

For professional work on tall hedges and use close to the ground. Reduced-weight transmission, with STIHL ECOSPEED for speed control when working for long periods in noise-sensitive areas, STIHL ErgoStart, cutter bar adjustable by 145°. Total length 242 cm.

Bar length Order number

60 cm 4243 200 0024

Additional versions:

HI 94 KC-F (without loop handle

60 cm

4243 200 0016



Bar length

Order numbe

APPROPRIATE FUELS AND LUBRICANTS

SFF FROM PAGE 404

C = Comfort version

E = STIHL ErgoStart

K = Short shaft

Please note that not all products are equipped with the features presented here. Only the most important features are described on this page. For further explanations and information, see from page 482 and online at stihl.com.

1) Weight excluding fuel, fully assembled

36 V ⋅ 3.8 kg^①

135°

ACCESSORIES:

HLA SHAFT **EXTENSION**

PROTECTIVE

See page 165

HARNESS

FOOT

Lightweight battery long-reach hedge trimmer for cutting taller hedges and shrubs in your home garden. Single-sided cutter blade in a teardrop shape, variably adjusted blade angle from -45° to +90°, detachable shaft for easy transport. Carrying length 115 cm, total length 210 cm.



HLA 56 excluding battery and charger

45 cm

HA01 011 2900

HLA 56 set with AK 20 and AL 101

Bar length

Order number

Bar length 45 cm Order number HA01 200 0011

HLA 56 set with 2 × AK 20 and AL 101 45 cm Bar length Order number HA01 200 0008

HLA 66



Lightweight battery long-reach hedge trimmer for pruning hedges and shrubs as well as plants close to the ground. The cutter bar can be adjusted through 115° without the use of tools, for head-height, side, and ground-level cutting. Double-sided cutting blade for a clean cutting pattern. Constant blade stroke and work progress under load. Loop handle, infinitely variable speed control, and intuitive control handle. Transport length with cutter bar folded up 125 cm; total length 205 cm.

ACCESSORIES: PROTECTIVE **FOOT**

See page 165

ACCESSORIES:

PROTECTIVE

See page 165

HLA 66 excluding battery and charger Bar length 50 cm Order number 4859 011 2910

HLA 86 36 V ⋅ 4.8 kg^①





Battery long-reach hedge trimmer with significant range for professional use. Particularly well-suited for pruning tall hedges and shrubs as well as cutting back plants close to the ground. Ergonomic work due to a stable square-cut telescopic shaft. Both the shaft length and cutter bar can be adjusted tool-free. The cutter bar can be pivoted through 115° for head-height, side, and ground-level cutting. Double-sided cutting plate for a clean cutting pattern, infinitely variable speed control, and intuitive control handle. Transport length with cutter bar folded up 180 cm; total length 260-330 cm.

HLA 86 excluding battery and charger Bar length 50 cm 4859 011 2930 Order number

HLA 135 36 V ⋅ 5.4 kg^①



145°

See page 165

The most powerful battery longreach hedge trimmer in the STIHL range, for professional use in noise-sensitive areas. For cutting shrubs and bushes as well as plants near the ground, and the whole spectrum from trimming to pruning. The cutter bar can be adjusted through 145° without the use of tools, for head-height, side, and ground-level cutting. Double-sided cutting blade for a clean cutting pattern. Intuitive control handle with an LED display. ACCESSORIES: PROTECTIVE Total length 249 cm. FOOT

HLA 135 excluding battery and charge 60 cm Bar length HA04 200 0001 Order number

HLA 135 K (without loop handle), excluding battery and charger

HA04 200 0006 60 cm

HLE 71

230 V · 600 W · 5.9 kg³

Perfect for trimming tall and wide hedges in noise-sensitive areas. 125° adjustable cutter bar, double-sided cutting blade, softgrip handle, carrying position, overload protection, cable strain relief, total length 254 cm.



4813 011 2908

Bar length 50 cm 4813 011 2909 Order number

50 cm

K = Short shaft

Weight excluding battery

② Weight excluding cable 3 For explanation of symbols, see page 482

BRACKET FOR PROFESSIONAL TELESCOPIC SHAFT

For outstanding ergonomic design in combination with a shoulder strap or the RTS harness. The tool is easy to attach and quick to release. Already included in delivery with the HT 135 and HTA 135.

For HT 135, HTA 86, HTA 135, HTA 160 and HLA 86 Order number 0000 790 8600

CATCHER PLATE FOR CUTTING BLADES

For catching and removing cuttings. For a 50 cm cutting length, can be fitted tool-free on both sides.

For HSA 50, HSA 56, HSA 66, HSA 86, all HSE models, HLA 56, HLA 66 and HLA 86

Order number 4859 740 3300



For prolonged use. Can be adjusted to the user's size, and

enables effortless and ergonomic work. For pole pruners,

KombiEngines with HT-KM or HL-KM 145° and long-reach

hedge trimmers. Cannot be used with HL 94 KC-E and

0000 790 4400

SERVICE KITS

Tackle your own straightforward maintenance work with the Service Kits for STIHL petrol-driven long-reach hedge trimmers: each kit contains a spark plug, fuel filter, and fleece filter. With proactive, regular standard maintenance, you can protect your power tool against dirt and damage while also increasing its service life. The only additional maintenance implement you need is the combination socket tool supplied with your STIHL long-reach hedge trimmer.

Service Kit 29 for FS 87, FS 90, FS 100, FT 100, HL 90, HL 95, HL 100, HT 100, HT 101, KM 90, KM 100

Order number 4180 007 4101

NEW Service Kit 48 for FS 23, FS 24, FS 25, FS 26, FS 94, HL 91, HL 94

Order number 4149 007 4102

For protecting the power tool and battery from direct contact with the

For HTA 66, HTA 86, HLA 66 and HLA 86 Order number 4857 007 1001

PROTECTIVE FEET

HLE 71 K.

Order number

ground.

For protecting the power tool and battery from direct contact with the ground. Already included in delivery with the HTA 135, HTA 150 and HTA 160.



For HLA 135, HTA 135, HTA 150, HTA 160 and KMA 135 R

For protecting the power tool and battery from direct contact with the ground.

For HLA 56 and HTA 50



CARRY BAG

Lightweight, durable bag for transport and storage of all STIHL KombiEngines with a loop handle, and the FS-KM or HL-KM KombiTools. Also ideal for the KMA 80 R. KMA 120 R, KMA 135 R, HSA 50, HSA 60, HSA 100, HLA 56, BGA 57, BGA 60, BGA 86 and BGA 100 battery power tools, each with one battery and charger. The contents shown are not included with the bag.

Order number 0000 881 0507

TIP PROTECTORS

Prevents the end of the cutter bar from getting damaged while working close to walls and the ground (not suitable for HLA).

For HLE 71 Order number 4230 007 1005

For HL 91 and HL 94

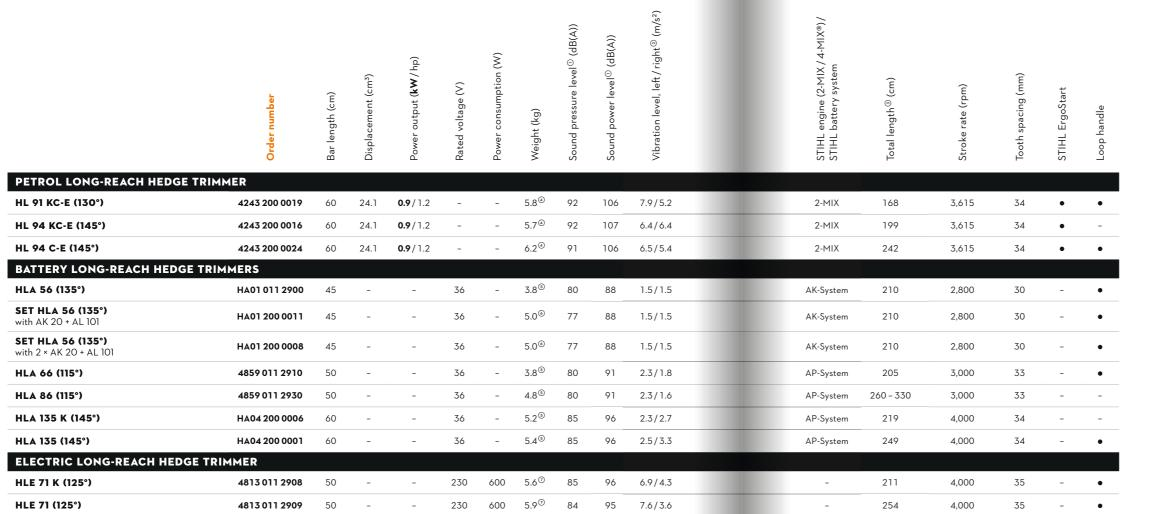
4237 792 9006 Order number



For simple extension of reach by 50 cm. Made from aluminium. Weight: 500 g.

For HLA 56

HA01 820 5000 Order number



• Fitted as standard o Retrofittable (accessory)

C = Comfort version

E = STIHL ErgoStart K = Short shaft

① K-factor in accordance with Directive 2006 / 42 / EC = 2.0 dB(A) ② K-factor in accordance with Directive 2006 / 42 / EC = 2 m/s²

3 With blade cutting attachment

4 Weight excluding fuel, fully assembled Weight excluding battery

Weight including battery, excluding charger

Weight excluding cable













KOMBISYSTEM IN DETAIL

Please note that not all products are equipped with the features presented

here. Only the most important features are described on this page. For further explanations and information, see from page 482 and online at stihl.com.

KOMBISYSTEM AND MULTISYSTEM

01 CHOOSE FROM ONE OF TEN POWERFUL KOMBIENGINES



KOMBIENGINES, KOMBITOOLS, **ACCESSORIES AND PARTS**

- For maintenance around the home and garden as well as in larger areas
- Powerful KombiEngines
- Practical KombiTools for different tasks
- Switch between tools in no time
- An extensive range of accessories



KM 56 RC-E

27.2 cm³ • **0.8** kW / 1.1 hp • **4.3** kg^③

For use in the garden and outdoor domestic areas. STIHL ErgoStart, loop handle with barrier bar, harness, STIHL 2-MIX engine.

Order number 4144 200 0016

25.4 cm³ • **0.95** kW / 1.3 hp • **3.5** kg^③

Powerful KombiEngine with lots of

engine power. STIHL ElastoStart,

KM 91 R

28.4 cm³ · 0.95 kW / 1.3 hp · 4.4 kg³

For professional applications. Simplified start-up sequence for convenient starting, a larger fuel tank for increase runtime, paper air filter, loop handle, STIHL 4-MIX® engine.

Order number 4180 011 5317



KM 94 RC-E

24.1 cm³ • **0.9** kW / 1.2 hp • **4.0** kg ^③

For professional applications. STIHL ErgoStart, STIHL ECOSPEED part throttle function, loop handle with barrier bar, harness, STIHL 2-MIX engine, stop button.

Order number 4149 200 0089

KM 85 R

loop handle.

Order number 4137 200 0010

C = Comfort version E = STIHL ErgoStart

R = Loop handle

3 Weight excluding fuel and without KombiTool



 $\ensuremath{\mathfrak{D}}$ The KM 56 RC-E cannot be used with the RG-KM rotary cutting head

 $\ensuremath{\textcircled{2}}$ The KM 131 R and KMA 135 R cannot be used with the FSB-KM brushcutter

KOMBISYSTEM AND MULTISYSTEM

For professional applications. Simplified start-up sequence for convenient starting, stop button, a larger fuel tank for increased runtime, paper air filter, loop handle with barrier bar, STIHL 4-MIX® engine.



Order number 4180 200 0562

KM 131 R

36.3 cm³ · 1.4 kW / 1.9 hp · 4.4 kg^①

For professional applications requiring high performance. Simplified startup sequence for convenient starting, stop button, a larger fuel tank for increased runtime, paper air filter, loop handle with barrier bar, STIHL 4-MIX® engine. The KM 131 R cannot be used with the FSB-KM brushcutter.



Order number 4180 200 0589

NEW

KM 235 R

36.3 cm³ • **1.55** kW / 2.1 KM • **5.7** kg^①

Very powerful KombiEngine for professional applications. Versatile use due to wide range of STIHL KombiTools. Simplified start-up sequence for convenient starting thanks to automatic decompression and manual fuel pump. With loop handle, STIHL anti-vibration system and STIHL 2-MIX® engine.



Order number 4151 011 5303

NEW

KM 235

36.3 cm³ · 1.55 kW / 2.1 hp · 6.0 kg^①

Very powerful KombiEngine for professional applications. Versatile use due to wide range of STIHL KombiTools. Simplified start-up sequence for convenient starting thanks to automatic decompression and manual fuel pump. Comfortable work thanks to the single-handed multi-function handle and STIHL anti-vibration system. STIHL 2-MIX® engine.

Order number 4151 011 5302



NEW

KMA 80 R

36 V \cdot 1.0 kW $^{\odot}$ \cdot 3.1 kg $^{\odot}$

Lightweight battery KombiEngine with high torque for energy-efficient, low-noise working. Versatile use due to wide range of STIHL KombiTools. AK battery slot in the power tool, brushless EC motor, speed control and two power settings (Eco and Max), loop handle with tool-free handle adjustment. Barrier bar can be easily mounted or detached. Side gearshift lock, rotating suspension eyelet The KMA 80 R cannot be used with the FSB-KM brushcutter.

KMA 80 R excluding battery and charger FA08 011 6800



KMA 120 R

36 V • 1.0 kW² • 3.5 kg³

Powerful, lightweight battery Kombi-Engine with high torque for energyefficient, low-noise working. Versatile use due to wide range of STIHL KombiTools. AP battery slot in the power tool, brushless EC motor, speed control and two power settings (Eco and Max), loop handle with toolfree handle adjustment. Barrier bar can be easily mounted or detached. Side gearshift lock, rotating suspension eyelet The KMA 120 R cannot be used with the FSB-KM brushcutter.

KMA 120 R excluding battery and charger Order number FA08 011 6820









Robust and powerful battery Kombi-Engine with an AP battery slot in the power tool. For working in noisesensitive environments. The wide range of STIHL KombiTools means they offer versatile use. Single-handed multi-function handle with speed control and LED display, loop handle with barrier bar, air filter for a long service life. The KMA 135 R cannot be used with the FSB-KM brushcutter.

KMA 135 R excluding battery and charger Order number FA02 011 6800



R = Loop handle

- Weight excluding fuel and without KombiTool ② Further comparison values for petrol-driven KombiEngines are available on page 172
- $\ensuremath{\mathfrak{D}}$ Weight excluding battery and Kombi Tool
- $\ensuremath{\textcircled{4}}$ Ear protection must be worn when using the BG-KM blower
- ⑤ For explanation of symbols, see page 482





1,0[©]/- 1,2 36 3.4[©] 91 104 5.0/3.7 AP-System 15 68 812 96 - - • •

PETROL KOM	BIENGIN	IES																	
KM 56 RC-E		4144 200 0016	27.2	0.8/1.1	-	-	4.3 [©]	96	109	8.5 / 8.2	2-MIX	16	71	845	84	•	-	•	•
KM 85 R		4137 200 0010	25.4	0.95 / 1.3			4.0 [©]	97	108	8.5 / 8.2	-	16	71	845	90	-	-	•	•
KM 91 R		4180 011 5317	28.4	0.95 / 1.3			4.4 [©]	99	110	6.3 / 5.4	4-MIX®	16	71	845	92	-	•	•	•
KM 94 RC-E		4149 200 0089	24.1	0.9 /1.2	-	-	4.0 [©]	95	109	8.2 / 6.9	2-MIX	16	71	845	90	•	-	•	•
KM 111 R		4180 200 0562	31.4	1.05 /1.4	-	-	4.4 [©]	99	109	7.2 / 6.4	4-MIX®	18	74	885	94	-	•	•	•
KM 131 R		4180 200 0589	36.3	1.4 /1.9	-	-	4.4 [©]	101	110	6.1 / 6.5	4-MIX®	21	81	965	94	-	•	•	•
KM 235 R	NEW	4151 011 5303	36.3	1.55 / 2.1	-	-	5.7 [©]	102	112	9.0/9.4	2-MIX®	20.2	79.5	945	94	-	-	•	•
KM 235	NEW	4151 011 5302	36.3	1.55 / 2.1	-	-	6.0	102	112	9.0/9.4	2-MIX®	20.2	79.5	945	94	-	-	-	•
BATTERY KON	1BIENGI	NES																	
KMA 80 R	NEW	FA08 011 6800	-	0,8 [®] /-	1,0	36	3.1 ^⑦	90	102	5.0/3.2	AK-Systen	n 15	57	815	92	-	-	•	•
KMA 120 R	NEW	FA08 011 6820	-	0,8 [®] /-	1,0	36	3.5 ^⑦	90	102	5.0/3.1	AP-Systen	n 15	57	815	96	-	-	•	•

• Fitted as standard

KMA 135 R

o Retrofittable (accessory)

R = Loop handle

C = Comfort version E = STIHL ErgoStart

FA02 011 6800

① K-factor in accordance with Directive 2006/42/EC = 2.0 dB(A)

② Maximum values for KombiTools that can be used

 $\ \, \mbox{(3)}$ K-factor in accordance with Directive 2006/42/EC = 2 m/s² 4 Power given in Newton (N) for comparison of blower outputs

FS-KM BRUSHCUTTER®

Ideal for clearing along walls or fences, under hedges or along paths. AutoCut C 26-2 mowing head

Order number 4180 200 0687



BF-KM PICK TINE® soil.

For aerating and cultivating



Order number 4601 740 5000

FS-KM BRUSHCUTTER®

Ideal for lawn areas with tough grass. GrassCut 230-2 grasscutting blade.



Order number 4180 200 0475

FSB-KM BRUSHCUTTER®

Ideal for trimming in restricted spaces. AutoCut C 6-2 mowing head, curved shaft. Not approved for KM 131 R, KMA 130 R and KMA 135 R KombiEngines.



Order number 4137 740 5008

FCB-KM EDGE TRIMMER[®]

For precise lawn edging along paths, driveways and flowerbeds. Adjustable working depth.



Order number 4180 740 5002

ACCESSORIES: EDGE TRIMMER BLADE (SPARE BLADE)

20 cm Length Order number 4133 713 4101



HT-KM POLE PRUNERS®

Cuts high branches with precision. Compact design with an integrated direction guide, 1/4" PM3 saw chain.



Order number 4182 200 0212

BG-KM BLOWER[®]

Clears paths and open spaces of leaves and grass cuttings. High blowing force.



Order number 4606 740 5000

ACCESSORIES: CURVED FLAT NOZZLE



KW-KM POWER SWEEPER®

With rubber paddles, ideal for sweeping footpaths and roads.



Order number 4601 740 4904

KB-KM BRISTLE BRUSH®

Removes dirt from the deepest grooves and furrows. Fixed bristles, brushes rotate in opposite directions.

Order number 4601 740 4905



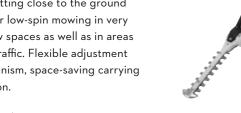
 $\ensuremath{\textcircled{\sc 0}}$ Weight excluding fuel and without Kombi Tool

② Weight excluding battery and KombiTool $\begin{tabular}{ll} \hline \end{tabular}$ Mechanical output as a comparative value for petrol-driven KombiEngines Approved for all KombiEngines

10 Only suitable for KombiEngines with loop handle (R)

FH-KM 145° SCRUB CUTTER[®]

For cutting close to the ground and for low-spin mowing in very narrow spaces as well as in areas near traffic. Flexible adjustment mechanism, space-saving carrying position.



Order number 4243 740 5006

HL-KM 145° LONG-REACH HEDGE TRIMMER[®]

For demanding work on tall hedges and use close to the ground. The adjustment mechanism can be adjusted in increments, spacesaving carrying position.

60 cm

4243 740 5008

Bar length	50 cm
Order number	4243 740 5003

Bar length Order number

HL-KM 0° LONG-REACH HEDGE TRIMMER[®]

Ideal for shaping high and wide hedges.

4243 740 5000

RG-KM ROTARY CUTTING HEAD²



For effective and low-spin removal of weeds and grass from a range of surfaces such as gravel, asphalt, and paved areas.

For KM 91 R, KM 94 R, KM 111 R, KM 131 R, and KMA 135 R Order number 4180 740 5006

ACCESSORIES: MAINTENANCE SET FOR RG-KM

Includes two replacement blades and one rider plate.

Order number 4180 007 4100

			F >	<i>></i> 10	2 0	ш	<i>Z</i> >	4 >	ш	_	_	ш	0)	0) 6	Z 0
KOMBITOOLS															
FS-KM ^①	4180 200 0687	1.2 ^③	94	-	420	-	-	-	-	-	-	-	-	-	-
FS-KM ^①	4180 200 0475	1.2 ^③	94	-	420	-	-	-	-	-	-	-	-	-	-
FSB-KM ^②	4137 740 5008	0.7 ^③	77	-	420	-	-	-	-	-	-	-	-	-	-
FCB-KM ²	4180 740 5002	2.3	92	-	-	-	-	-	-	-	-	-	-	-	
BF-KM ^①	4601 740 5000	4.1 ^⑦	100	220	-	-	-	-	-	-	-	-	-	-	2,800
HT-KM ^②	4182 200 0212	1.6 [@]	126 ^⑤	-	-	-	-	-	-	-	-	30	1/4"	PM3	-
BG-KM [⊕]	4606 740 5000	1.8	89	154	-	16	59	845	-	-	-	-	-	-	-
KW-KM ²	4601 740 4904	7.4 ^⑦	125	600	-	-	-	-	-	-	-	-	-	-	2,800
KB-KM ^②	4601 740 4905	6.4 ^⑦	125	600	-	-	-	-	-	-	-	-	-	-	2,800
FH-KM (145°) ^①	4243 740 5006	2.1	126	-	-	-	-	-	25	-	145	-	-	-	-
HL-KM (145°) ^②	4243 740 5003	2.3	148	-	-	-	-	-	50	34	145	-	-	-	-
HL-KM (145°) ^②	4243 740 5008	2.3	148	-	-	-	-	-	60	34	145	-	-	-	
HL-KM (0°)®	4243 740 5000	1.7	107	-	-	-	-	-	50	34	0	-	-	-	
RG-KM ³	4180 740 5006	2.5	94	-	-	-	-	-	-	26	-	-	-	-	

Approved for all KombiEngines

② Only suitable for KombiEngines with loop handle (R)

3 Excluding cutting tool and guard

② Excluding guide bar and saw chain

(5) With guide bar and saw chain



SERVICE KITS

Tackle your own straightforward maintenance work with the Service Kits for STIHL petrol-driven power tools: each kit includes a spark plug, fuel filter, and paper or fleece air filter. With proactive, regular standard maintenance, you can protect your power tool against dirt and damage while also increasing its service life. The only additional maintenance implement you need is the combination socket tool supplied with your STIHL power tool.

Service Kit 24 for FC 55, FS 38, FS 45, FS 46, FS 55,

HL 45, KM 55

Order number 4140 007 4100

Service Kit 26 for FS 40. FS 50. FS 56. FS 70. KM 56

Order number 4144 007 4100

Service Kit 28 for KM 94 Order number 4149 007 4103

Service Kit 29 for FS 87, FS 90, FS 100, FT 100, HL 90, HL 95, HL 100, HT 100,

HT 101 KM 90 KM 100 Order number 4180 007 4101

Service Kit 30 for FS 89, FS 91, FS 111, KM 111

Order number 4180 007 4102

Service Kit 31 for BT 131, FR 131, FS 131, FS 311, KM 131

Order number 4180 007 4103

PROTECTIVE FEET

For protecting the power tool and battery from direct contact with the ground.



NEW For KMA 80 R and KMA 120 R Order number FA08 007 1001

For protecting the power tool and battery from direct contact with the ground. Already included in delivery with the HTA 135, HTA 150 and HTA 160.



For HLA 135, HTA 135, HTA 150, HTA 160 and KMA 135 R Order number LA01 007 1002

TIP PROTECTOR

Made of stainless steel. Protects the tips of the cutter from wear while working close to walls or the ground.



Order number 4237 792 9006

 $\ensuremath{\mathfrak{G}}$ The actual bar length is shorter than the stated bar length

② Weight includes guard



® For explanation of quality marks, see page 491

 $\ \, \textcircled{9}$ A detailed explanation of the STIHL saw chain types can be found from page 124

10 Power given in Newton (N) for comparison of blower outputs



RTS HARNESS

For prolonged use. Can be adjusted to the user's size, and enables effortless and ergonomic work. For pole pruners, KombiEngines with HT-KM or HL-KM 145° and long-reach hedge trimmers. Cannot be used with HL 94 KC-E and HLE 71 K.

Order number 0000 790 4400



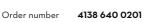


Lightweight, durable bag for transport and storage of all STIHL KombiEngines with a loop handle, and the FS-KM or HL-KM KombiTools. Also ideal for the KMA 80 R, KMA 120 R, KMA 135 R, HSA 50, HSA 60, HSA 100, HLA 56, BGA 57, BGA 60, BGA 86 and BGA 100 battery power tools, each with one battery and charger. The contents shown are not included with the bag.

Order number 0000 881 0507

ANGLED GEARHEAD

For use with the HT-KM and HL-KM KombiTools (0° version).





SHAFT EXTENSIONS

Made of aluminium. For use with the HT-KM and HL-KM KombiTools. Extends range by 50 cm. Weight 0.6 kg.

Order number 0000 710 7100

Made of steel. For use with the HT-KM KombiTool. Extends range by 1 m. Weight 1.4 kg.

Order number 4140 710 7131

Made of carbon fibre. For use with the HT-KM and HL-KM KombiTools. Shaft extension 1 m, aluminium outer shaft, e xtra-light. Weight 0.9 kg.

Order number 0000 710 7102



MULTISYSTEM IN DETAIL



TECHNOLOGY

- **01** ENGINE TECHNOLOGY WITH PAPER AIR FILTER The start-up sequence is made easier because the carburettor is equipped with a manual fuel pump. The accelerator pump ensures dynamic revving, while the paper filter reliably protects the engine against dust and dirt.
- **02** MULTI-FUNCTION HANDLE All the engine control functions are at your fingertips. This makes it easy and reliable to use.


CONVENIENCE

- **03** TRANSPORT HANDLE Makes it easy to load the STIHL MultiSystem into and out of vehicles.
- **04** FOLDING FRAME Enables the STIHL MultiSystem to be quickly and easily folded up with a tool fitted, saving on space during transport and storage.

MULTIENGINE, **MULTITOOLS AND ACCESSORIES**

• For a wide range of tasks in lawn maintenance, soil cultivation and surface cleaning

- Practical MultiTools for a huge range of tasks



- Powerful MultiEngine
- Folding frame for easy transportation
- Switch between tools in no time

MM 56

27.2 cm³ • **0.85** kW / 1.2 hp • **8.3** kg^①

For a very wide range of tasks in lawn maintenance, soil cultivation and surface cleaning. A wide range of STIHL MultiTools, folding frame for easy transport, simplified start-up sequence for comfortable starting, stop button, and paper air filter.

Order number 4604 011 5401

MULTIENGINE MM 56

4604 011 5401

27.2 **0.85**/1.2 8.3 94 102 4.1/5.1



APPROPRIATE FUELS AND LUBRICANTS

SEE FROM PAGE 404

① Weight excluding fuel and MultiTool ② K-factor in accordance with Directive 2006 / 42 / EC = 2.0 dB(A)

 $[\]bigcirc$ K-factor in accordance with Directive 2006 / 42 / EC = 2 m/s²

BF-MM PICK TINE

Breaks up heavy, loamy soil. Ideal for recultivating and loosening.



Order number 4601 740 4605

MF-MM DETHATCHER®

Removes moss and thatch from the lawn surface, includes guard extension and apron.



Order number 4601 740 4601

BK-MM BOLO TINE

Ideal for precision work. Spreads fine sandy soils and breaks up coarse earth.



Order number 4601 740 4606

KW-MM POWER SWEEP[®]

Ideal for sweeping footpaths and roads. Removes dirt, sand, small stones and leaves. Excluding guard extension.



Order number 4601 740 4604

FC-MM LAWN EDGE TRIMMER®

Cuts edges perfectly, deeply penetrates as far as the roots.



Order number 4601 740 4603

KB-MM BRISTLE BRUSH[®]

Removes dirt from paved areas and uneven natural stone surfaces, includes guard extension.



Order number 4601 740 4602

RL-MM LAWN AERATOR[®]

Improves root growth. Perforates the lawn surface to ensure optimal supply of nutrients and ventilation.



Order number 4601 740 4600

	Order number	Weight (kg)	Working width (cm)	Sound pressure level $^{\odot}$ (dB(A))	Sound power level $^{\odot}$ (dB(A))	Vibration level, left/right [©] (m/s²)
OCLS (when used with MM 5	66)					

MULTITOOLS (when u	sed with MM 56)					
ВF-ММ	4601 740 4605	2.0	22	87	96	3.8 / 4.4
вк-мм	4601 740 4606	2.0	22	87	96	3.7 / 4.0
FC-MM ^①	4601 740 4603	0.8	-	91	100	4.1/5.1
RL-MM ^①	4601 740 4600	2.0	20	93	102	4.1 / 4.5
MF-MM [®]	4601 740 4601	8.6	50	94	101	4.1 / 4.5
KW-MM [©]	4601 740 4604	3.9	60	94	102	4.0 / 4.1
КВ- ММ [®]	4601 740 4602	4.2	60	94	102	4.0 / 4.1



WHEEL KIT

For FC-MM^①, RL-MM^①, MF-MM^②, KW-MM³ and KB-MM³. Allows the tool to be lifted slightly, thus reducing the resistance from friction when dethatching, brushing and sweeping. Better manoeuvrability.



Order number 4601 007 1008

For BF-MM and BK-MM. A useful tool for cultivating and crumbling tasks. Increases the pressure on the tool for improved deep pene-

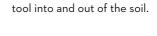
WEIGHT KIT

tration into the ground.

Order number 4601 730 4500

Order number 4601 740 4800

CULTIVATOR BLADE Varies the working depth and speed when cultivating soil by slightly lifting and lowering the



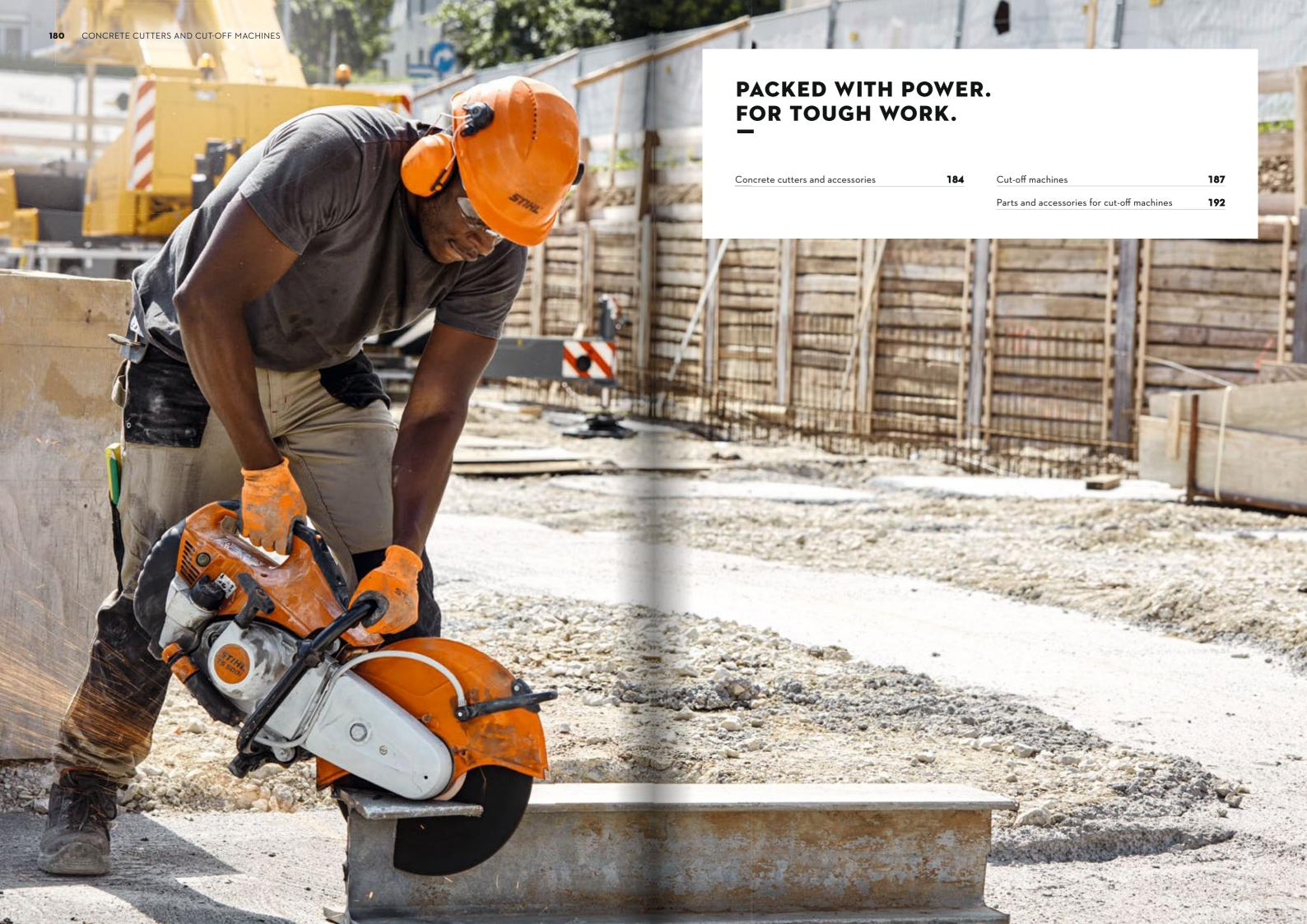












CONCRETE CUTTERS IN DETAIL



TECHNOLOGY

01 LONG-LIFE AIR FILTER SYSTEM

With an HD2 filter and additional filter, this device keeps even fine dust away from the engine - for a particularly long service life. Its special material means the filter can easily be washed out and cleaned, using STIHL VarioClean and warm water for example.

02 STIHL 2-MIX ENGINE

is both powerful and economical. Separating the emissions from the fresh mixture minimises flushing losses, resulting in increased power output with reduced consumption.

03 DIAMOND CUTTER CHAINS

We offer the right diamond cutter chain for every use, ensuring quiet, low-vibration work. The 36 GBE and 36 GBM chains have pre-sharpened diamond segments and LowStretch technology for wet cutting of stone and concrete. The 36 GGM has diamond-coated steel segments for the wet cutting of ductile cast iron pipes.

04 GUIDE BARS WITH WATER SUPPLY

The water channels on the guide bars wash and cool the chain, the groove in the guide bar and the sprocket nose. This extends the service life of the cutting attachment and reduces dust formation during work.

CONVENIENCE

05 SIDE-MOUNTED CHAIN TENSIONING Makes it quick and easy to tension the chain.

06 WATER CONNECTION WITH DOSING TAP

The quick-release coupling enables easy connection to a water supply. Using the dosing tap, it is easy to set the water quantity for suppressing dust as well as for cooling and cleaning the chain.





WET CUTTING

This symbol stands for wet cutting and refers to the use of water while cutting. The water suppresses the creation of dust and helps to cool and lubricate the tool.

LOWSTRETCH TECHNOLOGY



This symbol stands for LowStretch technology. A special hard coating protects the rivets and drive links from wear. This reduces chain elongation.



PROFESSIONAL TIP

The GS 461 concrete cutter perfectly complements the classic cut-off machine. It's ideal for precisely cutting corners, for example. First the corners are pre-cut (pierced) using the concrete cutter and then the long, straight cuts are carried out using the cut-off machine. When using both tools in combination, it is even possible to cut larger openings efficiently and precisely. Depending on the selected cutting attachment, the GS 461 is suitable for a range of applications and materials. The 36 GGM diamond cutter chain, for example, consists of steel segments coated with diamonds, and is ideal for the wet cutting of ductile cast iron pipes in channel and pipeline engineering. The 36 GGM diamond cutter chain offers excellent cutting performance for plunge cuts and cross cuts, and enables the use of the concrete cutter even in hard-to-access and restricted spaces.

Note: The materials excavated when working with concrete cutters and cut-off machines can be heavy. It is advisable to determine this first and, if required, divide the material to be removed into several pieces.



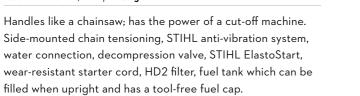
CONCRETE CUT-TERS AND ACCES-SORIES

- For professional use on construction sites
- For wet cutting of concrete, stone and masonry
- For wet cutting of ductile cast iron pipe
- Ideal for cutting out corners and wall openings
- Perfectly complements the cut-off machine



GS 461

76.5 cm³ · 4.3 kW / 5.8 hp · 7.6 kg^①



For wet cutting of concrete and hard stone

40 cm² Bar length

Order number 4252 200 0048

For wet cutting of ductile cast iron pipe

Bar length 45 cm^② 4252 200 0034 Order number



APPROPRIATE FUELS AND LUBRICANTS

SEE FROM PAGE 404





GUIDE CLAW

Guide and support when cutting through concrete and brickwork. Made from hardened, galvanised steel.

For GS 461

Order number

4252 660 0900

ā	
ف	
Έ	
3	
_	
- 5	
Φ	
ਾਰ	

length® (cm)

CONCRETE CUTTERS GS 461 4252 200 0048 40 76.5 **4.3**/5.8 7.6 105 115 4.5/4.0 2-MIX ³/₈" GBM GS 461 **4252 200 0034** 45 76.5 **4.3**/5.8 7.6 105 115 4.5/4.0 2-MIX ³/₈" GGM • • •

• Fitted as standard

- $\ensuremath{\mbox{\Large 0}}$ Weight excluding fuel, guide bar and diamond cutter chain ② The actual bar length is shorter than the stated bar length.
- ③ K-factor in accordance with Directive 2006 / 42 / EC = 2.0 dB(A)
- 4 K-factor in accordance with Directive 2006 / 42 / EC = 2 m/s²

3 Diamond cutter chains include a rim sprocket

DIAMOND CUTTER CHAINS

36 GBE[®]





Entry-level chain for quick, steady and low-vibration wet cutting. Especially suitable for abrasive building material such as brick and lime sand brick, pre-sharpened diamond segments, with LowStretch technology.



36 GBM[©]







For quick, smooth and low-vibration wet cutting through concrete and hard stone. Limited suitability for cutting brick. Pre-sharpened diamond segments, with LowStretch technology.

36 GGM³







STIHL'

Ideal for quiet, precise and minimum-vibration wet cutting of ductile cast iron pipes in channel and pipeline engineering. Enables cuts to be made in difficult cutting positions as well as difficult-to-access locations. Steel segments coated with diamonds ensure excellent cutting performance during plunge cuts and cross cuts.

GUIDE BAR

ROLLOMATIC G





Specially developed for the GS 461. With water channels in the guide bar and sprocket nose, tensioner hole and straight and hardened chain track. Available in various designs, to go with the diamond cutter chain.



-	
Ф	
- 9	
Ε	
2	
ē	
5	
_	

DIAMOND C	UTTER CHAIN [®]	ROLLOMATIC G GUIDE BAR	
36 GBE	3211 050 0064	40	3006 000 1513
36 GBM	3213 000 0064	40	3006 000 1513
36 GGM	3212 000 0070	45	3006 000 1417

CUT-OFF MACHINES IN DETAIL



TECHNOLOGY

01 STIHL INJECTION

The electronically controlled fuel injection ensures flawless running characteristics and engine power compared with power tools that do not feature injection technology.

02 ELECTRONIC WATER CONTROL The water supply switches on and off automatically. Easy use of water supply metering via simple buttons.

03 LONG-LIFE AIR FILTER SYSTEM WITH CYCLONE ROUTING

The filter has a service life of up to one year (depending on the operating conditions) and requires no regular cleaning.

CONVENIENCE

04 STIHL ANTI-VIBRATION SYSTEM

Buffer and spring elements reduce the transmission of engine vibrations to the operator's arms and hands, making the tool comfortable to use.

05 WATER CONNECTION The quick-release coupling is easy to attach. The water

is routed to the cutting wheel for cleaning and dust suppression during wet cutting. **06** TOOL-FREE FUEL CAP

Special caps allow you to open and close the tank cap

quickly, easily and without tools. **07** MAGNESIUM GUARD

> The cast magnesium cutting wheel guard is particularly light. The guard and water supply are ergonomically designed.

- For building, civil engineering and road construction, equipment rental companies, and applications in horticulture and landscaping
- Petrol-driven tools for cutting concrete,
- Battery power tool for cutting flooring panels, tiles, bricks and reinforcement



CUT-OFF MACHINES





- Hand-held tools
- stone, asphalt, structural steel and pipes
- mesh



Light and easy-to-handle cut-off machine. With 300 mm cutting wheel for cutting to depths up to 100 mm. The STIHL

anti-vibration system guarantees the cut-off machine cuts well. Long-life air filter system, low-fatigue start-up process thanks

TS 420¹

TS 410¹

66.7 cm³ · 3.2 kW / 4.4 hp · 9.5 kg^②

to the decompression valve.


Order number 4238 011 2800

66.7 cm³ • 3.2 kW / 4.4 hp • 9.7 kg^②

An all-purpose cut-off machine for construction and below-ground works. With 350 mm cutting wheel for c utting to depths of up to 125 mm. The STIHL anti-vibration system guarantees the cut-off machine cuts well. Long-life air filter system, low-fatigue start-up process thanks to the decompression valve.

Order number 4238 011 2810





② Weight excluding fuel and cutting wheel





TS 440¹

66.7 cm³ · **3.2** kW / 4.4 hp · **11.1** kg^②

Cut-off machine with extended guard protection and innovative STIHL QuickStop cutting wheel brake. For 350 mm cutting wheels. This guard can be adjusted toward the rear for efficient operation when cutting pipes, and for use in areas that are difficult to access. Equipped with electronic water control, long-life air filter system.

Order number 4238 011 2820



APPROPRIATE FUELS AND LUBRICANTS

SEE FROM PAGE 404



PROFESSIONAL TIP

The guard in the TS 440 can be adjusted in such a way that the cutting wheel is accessible from the top. This makes cut guidance significantly easier when cutting through pipes, particularly in the lower sections and in corners, as well as cutting into walls. The STIHL QuickStop cutting wheel brake supports you in the process. When the wheel guard is open and if there is sufficient resistance, the cutting wheel is stopped in a fraction of a second, triggered by a sensor.



TS 480i¹

72.2 cm³ · 3.9 kW / 5.3 hp · 10.0 kg^②

For 300 mm cutting wheels. The electronically controlled fuel injection guarantees outstanding running characteristics and high torque. With just one start position, the device is particularly easy to start. Together with the STIHL anti-vibration system, which ensures especially low vibration levels, the tool helps you to achieve a very precise cut. Electronic water control for easy water supply metering. STIHL ElastoStart and the decompression valve make starting the machine notably

Order number 4250 011 2804

i = STIHL Injection



TS 500i¹

72.2 cm³ · **3.9** kW / 5.3 hp · **10.2** kg^②

An all-purpose cut-off machine with STIHL Injection. For 350 mm cutting wheels. The electronically controlled fuel injection guarantees perfect running performance and high torque. With just one start position, the device is particularly easy to start. Electronic water control for easy water supply metering. Together with the STIHL anti-vibration system, which ensures especially low vibration levels, the tool helps you to achieve a very precise cut. STIHL ElastoStart and the decompression valve make starting the machine notably easier.

Order number 4250 011 2810



TS 700¹

98.5 cm³ · 5.0 kW / 6.8 hp · 11.7 kg^②

Powerful STIHL cut-off machine for 350 mm cutting wheels. The cut-off machine is perfectly suited to use at full cutting depth and also on the FW 20 cart. Equipped with decompression valve and STIHL ElastoStart for effortless starting and the long-life air filter system.

Order number 4224 011 2800



CONCRETE CUTTERS AND CUT-OFF MACHINES

NEW - AVAILABLE FROM SPRING 2024

TS 710i¹

91.6 cm³ · 5.3 kW / 6.8 hp · 12.2 kg^②

Compact and powerful STIHL cut-off machine with STIHL Injection for 350 mm cutting wheels. Perfectly suited for use at full cutting depth (up to 125 mm) and also on the FW 20 cart. With long-life air filter system with cyclone routing and extensive features. Effortless starting in just two steps: purge, pull, and it's good to go. Easy diagnostics with the filter condition test using the STIHL diagnostic system.

TB01 011 2800 Order number



courtesy of the purger and injection pump - just purge, pull and

you're done.

HIGHLY **ROBUST**

thanks to a strengthened crankcase and sturdy machine design.





TS 800¹

98.5 cm³ • 5.0 kW / 6.8 hp • 12.7 kg²

STIHL cut-off machine for 400 mm cutting wheels. Achieves a maximum cutting depth of 145 mm, reduced weight due to magnesium quard. Also perfectly suited for carrying out separating cuts on the FW 20 cart. Equipped with decompression valve and STIHL ElastoStart for effortless starting and the long-life air filter system.

Order number 4224 011 2820



TSA 230¹

36 V • 3.9 kg³



Easy-to-manoeuvre battery cut-off machine for 230 mm cutting wheels. Suitable for indoor and outdoor use, up to 70 mm cutting depth, water connection with ball valve and hose coupling for wet cutting, spindle lock, maintenance-free

TSA 230 excluding battery and charger Order number 4864 011 6600

NEW - AVAILABLE FROM SPRING 2024 TS 910i°

ULTIMATE PERFORMANCE WHEN IT COMES TO CUTTING AND PRECISION

The most powerful STIHL petrol-driven cut-off machine with 102 cm³ capacity, for 400 mm cutting wheels. Maximum cutting depth of 145 mm. The electronically controlled fuel injection guarantees outstanding running characteristics and high torque. The control handle with control lever and control lever lock as well as the loop handlebar help ensure exceptional efficiency. Long maintenance intervals courtesy of a long-life air filter system with cyclone routing. Water connection with ball valve for wet cutting. Adapter for compatibility with STIHL FW 20. Simplified starting in just two steps - purge, pull, done - thanks to STIHL ElastoStart with wear-proof pull cord and decompression valve.

102.1 cm³ · 6.3 kW / 6.8 hp · 12.8 kg²

Order number TB01 011 2820



STIHL Injection with 2-MIX engine

The electronically controlled fuel (7) injection system drives the proven STIHL 2-MIX engine, delivering high performance power for any cut. This also makes the start-up sequence much easier: purge, pull, and it's good to go.

i = STIHL Injection



Optimal power tool guidance

A sturdy machine design with exceptional steady-guidance and the compact shape make precise cuts easier in any cutting position.



Simplified maintenance

Easy access to the diagnostic interface and added diagnostic capability with STIHL diagnostic systems facilitate highly efficient maintenance.

- $\textcircled{1} \ \mathsf{Delivery} \ \mathsf{includes} \ \mathsf{composite} \ \mathsf{resin} \ \mathsf{cutting} \ \mathsf{wheel} \ \mathsf{for} \ \mathsf{structural} \ \mathsf{steel} \ \mathsf{and} \ \mathsf{stainless} \ \mathsf{steel}$
- 2 Weight excluding fuel and cutting wheel
- 3 Weight excluding battery and cutting wheel
- 4 For explanation of symbols, see page 482



STIHL INJECTION DELIVERS

CUTTING-EDGE ENGINE TECHNOLOGY

thanks to the innovative STIHL Injection



Adapter for diamond cutting wheels. 1" bore made of brass,

for all cut-off machines with 20 mm shaft.

PARTS AND ACCESSORIES FOR CUT-OFF MACHINES

- For carrying out a broad range of tasks and making the cut-off machine even easier to
- Cart for precise cutting and longer cut lengths
- Simple, tool-free assembly and disassembly of the cut-off machine on the cart





SERVICE KITS

Tackle your own straightforward maintenance work with the Service Kits for STIHL petrol-driven cut-off machines: each kit includes a spark plug, fuel filter, as well as a paper air and pre-filter. With proactive, regular standard maintenance, you can protect your power tool against dirt and damage while also increasing its service life. The only additional maintenance implement you need is the combination socket tool supplied with your STIHL cut-off machine.

Service Kit 32 fo	r TS 700, TS 800
Order number	4224 007 4100

Service Kit 35 for TS 410, TS 420, TS 440 Order number 4238 007 4102

NEW Service Kit 53 for TS 710i, TS 910i Order number **TB01 007 4100**



PRESSURISED WATER CONTAINER

10 l. For mobile water supply to cut-off machines on construction sites with no water connections. Not recommended for the GS 461 concrete cutter.

Order number 0000 670 6000



DEPTH STOP

The depth stop with vacuum support enables dust-free cutting of mineral construction materials on flat surfaces. Precise and infinitely variable adjustment of cutting depth possible.

For TSA 230

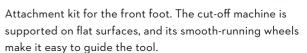
Order number 4864 690 0801



WHEEL SET

SHAFT SLEEVE

Order number 0000 708 4200



For TS 410. TS 420. TS 480i. TS 500i. TS 700. TS 710i. TS 800. TS 910i Order number 4224 007 1014

	Order number	Displacement (cm³)	Power output (kW / hp)
L CUT-OFF MAC	HINES ³		
	4238 011 2800	66.7	3.2 / 4

	Order	Displa	Power	Rated	Weigh	Sound	Sound	Vibrati	STIHL	Totalle	Cuttin	Σ «×	Decon	STIHL	STIHL	Water	Wear-	Magne	Electro	STIHL	Cyclor	STIHL
PETROL CUT-OFF MACH	HINES [®]																					
TS 410	4238 011 2800	66.7	3.2 / 4.4	-	9.5 [@]	98©	109 [®]	3.9 / 3.9	2-MIX	67.5	300	100	•	•	0	•	•	•	-	-	•	-
TS 420	4238 011 2810	66.7	3.2 / 4.4	-	9.7 [@]	98 [©]	109 [®]	3.9 / 3.9	2-MIX	72.0	350	125	•	•	0	•	•	•	-	-	•	-
TS 440	4238 011 2820	66.7	3.2 / 4.4	-	11.1 [@]	98 [©]	109 [©]	3.6/3.9	2-MIX	72.7	350	125	•	•	0	•	•	•	•	•	•	-
TS 480i	4250 011 2804	72.2	3.9 / 5.3	-	10.0 [@]	98 [©]	112 [©]	2.2 / 2.2	2-MIX	68.2	300	100	•	•	•	•	•	•	•	-	•	•
TS 500i	4250 011 2810	72.2	3.9 / 5.3	-	10.2 [@]	98 [©]	112 [©]	2.4/2.0	2-MIX	73.0	350	125	•	•	•	•	•	•	•	-	•	•
TS 700	4224 011 2800	98.5	5.0 / 6.8	-	11.7@	101 [®]	113 [©]	6.6 / 4.5	2-MIX	84.0	350	125	•	•	•	•	0	•	-	-	•	-
TS 710i NEW	TB01 011 2800	91.6	5.2 /7.1	-	12.2 [@]	104 [®]	117 [©]	7.0 / 5.0	2-MIX	81.8	350	125	•	•	•	•	•	•	-	-	•	-
TS 800	4224 011 2820	98.5	5.0 / 6.8	-	12.7 [@]	101 [©]	114 [©]	6.5 / 3.9	2-MIX	89.0	400	145	•	•	•	•	0	•	-	-	•	-
TS 910i NEW	TB01 011 2820	102.1	6.2 / 8.4	-	12.8 [@]	108 [©]	120 [©]	7.0 / 5.0	2-MIX	86.7	400	145	•	•	•	•	•	•	-	-	•	-
BATTERY CUT-OFF MAC	HINES ³																					
TSA 230	4864 011 6600		-	36	3.9 ^⑤	103 ^⑦	114 [©]	3.5 / 3.5	AP-System	55.0	230	70	-	-	-	•	-	•	-	_	-	-

- Fitted as standard
- o Retrofittable (accessory)
- i = STIHL Injection

- ① K-factor in accordance with Directive 2006 / 42 / EC = 2.0 dB(A)
- 3 Delivery includes composite resin cutting wheel for structural steel and stainless steel
- Weight excluding fuel and cutting wheel

- (5) Weight excluding battery and cutting wheel
- Measurement in accordance with ISO 19432
- ② Measurement with cutting wheels according to EN 60745-2-22

COMPOSITE RESIN

The FW 20 cart can be folded up for easy storage. One person can transport it effortlessly. Even the quick-release device boasts many advantages making the cut-off machine multi-talented. So you can benefit from having two tools in one - a cut-off machine and a compact cart-mounted cut-off machine.



• Composite resin and diamond cutting wheels for cutting natural stone, asphalt, steel and concrete

- Designed to perfectly fit STIHL cut-off machines
- Long service life and high cutting performance



FW 20 CART WITH ATTACHMENT KIT

For exact edges over long cuts, with depths accurate to the millimetre. Suitable for all hand-held STIHL cut-off machines, an attachment kit with a quick-mounting system is included.

For TS 400

Order number 4224 200 0044

For TS 410, TS 420, TS 480i, TS

Order number

4224 200 0043

For TS 700, TS 710i, TS 800,

TS 910i

Order number

4224 200 0033

For TS 410, TS 420, TS 480i, TS

QUICK-MOUNTING

SYSTEM CONVERSION KIT

With quick-release tensioner and

centring, for easy mounting of the

cut-off machine on the FW 20.

For TS 400

Order number

Order number 4250 790 0702

4223 790 0702

For TS 700, TS 800

Order number 4224 790 0705

NEW For TS 710i, TS 910i

Order number TB017900702



ATTACHMENT SET **FOR WATER TANK**

13.0 l. For the FW 20 cart. With coupling sleeve.

Order number 4224 007 1018



CUTTING DIRECTION INDICATOR

For the FW 20 cart.

Order number 4205 007 1009



STRUCTURAL STEEL

For cutting structural steel and metal profiles in construction as well as in metal processing operations.



K-ME

ASPHALT / DUCTILE CAST IRON

Cutting wheel for road construction and pipeline engineering, specially for cutting ductile cast iron pipes.



STONE

Cutting wheel for bricks and for general construction use.



230

300

350

350

400

300

350

350

COMPOSITE RESIN CUTTING WHEELS

K-ME

K-DG

K-BA

• Suitable

0835 012 7000

0835 010 7000

0835 010 7001

0835 012 7001[©]

0835 010 7006

0835 030 7000

0835 030 7001

0835 030 7002

0835 020 7000

0835 020 7001

0835 020 7002







RECOMMENDED USE®









① When selecting cutting wheels, you need - Not recommended to consider the intended application as

well as which cut-off machine you have. ② Suitable for TS 440



WEAR AND TEAR

PROTECTION

Reduces wear and tear on the belt guard and therefore prolongs the service life. Works in all directions, especially for full-depth cuts. Rust-proof stainless steel.

For TS 910i


Order number

TB01 700 8107



DIAMOND CUTTING WHEELS

STIHL diamond cutting wheels meet the highest quality standards, and are versatile enough to handle a vast range of materials. When used with a hand-held cut-off machine on natural stone, concrete and asphalt in particular, they really shine in comparison to other cutting wheels. You'll always find the right cutting wheel for your specific application and conditions among our wide range of products. Cutting wheels are optimally coordinated to our cut-off machines, to ensure maximum performance.



FOR GENERAL CONSTRUCTION USE

Our B-type diamond cutting wheels are a robust, classic choice for cutting a range of materials on construction sites. Reliability and durability assured from the entry-level D-B10 to the D-B80 professional cutting wheel.



D-B20

D-B80

D-B10

FOR ALL-PURPOSE USE

Our BA-type diamond cutting wheels are real all-rounders, as they are ideal for working a huge range of materials including asphalt, brick, clinker, concrete, and reinforced hard concrete. These cutting wheels are available in three performance classes, from entry-level to professional:



D-SB90

FOR HEAVY-DUTY AND SPECIAL USES

The D-SB90 premium diamond cutting wheel offers the ultimate in cutting performance, particularly when it comes to building materials such as granite and reinforced concrete. The special D-G80 diamond cutting wheel provides impressively long service life, as well as excellent cutting performance on ductile cast iron pipes in pipeline construction.




	Order number	Diameter (mm)	Asphalt	Fresh concrete	Sandstone	Brick	Concrete	Reinforced concrete	Strongly reinforced concrete	Granite, hard natural stone	Ductile cast iron
DIAMOND CUTTING WHI			RECO	MMEND	ED USE	0					
FOR GENERAL CONSTRUCT											
D-B10	0835 090 7050	230	-								
Service life	0835 090 7051	300	_	-	-	•	•	•	-	-	-
Cutting performance	0835 090 7052	350	-								
	0835 090 7053	400									
D-B20 Service life	0835 090 7054	350	_	_	_	•	•	•	_	_	_
Cutting performance	0835 090 7055	400									
D-B80 Service life	0835 090 7056	350	_	_	_	•	•	•	•	_	_
Cutting performance	0835 090 7057	400					-	-			
FOR ALL-PURPOSE USE											
D-BA10	0835 094 7006	300									
Service life	0835 094 7007	350	•	•	•	•	•	•	-	-	-
Cutting performance	0835 094 7008	400									
D-BA60	0835 094 7009	300									
Service life	0835 094 7010	350	•	•	•	•	•	•	-	-	-
Cutting performance	0835 094 7011	400									
D-BA90	0835 094 7012	300									
Service life	0835 094 7013	350	•	•	•	•	•	•	•	-	-
Cutting performance	0835 094 7014	400									
FOR HEAVY-DUTY AND SPE	CIAL USES										
D-SB90	0835 096 7004	300									
Service life	0835 096 7005	350	-	-	-	•	•	•	•	•	-
Cutting performance	0835 096 7006	400									
Service life Cutting performance	0835 070 7000	350	-	-	-	-	-	-	-	-	•

- Not recommended

 $Note: All \ STIHL \ cut-off \ machines \ are \ delivered \ with \ a \ composite \ resin \ cutting \ wheel \ for \ structural \ steel \ and \ stainless \ steel$

Suitable

① When selecting cutting wheels, you need to consider the intended application as well as which cut-off machine you have.



MOWING, PLANTING AND HARVESTING


























MOWING PERFECTION

MAKE YOUR LAWN THE HIGHLIGHT OF YOUR GARDEN

Perfect mowing with every cut

The mowing system with a cutting width of 28 cm is at the core of the iMOW $^{\scriptsize @}$ models. Three free-swinging blades ensure a particularly clean cut, while regularly changing rotation direction to support a long service life for the blades. The cutting height of the robotic mower can be conveniently adjusted in the MY iMOW $^{\rm @}$ app, between 20 and 60 mm.

If you need to replace the blades after many mowings, you can have this done by an authorised STIHL dealer. Alternatively, you can also change the blades yourself using the Basic iMOW® blades that are available as an accessory - you don't even need additional tools! The Basic iMOW® blades can be found on page 217 as a 9-piece (IAOO 007 4201) or 18-piece set (IAOO 007 4202).



Ready for any garden

Thanks to its reliable driving behaviour, the iMOW® handles the most demanding lawn areas and can even master steeper slopes effortlessly - delivering the optimal mowing result each time. The iMOW $^{\odot}$ can handle gradients up to 40%, while the iMOW® EVO can manage slopes of up to 45%. You can even increase the incline capabilities of the iMOW® EVO robotic mower to as much as 55% by retrofitting it with the iMOW® Upgrade Kit 10. The iMOW® Upgrade Kit 10 (IA01 007 4700) can be found on page 217.



Intelligent driving behaviour

The numerous features of the iMOW® robotic mower also help to deliver a perfect mowing result. For example, the robotic mower can independently adapt its speed depending on the situation, to ensure a consistent, even cut. It can also calculate the shortest route back to its docking station and avoid leaving tracks by means of offset mowing and intelligent manoeuvring. Using an optionally activated s ensor, the iMOW® detects rain and can pause mowing to protect the wet lawn.





A HEALTHY, EVEN LAWN WITHOUT ADDING FERTILISER

The iMOW® automatically fertilises your lawn with grass clippings via a process known as mulching. Grass clippings become a nitrogen-rich fertiliser that is comparable to - if not better than - any other fertiliser you can buy. You should mow your lawn regularly to ensure that mulching delivers the greatest possible benefits.

AND AERATORS

INTELLIGENT. NETWORKED. INTUITIVE.

OPERATE YOUR IMOW® EASILY AND CONVENIENTLY

MY iMOW® app

You can operate your robotic mower with ease thanks to the new MY iMOW® app. This intuitively designed app enables you to fully configure and control your robotic mower in just a few clicks. The dashboard is the main part of the app, and can be used to view all important details at a glance. This is where you can see information about the mowing status, battery charge level and the next planned use of your robotic mower. You can send commands to your iMOW® based on its mowing status, and also access all other functional areas of the app.

The MY iMOW® app is available for iOS or Android and as a web application.






Available in the App Store and in the Google Play

Selected functions of the MY iMOW® app:

- Create and adjust mowing plans
- Define mowing areas (zones)

- Set the cut height of the mowing system
- Adjust the sensitivity of the rain sensor





The iMOW® and iMOW® EVO mowers can be connected to smart home systems and operated conveniently via voice control.

Increased flexibility through connectivity

Whether in the app or via a smart home connection, all models in the new iMOW® generation can be controlled conveniently around your home via wifi or Bluetooth® connection. You can also access the iMOW® EVO via the mobile network when not connected to your home wifi.

Intuitive operating unit with voice output

The basic functions of stop, unlock, start mowing and drive home to the docking station can be controlled at the touch of a button via the intuitive operating unit on the device itself. The iMOW® robot mower provides visual feedback via the LED light strip on the operating unit or acoustically via voice prompts when you press the info button.

Visual communication

interaction with the robotic mower or in the event of an error. The iMOW® EVO also features an LED matrix with animated symbols, to make interaction with the robotic mower even simpler and more convenient.



LED strips at the front and rear are illuminated during active





IMPRESSIVE FLEXIBILITY

ENJOY MORE LEISURE TIME ON YOUR LAWN

Short active times for more leisure time on your lawn

The large cutting width with high-speed, intelligent driving behaviour and efficient charge management of the iMOW® robotic lawnmower allow you to achieve an outstanding cut while keeping periods of mowing activity particularly short. That means you can enjoy more leisure time on your lawn.


Lawn care according to your plan

In the iMOW $^{\! \otimes}$ app, you can set mowing times as individual or repeated intervals and also define weekly plans. The mowing plan assistant will help you create your mowing plan as well as offering recommendations, e.g. how long should be spent on mowing per week. The iMOW® will then do its work independently during the defined times and based on the mowing



Tailored zone management

Zone management allows you to divide your lawn area into different mowing zones, so you can make use of one area of the lawn while the iMOW® continues to mow another.

















iMOW® & iMOW® EVO

PRODUCT HIGHLIGHTS AT A GLANCE

POWERFUL MOWING SYSTEM

With three free-swinging blades and electric cut-height adjustment

STEEP SLOPES

The iMOW $^{\odot}$ can operate on inclines up to 40%.

SITUATIONAL DRIVING BEHAVIOUR

The iMOW® adapts its speed to the situation at hand for a perfect cut.

RAIN SENSOR

Depending on the selected sensitivity setting of its rain sensor, the iMOW® can pause the mowing process during precipitation to protect wet grass.

EASY & INTUITIVE OPERATION

Via the MY iMOW® app, control panel with voice output and LED strip.

CONNECTIVITY - WIFI & BLUETOOTH®

Allows for convenient, flexible control of your iMOW® robotic mower.

VOICE CONTROL

Your iMOW® can be integrated into your smart home system and conveniently operated by voice control.

SHORT ACTIVE MOWING TIMES

Short charging and mowing times allow you to enjoy more leisure time on your lawn.

PROGRAMMABLE MOWING TIMES

Mowing plan to match the lawn size.

ZONE MANAGEMENT

If necessary you can divide your lawn into various zones, and these zones then be mown at different times.

QUIET AND UNOBTRUSIVE

The mowing system of the iMOW® robotic lawn mower is optimised to reduce disruption, ensuring that the mower is quiet and unobtrusive when in use

ROBUST DESIGN

Our robotic mowers are made with 100% STIHL quality - for 100% reliability.

EASY BLADE REPLACEMENT

Changing the blades is easy and can be done without tools.

OVER-THE-AIR UPDATES

Access the latest functions and adjustments with regular updates.

MODERN DESIGN

Making the mower an attractive sight in your garden.

AMBIENT LIGHT

Individually adjustable LED strips.

iMOW® ALARM

Protects your iMOW® - for example, by deterring would-be thieves from carrying off your robotic mower.

ULTRASOUND SENSORS

Protect your mower as it negotiates obstacles.

WIDE RANGE OF ACCESSORIES

Allow you to get the most out of your iMOW® robotic mower.

EXCLUSIVELY WITH THE IMOW® EVO

STEEP SLOPES

The iMOW® EVO can operate on inclines up to 45%. And with the optional iMOW® Upgrade Kit 10, it can even master slopes up to 55%.

CONNECTIVITY - WIFI & BLUETOOTH® & MOBILE NETWORK

Facilitates flexible control of the iMOW® EVO robotic mower, even when you're not connected to your home wireless network.

LED MATRIX

For communication that's even more user-friendly.











FOR LAWNS MEASURING UP TO 1,500 m²

iMOW® 5

Order number

IA01 011 1400

FOR LAWNS MEASURING UP TO 3,000 m²

iMOW® 6

Order number

IA01 011 1430

IA01 011 1460

FOR LAWNS MEASURING UP TO 5,000 m²

Order number

This fully automatic robotic mower in a modern design cuts grass, shreds clippings, and fertilises in one work process. The new mowing system with three free-swinging blades, electric cut-height adjustment, situational speed adjustment and 40% incline capability ensure an outstanding mowing result and a clean cut. The intuitive operating concept facilitates simple control via the MY iMOW® app over wifi or Bluetooth®, offers the option to integrate your robotic mower into existing smart home systems, offers voice output on the device and visual communication via the LED strips on the front and rear of the machine. The large cutting width of 28 cm, the high travel speed of 0.45 m/s, and efficient charge management all support the robotic mowers in minimising necessary active times. Customised plans can be created and the mowing process restricted to specific zones of your lawn using the MY iMOW® app. giving you great flexibility and lots of time to enjoy your garden. Delivery includes: iMOW® robotic mower, docking station, 4 pegs, 6 spare blades, iMOW® ruler.

NEW iMOW® EVO























FOR LAWNS MEASURING UP TO 1,500 m²

iMOW® 5 EVO

Order number IA01 011 1410

FOR LAWNS MEASURING UP TO 3,000 m²

IMOW® 6 FVO

Order number IA01 011 1440

FOR LAWNS MEASURING UP TO 5,000 m²

IA01 011 1470

iMOW® 7 EVO

Order number

Fully automatic robotic mower in attractive design with extended range of functions compared to the iMOW® 5, 6 and 7 models. App control via the mobile network from wherever you are, plus an additional LED matrix for visual status communication make this model even more user-friendly and intuitive to operate. Among other features, the higher travel speed of 0.5 m/s facilitates reduced active mowing times and therefore increased flexibility to use your garden. The iMOW® EVO robotic mower's incline capability of up to 45% can be increased to a maximum of 55% using the iMOW® Upgrade Kit 10, available as an accessory which also further improves the mower's all-terrain capability on uneven lawns. Delivery includes: iMOW® EVO robotic mower, docking station, 4 pegs, 6 spare blades, iMOW® ruler.

iMOW® RMI 422 SERIES

PROVEN QUALITY, PROVEN STIHL ROBOTIC MOWERS

In addition to the new generation of iMOW® models, we also continue to offer our well-established RMI 4 series, which includes the RMI 422, 422 P and 422 PC models. These mowers are especially suitable for smaller lawns and deliver impressively strong cutting performance, easy operation and compact design.

APP ACCESS AND SMART HOME CONNECTION

Exclusively on the RMI 422 PC: Thanks to mobile internet connection, you can access your robotic mower conveniently using the iMOW® app and connect it with digital assistants such as Amazon Alexa.

INTEGRATED RAIN SENSOR

In the event of rain, the mowing process is interrupted to protect the grass and then resumes at a later point.

IMPACT SENSORS

The sensors integrated into the moving hood detect contact with an object and immediately change the mower's direction of travel.



ADAPTIVE SLOPE SPEED

During mowing, Adaptive Slope Speed technology optimally adjusts the mower's driving speed based on the slope of the mowing area.

MULCH MOWER UNIT

The sturdy, double-sided mulching blade with cutting width of 22 cm and an adjustable cut height of 20 to 60 mm ensures an even cut and healthy grass. The cutting blade changes rotation direction each time it is started up, ensuring a longer service life for the mulching blade.

FOR LAWNS MEASURING UP TO 800 m²



RMI 422

This fully automatic robotic mower cuts grass, shreds clippings, and fertilises in one work process. Cutting width 20 cm. Delivery includes: RMI 422 robotic mower, ADO 401 docking station, AKM 100 small-area module, 4 pegs, iMOW®

Order number 6301 012 1400



FOR LAWNS MEASURING UP TO 1,700 m²

RMI 422 PC



This fully automatic robotic mower cuts grass, shreds clippings, and fertilises in one work process. Straightforward and convenient access via the iMOW® app. Cutting width 20 cm. Delivery includes: RMI 422 PC robotic mower, docking station, AKM 100 small-area module, 4 pegs, iMOW® ruler.

Order number 6301 012 1410

FOR LAWNS MEASURING UP TO 1,500 m²



RMI 422 P

This fully automatic robotic mower cuts grass, shreds clippings, and fertilises in one work process. Cutting width 20 cm. Delivery includes: RMI 422 P robotic mower, ADO 401 docking station, AKM 100 small-area module, 4 pegs, iMOW® ruler.

Order number 6301 012 1404



C = Communication

P = Performance

ACCESSORIES FOR ROBOTIC MOWERS

INSTALLATION

NEW

INSTALLATION KITS

Complete kits for marking the boundary of the active lawn area for your robotic mower.



iMOW® Installation Kit 1

Contains: 150 m boundary wire (roll), Ø 3.4 mm, 3 wire clips, 250 fixing nails, cable markers

IA00 007 1004 Order number

iMOW® Installation Kit 2 Plus

Contains: 400 m boundary wire (roll), Ø 3.4 mm, 7 wire clips, 500 fixing nails, cable markers

IA00 007 1005 Order number

iMOW® Installation Kit 3 Bio

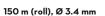
Contains: 300 m boundary wire (roll), Ø 3.4 mm, 5 wire clips, 400 Bio fixing nails, cable markings

Order number IA00 007 1006

NEW

BOUNDARY WIRE

For marking off the lawn area your robotic mower is to work on. Boundary wire is included in delivery with all installation kits.



Order number IA00 400 8600

500 m (roll), Ø 3.4 mm

Order number IA00 400 8601

NEW WIRE CLIPS



For stable connections in boundary wire and guide wire Wire clips are included in delivery for all installation kits.

10 units

Order number 1400 007 1002

NEW

FIXING NAILS

Already included in the iMOW® Installation Kit 1 and iMOW® Installation Kit 2 Plus, to secure the boundary wire in the lawn.



75 units

Order number IA00 007 1000

NEW

BIO FIXING NAILS

Biodegradable fixing nails for securing the boundary wire in the lawn. Bio fixing nails are already included with the iMOW® Installation Kit 3 Bio.



IA00 007 1001 Order number



MADE FROM 100% BIODEGRADABLE RAW MATERIAL

Our Bio fixing nails are just as sturdy and robust as conventional fixing nails, but are made from 100% biodegradable raw material. These fixing nails will eventually break down entirely in the ground, without leaving behind any residue. By this time the boundary wire of the iMOW robotic mower will already be firmly settled in place so the fixing nails are no longer needed for additional hold.

NEW

IMOW® FIXING KIT 1

For the easy repair of minor damage or breaks in boundary wire.



Contains: 5 m boundary wire, Ø 3.4 mm, 6 wire clips,10 fixing nails Order number IA00 007 1007

MOWING AND DRIVING

iMOW® BASIC BLADES



Spare blades. Blades can be replaced easily and without using tools. Regularly changing the blades helps optimise the quality of your lawn.

For iMOW® 5/5 EVO, 6/6 EVO and 7/7 EVO

9 units

Order number IA00 007 4201

For iMOW® 5/5 EVO, 6/6 EVO and 7/7 EVO

Order number IA00 007 4202

NEW

IMOW® UPGRADE KIT 10

Drive wheels for better all-terrain capability on uneven lawns and for managing inclines up to 55%.

Contains: 2 traction wheels, 2 wheel weights For iMOW® 5 EVO. 6 EVO and 7 EVO Order number IA01 007 4700

TRACTION WHEELS

Drive wheels for better all-terrain capability Contains: 2 units.

ART 220 For series RMI 4

Order number 6909 700 0425

AVS 101 WHEEL WEIGHT SET®

Additional weights for securing to the front wheels of the robotic mower. Helps to deal with particularly bumpy terrain.



For the RMI 4 series Order number 6909 710 0800

NEW

BLADES FOR RMI ROBOTIC MOWERS

Spare blades for your RMI robotic mower. Contains: 1 units.

For MI 422, RMI 422, RMI 522 6301 702 0101 Order number

For MI 632, RMI 632

Order number 6309 702 0102

CHARGING AND PROTECTION

DOCKING STATIONS

Extra docking station for charging your iMOW® robotic lawn mower in an additional mowing zone.



NEW For iMOW® 5, 6 and 7 Order number IA01 430 9630



NEW For iMOW® 5 EVO, 6 EVO and 7 EVO Order number IA01 430 9620



ADO 401 ^② For series RMI 4 Order number 6909 430 9602

SUN CANOPY

Optional protection for your robotic mower against strong sunlight, other weather effects and dirt.



NEW For iMOW® 5/5 EVO, 6/6 EVO and 7/7 EVO Order number IA01 780 4300

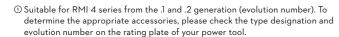


AIP 602 for series RMI 4 Order number 6909 780 5401









STORAGE

NEW

WALL HOLDER

For convenient, compact storage of your robotic mower, docking station and charger. Delivery includes mounting materials for securing the holder to the wall.



For iMOW® 5/5 EVO, 6/6 EVO and 7/7 EVO
Order number IA00 500 2300

i

SAFE. SPACE-SAVING STORAGE

In order to ensure your iMOW® is completely ready for use after the winter, you should store it in a warm, safe place during the winter months. Our wall holder is a compact solution. Whether in the garage, the basement or the workshop - once it has been mounted on the wall, you can secure your robotic mower, docking station and charger onto it with ease. This will ensure that none of the equipment is in the way and that your iMOW® is effectively protected against dirt and damage,

CLEANING AND CARE

IMOW® & LAWN MOWER CARE & CLEAN KIT

Cleaning and maintenance kit for iMOW® and lawn mower. For effective cleaning of the housing, mower unit, and iMOW® docking station.

iMOW® & Lawn Mower Care & Clean Kit - standard pack

- 1 × MultiClean, 500 ml
- 1 × Cleaning brush with scraper
- 1 × Microfibre cloth (grey)



Order number 0782 516 8600

iMOW® & Lawn Mower Care & Clean Kit Plus - special value pack

- 1 × MultiClean, 500 ml
- 1 × Cleaning brush with scraper
- 2 × Microfibre cloth (grey, orange)
- 1 × Carry bag



Order number 0782 516 8605



iMOW® & LAWN MOWER CARE & CLEAN KIT

The iMOW® robotic mower is your reliable assistant when it comes to a beautiful and well-maintained lawn. However, to unlock its full potential over the long term, you should give it a little regular care. Our cleaning and maintenance kit contains everything you need to do so: the brush is perfect for cleaning the mowing deck as well as the underside of the robotic mower. You can remove dirt from the housing using STIHL MultiClean. You can then complete the final step, using the microfibre cloth to achieve a spotlessly clean finish.







		Order number	Maximum lawn area $^{\odot}$ (m²)	Maximum gradient (%)	Cutting width (cm)	Cutting height (mm)	Active time $^{\odot}$ (h/week)	Mowing time per battery charge to 80% / 100% (min)	80% quick charge charging tim	۱	Battery type	Battery capacity (Wh)	Weight (kg)	Sound pressure level $^{\odot}$ (dB(A))	Sound power level $^{\odot}$ (dB(A))	Guide wire (pieces)	Mulch mower unit	Rain sensor	App access	Ambient light front and rear / LE	Bluetooth® + wifi / mobile netwo	Ultrasound sensors
ROBOTIC MOWER	RS									_												
RMI 422		6301 012 1400	800	35	20	20 - 60 (manual)	40	30/40	80		Lithium-ion	42	9.0	49	62	-	•	•	-	-/-	-/-	-
RMI 422 P		6301 012 1404	1,500	40	20	20 - 60 (manual)	80	60/80	100		Lithium-ion	104	10.0	49	62	-	•	•	-	-/-	-/-	-
RMI 422 PC		6301 012 1410	1,500	40	20	20 - 60 (manual)	80	60/80	100		Lithium-ion	104	10.0	49	62	-	•	•	•	-/-	-/•	-
iMOW® 5	NEW	IA01 011 1400	1,500	40	28	20 - 60 (electric)	75	55/65	50		Lithium-ion	83	14.0	48	61	2	•	•	•	•/-	•/-	•
iMOW® 5 EVO	NEW	IA01 011 1410	1,500	45 (55) ^②	28	20 - 60 (electric)	60	55/65	50		Lithium-ion	83	15.0	48	61	3	•	•	•	•/•	•/•	•
iMOW® 6	NEW	IA01 011 1430	3,000	40	28	20 - 60 (electric)	110	135/150	75		Lithium-ion	180	15.0	48	61	2	•	•	•	•/-	•/-	•
iMOW® 6 EVO	NEW	IA01 011 1440	3,000	45 (55) ^②	28	20 - 60 (electric)	90	135/150	75		Lithium-ion	180	15.0	48	61	3	•	•	•	•/•	•/•	•
iMOW® 7	NEW	IA01 011 1460	5,000	40	28	20 - 60 (electric)	160	220/240	80		Lithium-ion	259	15.0	48	61	2	•	•	•	•/-	•/-	•
iMOW® 7 EVO	NEW	IA01 011 1470	5,000	45 (55) ^②	28	20 - 60 (electric)	125	220/240	80		Lithium-ion	259	16.0	48	61	3	•	•	•	•/•	•/•	•

[•] Fitted as standard C = Communication P = Performance

Under ideal conditions (few obstacles, straightforward geometry and minimal gradients in the garden, moderate lawn growth)
 The all-terrain capability of iMOW® EVO models can be increased to tackle gradients up to 55% with the (IAOI 007 4700) iMOW® Upgrade Kit 10

Under ideal conditions (few obstacles, straightforward geometry and minimal gradients in the garden, moderate lawn growth), refers to the stated maximum area
 K-factor in accordance with Directive 2006/42/EC = 2.0 dB(A)

AND AERATORS

LAWN MOWERS IN DETAIL



TECHNOLOGY

01 4-IN-1 FUNCTION

Four applications in one lawn mower: cuttings are easily caught in the grass catcher box, rear discharge with closed flap, side discharge with side discharge extension, mulching with the integrated mulching insert (series 2) or integrated mulcher (series 4).

02 FLOW-OPTIMISED BLADE

the current height.

Only circulates the required amount of air. The minimised resistance enables longer battery life. An integrated target bending position protects the crankshaft against damage.

03 CENTRAL CUT-HEIGHT ADJUSTMENT Spring mounting means that your preferred cut-height can be easily adjusted in just a few steps. A scale shows

CONVENIENCE

04 COMFORT HANDLEBAR

The comfort handlebar guarantees easy handling while mowing lawns and removing the grass catcher box. The handlebar can be folded to save space during storage and transport. The handlebar can be adapted to the user's height without the need of tools.

05 FOLDING GRASS CATCHER BOX WITH FILL-LEVEL DISPLAY

The folding mechanism makes opening and emptying very easy. The airflow during mowing directs the cuttings into the grass catcher box and ensures dense filling. The slats in the basket direct the air onto the ground at the sides, meaning that the user and lawn mower are protected against swirled-up dirt. The fill-level display indicates when it is time for emptying.

SERIES 2 PETROL-DRIVEN LAWN MOWERS

- For use in your home garden
- For medium-sized lawns
- Robust powder-coated sheet steel housing
- Efficient engines





Petrol-driven lawn mower with a 46 cm cutting width, 4-in-1 function, side discharge, as well as mulching insert and multiblade for medium-sized lawns. Sheet steel housing, central cut-height adjustment, folding 2-setting height-adjustable comfort handlebar and 1-gear wheel drive for comfortable work. Including folding 52-litre grass catcher box with fill-level indicator.

Order number WB21 011 3410 RM 248 WB21 011 3400

NEW - AVAILABLE FROM SPRING 2024 **RM 253 T** 127 cm³ · 1.8 kW / 2.4 hp · 33.0 kg⁽³⁾ Petrol-driven lawn mower with a 51 cm cutting width, 4-in-1

function, side discharge, as well as mulching insert and multi-blade for mid-sized and large lawns. Sheet steel housing, central cut-height adjustment, folding 2-setting height-adjustable comfort handlebar and 1-gear wheel drive for comfortable work. Including folding 55-litre grass catcher box with fill-level indicator.

Order number WB22 011 3410 Additional RM 253 WB22 011 3400

SERIES 4 PETROL-DRIVEN LAWN MOWERS

- For more challenging applications in your home garden
- For medium-sized and larger lawns
- Housing made from durable polymer
- Powerful engines





NEW - AVAILABLE FROM SPRING 2024

RM 443 T

139 cm³ · 2.1 kW / 2.8 hp · 30.0 kg^①

Compact petrol-driven lawn mower with a 41 cm cutting width, 4-in-1 function, side discharge, as well as mulcher and multiblade for medium-sized lawns with lots of awkward corners. Plastic housing with plastic abrasion strips, central cut-height adjustment, folding 2-setting height-adjustable comfort handlebar and 1-gear wheel drive for comfortable work. Including folding 52-litre grass catcher box with fill-level indicator.

Order number	WB40 011 3410	
Additional versi	ons:	
RM 443	WB40 011 3400	
RM 443 V	WB40 011 3420	



RM 448 V

NEW - AVAILABLE FROM SPRING 2024

166 cm³ • 2.6 kW / 3.5 hp • 32.0 kg^①

Robust petrol-driven lawn mower with a 46 cm cutting width, 4-in-1 function, side discharge, as well as mulcher and multi-blade for medium-sized lawns. Plastic housing with plastic abrasion strips, central cut-height adjustment, folding 2-setting height-adjustable comfort handlebar and Vario wheel drive for comfortable work. Including folding 52-litre grass catcher box with fill-level indicator.

Order number Additional versions: RM 448 T	

WB42 011 3410 Order number WB42 011 3400 RM 453 T



FROM SPRING 2024 **RM 453 V**

NEW - AVAILABLE

166 cm³ • 2.6 kW / 3.5 hp • 33.0 kg^①

Large, robust, powerful petrol-driven lawn mower with a 51 cm cutting width, 4-in-1 function, side discharge, as well as mulcher and multi-blade for medium-sized lawns. Plastic housing with plastic abrasion strips, central cut-height adjustment, folding 2-setting height-adjustable comfort handlebar and Vario wheel drive for comfortable work. Including folding 55-litre grass catcher box with fill-level indicator.

PAGE **415**



iMOW® & LAWN MOWER CARE & CLEAN KIT

For optimum care and cleaning of your iMOW® robotic mower or lawn mower. Available both as a standard pack containing STIHL MultiClean, cleaning brushes and microfibre cloth and - in the Plus special value pack with additional microfibre cloth and carry bag.

T = single-gear wheel drive V = Vario wheel drive 1) Net weight excluding fuels and lubricants









SERIES R PETROL-DRIVEN LAWN MOWERS

- For challenging mowing applications in your grounds at home and in landscape gardening
- Special mowers for particular purposes
- Ideal for mulching or mowing with side discharge





RM 2 RT

149 cm³ · 2.2 kW / 3.0 hp · 30.0 kg^①

Easy-to-manoeuvre and efficient petrol-driven mulch mower with a 46 cm cutting width for mid-sized lawn areas. Cut-height adjustment by axle, super-soft handle, and frontwheel drive enable comfortable work. Quick Fix quick-release tensioners make it easy to fold the handlebars in for convenient transportation. Folding bar.

Order number	6357 011 3415	
Additional versions:		
RM 2 R	6357 011 3416	
RM 2 RC	6357 011 3425	



RM 3 RT

166 cm³ • 2.6 kW / 3.5 hp • 31.0 kg ^①

Very easy-to-manoeuvre multi-mower™ with side discharge and 48 cm cutting width for larger lawn areas. Three-wheel design with a pivoting front wheel. Cut-height adjustment by wheel at the front, by axle at the back. Super-soft handle and single-gear drive enable comfortable work.

Order number 6361 011 3416

- C = Comfort version
- R = Mulch mower
- T = single-gear wheel drive
- ① Net weight excluding fuels and lubricants ② Weight excluding battery
- 3 For explanation of symbols, see page 482

BATTERY LAWN MOWERS

• For use in your home garden and professional lawn care applications

- Low-noise and zero-emissions work thanks to STIHL lithium-ion batteries
- Very agile and easy to manoeuvre
- Cable-free and flexible lawn mowing



Lightweight, easy-to-manoeuvre battery lawn mower with a 33 cm cutting width for small areas of lawn. With flowoptimised blade, central cut-height adjustment and 2-level height-adjustable bar. Including folding 30-litre grass catcher box with fill-level indicator.

RMA 235 excluding battery and charger Order number 6311 011 1415



Lightweight, manoeuvrable battery lawn mower with a 37 cm cutting width for small to medium-sized areas of lawn. With flow-optimised blade, central cut-height adjustment as well as 2-setting height-adjustable folding comfort handlebar. Including folding 40-litre grass catcher box with fill-level indicator.

RMA 239 C excluding battery and charger

Order number 6320 011 1435

RMA 239 C set with AK 30 and AL 101

6320 011 1463 Order number

RMA 239 excluding battery and charger 6320 011 1430 RMA 239 set with AK 30 and AL 101 6320 011 1461

























NEW

AVAILABLE FROM SPRING 2024 **RMA 243** 36 V • 25.0 kg^①

Compact battery lawn mower with a 41 cm cutting width, 4-in-1 function, side discharge as well as mulching insert and multi-blade for small to medium-sized lawns in noise-sensitive environments. Sheet steel housing with EC motor, additional battery transport slot, central cut-height adjustment and folding 2-setting height-adjustable comfort handlebar. Including folding 52-litre grass catcher box with fill-level indicator.

RMA 243 excluding battery and charger Order number WA20 011 1400

RMA 243 set with AK 20 and AL 101 Order number WA20 011 1410



Battery lawn mower with 46 cm cutting width, 4-in-1 function, side discharge as well as mulching insert and multi-blade for medium-sized lawns in noise-sensitive environments. Sheet steel housing with EC motor, additional battery transport slot and single-gear wheel drive for convenient working. Central cut-height adjustment, folding 2-setting height-adjustable comfort handlebar. Including folding 52-litre grass catcher box with fill-level indicator.

RMA 248 T excluding battery and charger

WA21 011 1410 Order number

RMA 248 T set with AK 30 S and AL 101

WA21 011 1430 Order number

RMA 248 excluding battery and charger WA21 011 1400

RMA 248 set with AK 20 and AL 101 WA21 011 1420

R = Lawn roller

T = single-gear wheel drive V = Vario wheel drive

 Weight excluding battery ② For explanation of symbols, see page 482



Large battery lawn mower with 51 cm cutting width, 4-in-1 function, side discharge as well as mulching insert and multiblade for medium-sized lawns in noise-sensitive areas. Sheet steel housing with EC motor, additional battery transport slot and single-gear wheel drive for convenient working. Central cut-height adjustment, folding 2-setting height-adjustable comfort handlebar. Including folding 55-litre grass catcher box with fill-level indicator.

WA22 011 1430

RMA 253 T excluding battery and charger

WA22 011 1410 Order number

RMA 253 T set with AK 30 S and AL 101

Order number

RMA 253 excluding battery and charger WA22 011 1400

RMA 253 set with AK 30 S and AL 101 WA22 011 1420



Compact battery lawn mower with a 41 cm cutting width, 4-in-1 function, side discharge, as well as mulcher and multiblade for medium-sized lawns with lots of awkward corners. Plastic housing with plastic abrasion strips, central cut-height adjustment, as well as folding 2-setting height-adjustable comfort handlebar. With flow-optimised blade and automatic speed control for longer battery life. Electric Vario wheel drive for comfortable work. Including folding 52-litre grass catcher box with fill-level indicator.

WA40 011 1440

RMA 443 V excluding battery and charger

WA40 011 1420 Order number

RMA 443 V set with AK 30 S and AL 101

Order number

RMA 443 excluding battery and charger WA40 011 1400

RMA 443 set with AK 30 S and AL 101 WA40 011 1435



Highly maneuverable and efficient battery lawn mower with a 46 cm cutting width for small and medium-sized areas of lawn. With central cut-height adjustment and easily adjustable handle bar for user comfort. Usable for four applications: mowing, mulching, catching and grass side discharge. With robust steel housing, optional Eco mode, additional battery transportation slot and 60-litre textile grass catcher box.

RMA 460 excluding battery and charger Order number 6368 011 1402

NEW



Powerful battery lawn mower with 46 cm cutting width, 4-in-1 function, side discharge, as well as mulcher and multi-blade for medium-sized lawns. Plastic housing with plastic abrasion strips, central cut-height adjustment, as well as folding 2-setting height-adjustable comfort handlebar. With flow-optimised blade and automatic speed control for longer battery life. Electric Vario wheel drive for comfortable work. Including folding 52-litre grass catcher box with fill-level indicator.

RMA 448 V excluding battery and charger

WA41 011 1400 Order number

RMA 448 V set with AK 30 S and AL 101

WA41 011 1430











NEW

36 V • 27.0 kg^①







Compact battery lawn mower with a 41 cm cutting width, 4-in-1 function, side discharge, as well as mulcher and multiblade for medium-sized lawns. Plastic housing with plastic abrasion strips, central cut-height adjustment, as well as folding 2-setting height-adjustable comfort handlebar. With flowoptimised blade and automatic speed control for longer battery life. Electric Vario wheel drive as well as digital HMI control function for comfortable work. Two active battery slots to enable two batteries to be used sequentially. Including folding 52-litre grass catcher box with fill-level indicator.

RMA 443 PV excluding battery and charger WA40 011 1410 Order number

RMA 443 PV set with AP 300 S and AL 301 Order number WA40 200 0002



Powerful battery lawn mower with 46 cm cutting width, 4-in-1 function, side discharge, as well as mulcher and multi-blade for medium-sized lawns. Plastic housing with plastic abrasion strips, central cut-height adjustment, as well as folding 2-setting height-adjustable comfort handlebar. With flowoptimised blade and automatic speed control for longer battery life. Electric Vario wheel drive as well as digital HMI control function for comfortable work. Two active battery slots to enable two batteries to be used sequentially. Including folding 52-litre grass catcher box with fill-level indicator.

RMA 448 PV excluding battery and charger Order number WA41 011 1420



Large, powerful battery lawn mower with 51 cm cutting width, 4-in-1 function, side discharge, as well as mulcher and multi-blade for medium-sized lawns. Plastic housing with plastic abrasion strips, central cut-height adjustment, as well as folding 2-setting height-adjustable comfort handlebar. With flow-optimised blade and automatic speed control for longer battery life. Electric Vario wheel drive and digital HMI control function for comfortable work. Two active battery slots to enable two batteries to be used sequentially. Including folding 55-litre grass catcher box with fill-level indicator.

RMA 453 PV excluding battery and charger

Order number **WA42 011 1400**

NEW

SPRING 2024

36 V • 29.0 kg^①

RMA 2 RPV 36 V • 23.0 kg^① Lightweight and easy-to-manoeuvre mulch mower with a 46 cm cutting width for medium-sized areas of lawn. Cut-height adjustment by axle, quick-fix quick-release tensioner and folding handlebar. Electric Vario wheel drive for comfortable work. The maximum working speed can be adjusted using a lever on the handlebar, with six levels available. With two active battery slots for serial discharge

RMA 2 RPV excluding battery and charger

6357 011 1415 Order number

RMA 2 RV excluding battery and charger 6357 011 1410



STURDY PROFESSIONAL BATTERY LAWN MOWER



For regular care of lawns particularly in noise-sensitive areas such as residential locations, schools, and hospital gardens. 63 cm cutting width, 2-blade flow-optimised mowing unit, cut-height adjustment by wheel, electric Vario wheel drive, and height-adjustable folding comfort handlebar. 80-litre grass catcher box with fill-level indicator.

36 V • 44.0 kg^①

RMA 765 V excluding battery and charger Order number 6392 011 1400

NEW RMA 765 V set with AR 3000 L + AL 501 Order number 6392 200 0008

NEW RMA 765 V set with

2 × AP 500 S + AL 501 + ADA 1000 Order number 6392 200 0012



- P = Performance
- R = Mulch mower
- V = Vario wheel drive
- Weight excluding battery 2 For explanation of symbols, see page 482

ACCESSORIES FOR LAWN MOWERS

- Extension set for mulching and catching
- Equipment for making work easier
- Protective devices

MULCHING KIT

Mulching kit with multi-blade and mulching attachment To select the right mulching kit for your lawn mower, please note the information in the footnotes.



AMK 039 for RMA 239 C Order number 6909 007 1081

AMK 043 for series 4 models with a 41 cm cutting width ^① Order number 6909 007 1083

AMK 443 for series 4 battery lawn mowers with a 41 cm cutting width ²

Order number 6909 007 1038

AMK 048 for series 4 models with a 46 cm cutting width $^{\ \ \ \ \ \ \ \ \ \ \ }$

Order number 6909 007 1034

AMK 448 for series 4 battery lawn mowers with

a 46 cm cutting width $^{\textcircled{4}}$ Order number 6909 007 1039

AMK 065 for RMA 765 V

Order number 6909 007 1063

ADC 048

Disc cutter plate with 4 oscillating blades (Ø 48 cm)

For the RM 3 RT

Order number **6909 700 5107**




NEW

ADA 1000

Double battery slot adapter for using two AP batteries. Automatic switching to the second battery as soon as the first is flat. AP batteries not included.

For BGA 300 $^{\odot}$ and RMA 765 V Order number 6909 400 4300





① Cannot be used for battery lawn mowers in the .2 generation: 6338 011 1404, 6338 011 1405, 6338 011 1430, 6338 011 1435 ② Can only be used for battery lawn mowers in generation .2: 6338 011 1404, 6338 011 1405, 6338 011 1435

[©] Cannot be used for series 2 models or for battery lawn mowers in the .2 generation: 6358 011 1430, 6358 011 1435

© Can only be used for battery lawn mowers in generation .2: 6358 011 1435

© Full functionality only available with BGA 300 from generation .1 onward (BA03 011 5910). With BGA 300 in generation .0 (BA03 011 5900), the second battery slot is not automatically switched to.

		Order number	Lawn areas up to (m^2)	Cutting width (cm)	Cutting height (mm)	Mulching function	Grass catcher box (I)	Drive (km/h)	۱	Engine type	Displacement (cm³)	Rated output (kW / hp)	Working speed (rpm)	Weight [©] (kg)	Guaranteed sound power level (dB(A))	Measured sound pressure level (dB(A))	Sound pressure level uncertainty $^{\odot}$ (dB(A))	Vibration level (m/s^2)	Vibration level uncertainty $^{\odot}$ ($^{ m I}$	Comfort handlebar	Folding grass catcher box	Central cut-height adjustment	Super-soft handle	Multi-blade
SERIES 2 PETRO									_															
RM 248	NEW ³	WB21 011 3400	1,200	46	20 – 100 (7-setting, central)	•	52	-		STIHL EVC 205	127	1.8 / 2.4	2,800	30.0	96	83	2	2.8	1.4	•	•	•	-	•
RM 248 T	NEW ³	WB21 011 3410	1,200	46	20 - 100 (7-setting, central)	•	52	T/3.5		STIHL EVC 205	127	1.8 / 2.4	2,800	32.0	94	80	2	2.8	1.4	•	•			•
RM 253	NEW ³	WB22 011 3400	1,800	51	20 - 100 (7-setting, central)	•	55	-		STIHL EVC 205	127	1.8 / 2.4	2,800	31.0	97	84	2	5.5	2.2	•	•	•	-	•
RM 253 T	NEW ³	WB22 011 3410	1,800	51	20 - 100 (7-setting, central)	•	55	T/3.5		STIHL EVC 205	127	1.8 / 2.4	2,800	33.0	97	84	2	5.5	2.2	•	•	•	-	•
SERIES 4 PETRO																								
RM 443	NEW ³	WB40 011 3400	1,200	41	20 - 100 (7-setting, central)	•	52	-		STIHL EVC 200 C	139	2.1 / 2.8	2,800	28.0	93	80	2	4.4	2.2	•	•	•		•
RM 443 T	NEW ³	WB40 011 3410	1,200	41	20 - 100 (7-setting, central)	•	52	T/3.5		STIHL EVC 200 C	139	2.1 / 2.8	2,800	30.0	95	82	2	5.0	2.5	•	•	•	-	•
RM 443 V	NEW ³	WB40 011 3420	1,200	41	20 - 100 (7-setting, central)	•	52	V/2.4 - 4.6		STIHL EVC 200 C	139	2.1 / 2.8	2,800	31.0	95	82	2	5.0	2.5	•	•	•	-	•
RM 448 T	NEW ³	WB41 011 3400	1,200	46	20 - 100 (7-setting, central)	•	52	T/3.5		STIHL EVC 300	166	2.6 / 3.5	2,800	32.0	96	83	2	4.4	2.2	•	•	•	-	•
RM 448 V	NEW ³	WB41 011 3410	1,200	46	20 - 100 (7-setting, central)	•	52	V/2.4 - 4.6		STIHL EVC 300	166	2.6 / 3.5	2,800	32.0	96	83	2	4.4	2.2	•	•	•	-	•
RM 453 T	NEW ³	WB42 011 3400	1,200	51	20 - 100 (7-setting, central)	•	55	T/3.5		STIHL EVC 300	166	2.6 / 3.5	2,800	32.0	96	83	2	4.4	2.2	•	•	•	-	•
RM 453 V	NEW ³	WB42 011 3410	1,200	51	20 - 100 (7-setting, central)	•	55	V/2.4 - 4.6		STIHL EVC 300	166	2.6 / 3.5	2,800	33.0	96	83	2	4.4	2.2	•	•	•	-	•
SERIES R PETRO	OL-DRIVEN	LAWN MOWERS																						
RM 2 R		6357 011 3416	1,500	46	28 - 85 (4-setting, by axle)	•	-			STIHL EVC 200	139	2.1 / 2.8	2,800	23.0	91	79	2	7.9	3.16	-	-	-	-	-
RM 2 RC		6357 011 3425	1,500	46	28 - 85 (4-setting, by axle)	•	-	-		Kohler series HD 675 OHV SC	149	2.2 / 3.0	2,800	27.0	91	79	2	4.4	2.2	-	-	-	•	-
RM 2 RT		6357 011 3415	1,500	46	28 - 85 (4-setting, by axle)	•	-	T/3.5		Kohler series HD 675 OHV SC	149	2.2 /3.0	2,800	30.0	91	79	2	4.4	2.2	-	-	-	•	-
RM 3 RT		6361 011 3416	2,000	48	25 - 80 (5-setting, axle, single-wheel)	•	-	T/3.5		STIHL EVC 300	166	2.6 / 3.5	2,800	31.0	95	79	2	4.8	2.4	-	-	-	•	-



Fitted as standard
 Retrofittable (accessory)

C = Comfort version R = Mulch mower

T = single-gear wheel drive V = Vario wheel drive

Net weight excluding fuels and lubricants
 Uncertainties in accordance with Directive 2006/42/EC
 Available from spring 2024

		Order number	Lawn areas up to (m^2)	Cutting width (cm)	Cutting height (mm)	Mulching function	Grass catcher box (I)	Drive (km/h)	Engine type/STIHL battery power system	Working speed (rpm)	Weight (kg)	Guaranteed sound power level (dB(A))	Measured sound pressure level (dB(A))	Sound pressure level uncertainty $^{\odot}$ (dB(A))	Vibration level (m/s²)	Vibration level uncertainty $^{\odot}$ (m/s²)	Eco mode	Comfort handlebar	Folding grass catcher box	Central cut-height adjustment	Flow-optimised blade
BATTERY LAWN M	OWERS																				
RMA 235	NEW	6311 011 1415	-	33	25 - 65 (5-setting, central)	-	30	-	AK-System	3,400	13.0 ^③	90	76	3	1.8	0.9	-	-	•	•	•
RMA 239	NEW	6320 011 1430	-	37	30 - 70 (5-setting, central)	0	40	-	AK-System	3,350	14.0 ^③	91	76	2	1.4	0.7	-	-	•	•	•
RMA 239 SET with AK 30 + AL 101	NEW	6320 011 1461	330 ^①	37	30 – 70 (5-setting, central)	0	40	-	AK-System	3,350	15.2 ^(d)	91	76	2	1.4	0.7	-	-	•	•	•
RMA 239 C	NEW	6320 011 1435	-	37	30 – 70 (5-setting, central)	0	40	-	AK-System	3,350	15.0 ^③	91	76	2	1.4	0.7	-	•	•	•	•
RMA 239 C SET with AK 30 + AL 101	NEW	6320 011 1463	330 ^①	37	30 – 70 (5-setting, central)	0	40	-	AK-System	3,350	16.2 [@]	91	76	2	1.4	0.7	-	•	•	•	•
RMA 243	NEW [®]	WA20 011 1400	-	41	20 - 100 (7-setting, central)	•	52	-	AK-System	3,000	25.0 ^③	96	83	2	1.8	0.9	-	•	•	•	•
RMA 243 SET with AK 20 + AL 101	NEW [®]	WA20 011 1410	230 [©]	41	20 - 100 (7-setting, central)	•	52	-	AK-System	3,000	26.2 [@]	96	83	2	1.8	0.9	-	•	•	•	•
RMA 248	NEW [®]	WA21 011 1400	-	46	20 - 100 (7-setting, central)	•	52	-	AK-System	3,000	27.0 ^③	96	83	2	1.8	0.9	-	•	•	•	•
RMA 248 SET with AK 20 + AL 101	NEW [®]	WA21 011 1420	220 [©]	46	20 - 100 (7-setting, central)	•	52	-	AK-System	3,000	28.2 [@]	96	83	2	1.8	0.9	-	•	•	•	•
RMA 248 T	NEW [®]	WA21 011 1410	-	46	20 - 100 (7-setting, central)	•	52	T/3.5	AK-System	3,000	29.0 ^③	96	83	2	1.8	0.9	-	•	•	•	•
RMA 248 SET with AK 30 S + AL 101	NEW [®]	WA21 011 1430	340 ^①	46	20 - 100 (7-setting, central)	•	52	T/3.5	AK-System	3,000	30.3 [@]	96	83	2	1.8	0.9	-	•	•	•	•
RMA 253	NEW ⁽⁵⁾	WA22 011 1400	-	51	20 - 100 (7-setting, central)	•	55	-	AK-System	2,700	28.0 ^③	96	81	2	1.8	0.9	-	•	•	•	•
RMA 253 SET with AK 30 S + AL 101	NEW [®]	WA22 011 1420	275 ^①	51	20 - 100 (7-setting, central)	•	55	-	AK-System	2,700	29.3 [@]	96	83	2	1.8	0.9	-	•	•	•	•
RMA 253 T	NEW ⁽⁵⁾	WA22 011 1410	-	51	20 - 100 (7-setting, central)	•	55	T/3.5	AK-System	2,700	30.0 ^③	96	81	2	1.8	0.9	-	•	•	•	•
RMA 253 T with AK 30 S + AL 101	NEW [®]	WA22 011 1430	325 ^①	51	20 - 100 (7-setting, central)	•	55	T/3.5	AK-System	2,700	31.0 ^③	96	83	2	1.8	0.9	-	•	•	•	•
RMA 443	NEW [®]	WA40 011 1400	-	41	20 - 100 (7-setting, central)	•	52	-	AK-System	3,000	24.0 ^③	91	78	2	2.2	1.1	•	•	•	•	•
RMA 443 SET with AK 30 S + AL 101	NEW [©]	WA40 011 1435	300 ^①	41	20 - 100 (7-setting, central)	•	52	-	AK-System	3,000	25.2 [@]	96	83	2	1.8	0.9	•	•	•	•	•
RMA 443 V	NEW ³	WA40 011 1420	-	41	20 - 100 (7-setting, central)	•	52	V/2.0 - 4.5	AK-System	3,000	26.0 ^③	91	78	2	2.2	1.1	•	•	•	•	•
RMA 443 V SET with AK 30 S + AL 101	NEW [©]	WA40 011 1440	350 ^①	41	20 – 100 (7-setting, central)	•	52	V/2.0 - 4.5	AK-System	3,000	27.3 [ⓐ]	96	83	2	1.8	0.9	•	•	•	•	•

Fitted as standardRetrofittable (accessory)

C = Comfort version P = Performance

T = single-gear wheel drive V = Vario wheel drive

① Area coverage from one full battery charge in optimum conditions. In addition to the type of battery used, other factors influence the actually achievable area coverage, such as the lawn surface properties (obstacles, geometry), grass height and moisture level, the working speed, mulching, etc. The area coverage can be increased by recharging or using multiple rechargeable batteries.

③ Weight excluding battery

Weight including battery, excluding charger

		Order number	Lawn areas up to (m^2)	Cutting width (cm)	Cutting height (mm)	Mulching function	Grass catcher box (I)	Drive (km/h)	ı	STIHL battery power system	Working speed (rpm)	Weight (kg)	Guaranteed sound power level (dB(A))	Measured sound pressure level (dB(A))	Sound pressure level uncertainty $^{\odot}$ (dB(A))	Vibration level (m/s²)	Vibration level uncertainty $^{\odot}$ (m/s²)	Eco mode	Comfort handlebar	Folding grass catcher box	Central cut-height adjustment	Flow-optimised blade	Super-soft handle
BATTERY LAWN MOWERS																							
RMA 443 PV	NEW ⁽⁵⁾	WA40 011 1410	-	41	20 - 100 (7-setting, central)	•	52	V / 2.0 - 4.5		AP-System	3,000	27.0 ^③	91	77	2	1.8	0.9	•	•	•	•	•	-
RMA 443 PV SET with AP 300 S + AL 301	NEW [®]	WA40 200 0002	530 ^①	41	20 - 100 (7-setting, central)	•	52	V/2.0 - 4.5		AP-System	3,000	28.8 [@]	91	77	2	1.8	0.9	•	•	•	•	•	-
RMA 448 V	NEW ^⑤	WA41 011 1400	-	46	20 - 100 (7-setting, central)	•	52	V / 2.0 - 4.5		AK-System	3,000	27.0 ^③	91	78	2	2.2	1.1	•	•	•	•	•	-
RMA 448 V SET with AK 30 S + AL 101	NEW [©]	WA41 011 1430	340 ^①	46	20 - 100 (7-setting, central)	•	52	V/2.0 - 4.5		AK-System	3,000	28.3 [@]	96	83	2	1.8	0.9	•	•	•	•	•	-
RMA 448 PV	NEW [®]	WA41 011 1420	-	46	20 - 100 (7-setting, central)	•	52	V/2.0 - 4.5		AP-System	3,000	27.0 ^③	95	82	2	1.8	0.9	•	•	•	•	•	_
RMA 448 PV SET with AP 300 S + AL 301	NEW [®]	WA41 200 0000	510 [®]	46	20 - 100 (7-setting, central)	•	52	V / 2.0 - 4.5		AP-System	3,000	28.8 [@]	95	82	2	1.8	0.9	•	•	•	•	•	-
RMA 453 PV	NEW [®]	WA42 011 1400	-	51	20 - 100 (7-setting, central)	•	55	V / 2.0 - 4.5		AP-System	2,700	29.0 ^③	95	82	2	1.8	0.9	•	•	•	•	•	-
RMA 460		6368 011 1402	-	46	35 - 90 (7-setting, central)	•	60	-		AK-System	3,200	25.0 ^③	96	85	3	1.40	0.70	•	-	-	•	-	_
RMA 765 V		6392 011 1400	-	63	25 - 100 (8-setting, single-wheel)	0	80	V/0-5.5		AP-System	3,300	44.0 ^③	93	84	3	1.4	0.7	•	•	-	-	•	•
RMA 765 V SET with AR 3000 L + AL 501	NEW	6392 200 0008	3,100 ^①	63	25 - 100 (8-setting, single-wheel)	0	80	V/0-5.5		AP-System	3,300	53.5	93	84	3	1.4	0.7	•	•	-	-	•	•
RMA 765 V SET with 2 × AP 500 S, AL 501 + ADA 100	O NEW	6392 200 0012	800 ^①	63	25 - 100 (8-setting, single-wheel)	0	80	V/0-5.5		AP-System	3,300	49.0 [@]	93	84	3	1.4	0.7	•	•	-	-	•	•
RMA 2 RV		6357 011 1410	-	46	25 - 85 (4-setting, by axle)	•	-	V/2.0 - 4.5		AP-System	3,150	23.0 ^③	88	74	2	1.4	0.7	•	-	-	-	-	•
RMA 2 RPV		6357 011 1415	_	46	25 - 85 (4-setting, by axle)	•	_	V/2.0 - 4.5		AP-System	3,150	23.0 ^③	88	74	2	1.4	0.7	•	-	-	-	-	•



Fitted as standardRetrofittable

(accessory)

P = Performance R = Mulch mower (for RMA 2 RPV) V = Vario wheel drive

① Area coverage from one full battery charge in optimum conditions. In addition to the type of battery used, other factors influence the actually achievable area coverage, such as the lawn surface properties (obstacles, geometry), grass height and moisture level, the working speed, mulching, etc. The area coverage can be increased by recharging or using multiple rechargeable batteries.

AERATORS IN DETAIL



TECHNOLOGY

01 STIHL LITHIUM-ION BATTERY TECHNOLOGY Operation with STIHL AK batteries enables comfortable and low-noise work.

CONVENIENCE

- O2 HEIGHT-ADJUSTABLE HANDLEBAR
 In the RLA 240 and RLE 240, the handlebar can be
 easily adjusted to four different heights. In addition, it
 is foldable in three places, enabling easy transport and
 space-saving storage.
- **03** GRASS CATCHER BOX

 The 50-litre grass catcher box is made from a tearproof woven textile. The steel frame with carry handle ensures stability and makes it comfortable to carry.

AERATORS AND ACCESSORIES

- For private use
- For removing lawn thatch and moss
- To improve lawn quality
- Easy to manoeuvre





RLA 240 36 V · 15.0 kg^②

Compact battery aerator for scarifying and combing smaller areas of lawn. Central adjustment of the working depth by means of a rotary switch on the housing, handlebar with 4-setting height adjustment, 34 cm working width, 16 blades. Including an aerator roller and 50-litre grass catcher box.

RLA 240 excluding battery and charger Order number 6291 011 6600

RLA 240 set with AK 30 and AL 101 Order number **6291 200 0006**

RLA 240 set with 2 × AK 30 and AL 101 Order number **6291 200 0003**



Catcher box Engine type/STIHL battery p Rated output (W)/rated spee

Rated output (W) / rated speed (rpm) Weight (kg) Guaranteed sound power level (dB(A))

BATTERY LAWN	SATTERY LAWN AERATOR														
RLA 240	6291 011 6600	-	34	-7.5 to +7.5 central, infinitely variable	•	AK-System	900/3,650	15.0 ^②	92	75	3	4.8	2.4	•	•
RLA 240 SET with AK 30 + AL 101	6291 200 0006	500 [@]	34	-7.5 to +7.5 central, infinitely variable	•	AK-System	900/3,650	16.3 ^③	92	75	3	4.8	2.4	•	•
RLA 240 SET with 2 × AK 30 + AL 101	6291 200 0003	1,000 [@]	34	-7.5 to +7.5 central, infinitely variable	•	AK-System	900/3,650	17.6 ^③	92	75	3	4.8	2.4	•	•

- Fitted as standard
- o Retrofittable (accessory)
- ① Uncertainties in accordance with Directive 2006 / 42 / EC
- Weight excluding battery
- ③ Weight including battery, excluding charger
- When using the AK 30 with a recharging process and working an area only in one direction (no crossing-over)
 For explanation of symbols, see page 482

Please note that not all products are equipped with the features presented here. Only the most important features are described on this page. For further explanations and information, see from page 482 and online at **stihl.com**.



~₩











27.2 cm³ · 0.65 kW / 0.9 hp · 4.2 kg^① Lightest brushcutter in the STIHL

range. Ideal for trimming grass edges. Single-handed multi-function handle, loop handle, STIHL 2-MIX engine, retrofittable with STIHL ElastoStart.

Order number 4140 012 2353

FS 40

27.2 cm³ · 0.7 kW / 1.0 hp · 4,4 kg^①

With simplified starting system, for mowing smaller areas of grass. Single-handed multi-function handle, loop handle, STIHL 2-MIX engine.

Order number 4144 011 2309





FS CARE & CLEAN KIT

PAGE **415**

For optimal care and cleaning of STIHL brushcutters and clearing saws. Available as a sample pack and a special value pack.

1) Weight excluding fuel, cutting tool and guard

BRUSHCUTTERS AND CLEARING SAWS IN DETAIL



01 STIHL 2-MIX ENGINE

The STIHL 2-MIX engine is both powerful and economical. Separating the exhaust emissions from the unburnt gas minimises flushing losses, thereby increasing power output while reducing consumption.

02 STIHL M-TRONIC

TECHNOLOGY

For a cold start STIHL M-Tronic only needs one start position on the combi-lever. After starting, you can immediately power up to full speed. The amount of fuel required is precisely calculated by the system and supplied as needed. Otherwise, start in position I as usual.

03 STIHL ERGOSTART Ensures comfortable and effortless starting, without needing to jerk the cord - The spring between the start-up pulley and the crankshaft absorbs the load peaks during start-up.

04 STIHL ANTI-VIBRATION SYSTEM

Makes the tool comfortable to use. Buffer and spring elements reduce the transfer of engine vibrations. Available as standard as a 1-point version and from the FS 311 also as a 4-point version.

05 ADVANCE GRIP CONTROL HANDLE New ergonomic control handles for low-fatigue work and the option to change the handle position

• High-performance entry-level power tools for domestic use • For mowing small areas of grass • For trimming lawn edges • Easy to start

• With curved or straight shaft

PETROL-DRIVEN


BRUSHCUTTERS

FOR TRIMMING

GRASS



Please note that not all products are equipped with the features presented here. Only the most important features are described on this page. For further explanations and information, see from page 482 and online at stihl.com.











27.2 cm³ · 0.8 kW / 1.1 hp · 4.4 kg^①

With simplified start-up sequence. Single-handed multi-function handle, loop handle, tool-free handle adjustment, STIHL 2-MIX engine.



Order number 4144 011 2314

FS 50 C-E

FS 55 R

27.2 cm³ · 0.75 kW / 1.0 hp · 4,4 kg^①

4144 011 2315

For comfortable operation where space is limited. Single-handed multi-function handle, loop handle with barrier bar, STIHL 2-MIX engine, harness.



Order number

Additional versions 4140 200 0522 FS 55



R = Loop handle

APPROPRIATE FUELS AND LUBRICANTS

SEE FROM PAGE 404


C = Comfort version E = STIHL ErgoStart 1) Weight excluding fuel, cutting tool and guard

PETROL-DRIVEN BRUSHCUTTERS FOR GARDEN MAINTENANCE

- For larger gardens and grounds
- For mowing larger areas of grass
- High-performance power tools with various cutting tools



FS 56 R 27.2 cm³ · 0.8 kW / 1.1 hp · 4.7 kg^① For comfortable operation where space is limited. Single-handed multi-function handle, loop handle with barrier bar, STIHL 2-MIX engine, harness.





4144 200 0095 FS 56 C-E

FS 70 C-E

FS 70 RC-E

27.2 cm³ · 0.9 kW / 1.2 hp · 5.4 kg^①

For mowing large areas of tough grass. STIHL ErgoStart, singlehanded multi-function handle, ergonomic bike handle, STIHL 2-MIX engine, harness.

Order number 4144 200 0076 Additional versions

4144 200 0105

FS 85 **25.4** cm³ • **0.95** kW / 1.3 hp • **5.3** kg ^① Powerful brushcutter for mowing around the home and garden. STIHL 1-point anti-vibration system, STIHL ElastoStart, multi-function handle and mowing guide.



FS 89

28.4 cm³ • **0.95** kW / 1.3 hp • **5.8** kg^①

For working on areas of tough grass. A simplified start-up sequence for convenient starting, single-handed multi-function handle, ergonomic bike handle (mowing handle), STIHL 4-MIX® engine with larger tank for longer runtime, flexible drive shaft, double shoulder harness.

Order number 4180 200 0540

FS 160

29.8 cm³ • 1.4 kW / 1.9 hp • 7.4 kg^①

Powerful clearing saw for working on large areas of tough grass. Anti-vibration system, multi-function handle, bike handle.



Order number 4119 200 0019







- Very robust, powerful and high-torque
- For mowing large areas of long grass
- For clearing weeds
- For tree cultivation
- Also for overgrown thickets and bushes



28.4 cm³ · 0.95 kW / 1.3 hp · 5.8 kg^①

For working on areas of tough grass. A simplified start-up sequence for convenient starting, single-handed multi-function handle, ergonomic bike handle (mowing handle), STIHL 4-MIX® engine with large tank for long battery life, rigid drive shaft, double shoulder harness.



FS 94 C-E

24.1 cm³ · 0.9 kW / 1.2 hp · 4.9 kg^①

Order number 4180 200 0547

The most lightweight brushcutter in this segment. STIHL 1-point antivibration system, STIHL ErgoStart, single-handed multi-function handle, ergonomic bike handle, STIHL ECOSPEED, STIHL 2-MIX engine, straight shaft, double shoulder harness.



4149 200 0076 Order number

FS 94 RC-E

4149 200 0081



C IN THE PRODUCT NAME STANDS FOR COMFORT FEATURE

Many STIHL tools are fitted with special comfort features as standard; these can be identified by the C in the product name, e.g. FS 261 C-E. The E denotes STIHL ErgoStart.

C = Comfort version E = STIHL ErgoStart 1) Weight excluding fuel, cutting tool and guard

R = Loop handle



FS 111

31.4 cm³ • 1.05 kW / 1.4 hp • 5.8 kg^①

Powerful battery brushcutter for working on large areas of tough grass. Simplified start-up process for convenient starting, ergonomic bike handle (mowing handle), STIHL 4-MIX® engine with large tank for long battery life, rigid drive shaft, double shoulder harness.

Order number 4180 200 0555

30.8 cm³ · 1.3 kW / 1.8 hp · **6.3 kg**^①

For mowing large areas and tough

grass. STIHL anti-vibration system,

STIHL ElastoStart, single-handed

multi-function handle, ergonom-

ic bike handle, tool-free handle

Order number 4134 200 0074

adjustment, harness.

FS 120



Order number 4134 200 0411

adjustment, harness.

FS 120 R

30.8 cm³ • 1.3 kW / 1.8 hp • 6.0 kg ^①

For mowing large areas and tough

grass. STIHL anti-vibration system,

STIHL ElastoStart, single-handed

multi-function handle, loop handle

with barrier bar, tool-free handle

FS 131

36.3 cm³ · 1.4 kW / 1.9 hp · 5.8 kg^①

Very powerful battery brushcutter for working on large areas of tough grass. Simplified start-up process for convenient starting, ergonomic bike handle (mowing handle), STIHL 4-MIX® engine with large tank for long battery life, rigid drive shaft, double shoulder harness.

Order number 4180 200 0572



OUR SOLUTIONS FOR EFFECTIVE WEEDING

We offer multiple solutions for the effective, low-spin removal of weeds and grass from various substrates. You can choose between the RG rotary cutting head attachment for brushcutters or the RGA 140 battery rotary cutting head from the STIHL AP-System. We also offer the RG-KM rotary cutting head attachment for your petrol or battery KombiEngine.

RG-KM rotary cutting head for KombiEngines on page 174.

RGA 140 battery rotary cutting head on page 261. RG rotary cutting head for brushcutters on page 269.







on large areas of tough grass. Anti-vibration system, singlehanded multi-function handle, ergonomic bike handle.



BRUSHCUTTERS AND CLEARING SAWS

FS 235

36.3 cm³ • **1.55** kW / 2.1 hp • **6.8** kg^①

Outstanding mowing power. For mowing and harvesting grass and scrub. Sturdy and equipped with characteristically high output. STIHL 1-point anti-vibration system, automatic decompression, STIHL 2-MIX engine and single-handed multi-function handle, ergonomic bike handle.

4151 200 0015 Order number



For tough and extensive mowing work. STIHL 1-point anti-vibration system, STIHL ElastoStart, singlehanded multi-function handle, ergonomic bike handle, tool-free handle adjustment.



38.9 cm³ · 1.9 kW / 2.6 hp · 7.9 kg^① Powerful clearing saw for working on large areas of tough grass. Anti-vibration system, single-handed multi-function handle, ergonomic bike handle.

4119 200 0067 Order number

FS 280



40.2 cm³ • 1.55 kW / 2.1 hp • 7.3 kg¹

Robust and powerful clearing saw for mowing grass and scrub with grass cutting blade or mowing line. New with cruise control function,

ergonomic bike handle and multi-function control grip for very comfortable working. With double shoulder harness.

Order number 4151 200 0041



37.7 cm³ • 1.7 kW / 2.3 hp • 7.1 kg^①



Ideal for agricultural and horticultural work. STIHL 1-point antivibration system, STIHL ErgoStart, single-handed multi-function handle, ergonomic bike handle (mowing handle), tool-free handle adjustment, STIHL 2-MIX engine, straight shaft, solid drive shaft, double shoulder harness.

Order number 4147 200 0358






41.6 cm³ · 2.0 kW / 2.7 hp · 7.8 kg^①

Order number 4134 200 0090



For tough and extensive mowing work. Cutting circle diameter of 300 mm with brush knife, cutting circle diameter extends to a maximum of 520 mm with line mowing tool, STIHL 1-point anti-vibration system, STIHL ErgoStart. Ergonomic bike handle with new extremely ergonomic ADVANCE Grip singlehanded multi-function handle with comfortable gripping surfaces and thumb rest for low-fatigue flexible work, with tool-free handle adjustment. STIHL 2-MIX engine. With double shoulder harness.

Order number 4147 200 0593



FS 290 38.9 cm³ • **2.0** kW / 2.7 hp • **7.9** kg^① Powerful clearing saw for working on large areas of tough grass. Antivibration system, single-handed multi-function handle, ergonomic bike handle.



Robust and powerful clearing saw for mowing work in matted grass and scrub. 4-point anti-vibration system, single-handed multifunction handle, ergonomic bike handle.



FS 350

Order number

40.2 cm³ · 1.6 kW / 2.2 hp · 7.3 kg^①

4134 200 0410

Robust and powerful clearing saw for mowing work in matted grass and scrub. 4-point anti-vibration system, single-handed multifunction handle, ergonomic bike handle.



Order number 4134 200 0399

NEW FS 351

37.7 cm³ · 1.7 kW / 2.3 hp · 8.8 kg^①

Robust and powerful clearing saw for mowing work in matted grass and scrub. 4-point anti-vibration system, economic 2-MIX engine with simplified start-up sequence for convenient starting, single-handed multi-function handle, ergonomic bike handle.



FS 380

40.2 cm3 · 2.0 kW / 2.7 hp · 7.3 kg^①

Robust and powerful clearing saw for mowing work in matted grass and scrub. 4-point anti-vibration system, single-handed multifunction handle, ergonomic bike handle.

4134 200 0408 Order number

FS 450

44.3 cm³ · 2.1 kW / 2.9 hp · 8.0 kg^①

Particularly powerful clearing saw for working in challenging areas of tough grass and scrub. Great for sawing jobs. 4-point anti-vibration system, multi-function handle, bike handle.

Order number 4128 200 0172

CLEARING SAWS

- For landscape maintenance and forestry
- Powerful, comfortable and long-lasting professional power tools
- For removing scrub and rampant overgrowth
- For shredding and sawing jobs in the forest
- For mowing large areas

FS 311

36.3 cm³ · **1.4** kW / 1.9 hp · **7.2** kg^①

Lightweight, particularly powerful clearing saw for mowing work in matted grass and scrub. Simplified start-up sequence for easy starting, single-handed multi-function handle, ergonomic bike handle, STIHL 4-MIX® engine, maintenance-free gearbox, rigid drive shaft, with ADVANCE PLUS universal harness.



FS 361 C-EM

37.7 cm³ · 1.7 kW / 2.3 hp · 8.6 kg^①



CSANCEPOINTSC (2)
AND PROCESSITY (1)

For mowing tough grass. STIHL 4-point anti-vibration system, STIHL ErgoStart, multi-function handle, ergonomic bike handle with new extremely ergonomic ADVANCE Grip single-handed multi-function handle with comfortable gripping surfaces and thumb rest for low-fatigue flexible work, with tool-free handle adjustment, STIHL 2-MIX engine, STIHL M-Tronic, with ADVANCE PLUS universal harness.

Order number

4147 200 0605



Order number

HIGH-TECH HARNESS. EXTREMELY COMFORTABLE TO WEAR FOR DEMANDING JOBS IN THE FOREST.

The ADVANCE X-TREEm forestry harness is the ideal harness for long and extremely demanding jobs using our professional clearing saws. The infinitely variable length-adjustable back section of the harness provides an effective means of optimising load distribution between shoulders and hips to protect your muscles and joints. The clearing saw can be clipped to the comfort hook of the harness to give you the benefit of maximum unrestricted movement to safely guide the power tool. Breathable materials and large ventilation sections provide outstanding comfort. The ADVANCE X-TREEm forestry harness can be found on page 271.

























FS 410 C-EM K

41.6 cm³ · 2.0 kW / 2.7 hp · 8.5 kg^①





For mowing tough grass. STIHL 4-point anti-vibration system, STIHL ErgoStart. Ergonomic bike handle with new extremely ergonomic ADVANCE Grip, single-handed multi-function handle with comfortable gripping surfaces and thumb rest for low-fatigue flexible work, including tool-free handle adjustment, STIHL 2-MIX engine, STIHL M-Tronic, with ADVANCE X-TREEm forestry harness.



FS 411 C-EM

41.6 cm³ · 2.0 kW / 2.7 hp · 8.7 kg^①





For mowing tough grass. Cutting circle diameter of 300 mm with brush knife, cutting circle diameter extends to a maximum of 520 mm with line mowing tool, STIHL 4-point anti-vibration system, STIHL ErgoStart. Ergonomic bike handle with new extremely ergonomic ADVANCE Grip single-handed multifunction handle with comfortable gripping surfaces and thumb rest for low-fatigue flexible work, with tool-free handle adjustment. STIHL 2-MIX engine, STIHL M-Tronic. With ADVANCE PLUS universal harness.

Order number

4147 200 0615

Additional version FS 411 C-EM L

4147 200 0626



PROFESSIONAL TIP

Order number 4147 012 2327

Our clearing saws in the K version are designed for applications in the forest. They have a short shaft, a flat trimmer angle, a forestry harness as standard, and a special handle for precise control when sawing.

C = Comfort version M = STIHL M-Tronic

E = STIHL ErgoStart L = Long shaft

K = Short shaft W = Electrically heated handles 1) Weight excluding fuel, cutting tool and guard ② For explanation of quality marks, see page 491

FS 461 C-EM

45.6 cm³ · 2.2 kW / 3.0 hp · 8.7 kg^①







For work in challenging areas of tough grass. Cutting circle diameter of 300 mm with brush knife, cutting circle diameter extends to a maximum of 520 mm with line mowing tool, STIHL 4-point anti-vibration system, STIHL ErgoStart. Ergonomic bike handle with new extremely ergonomic ADVANCE Grip singlehanded multi-function handle with comfortable gripping surfaces and thumb rest for low-fatigue flexible work, with tool-free handle adjustment. STIHL 2-MIX engine, STIHL M-Tronic. With the ADVANCE X-TREEm forestry

Order number

harness.

4147 200 0568

Additional versions 4147 200 0571 FS 461 C-EM L FS 460 C-EM with ADVANCE PLUS bright orange universal harness. 4147 200 0227 FS 460 C-EM L 4147 200 0100

FS 490 C-EM K

SAWS

51.6 cm³ · 2.4 kW / 3.3 hp · 9.2 kg^①



ARRIVATION No. 4 Construction No

For professional applications in landscape maintenance. STIHL 4-point anti-vibration system, STIHL ErgoStart. Ergonomic bike handle with new extremely ergonomic ADVANCE Grip singlehanded multi-function handle with comfortable gripping surfaces and thumb rest for low-fatigue flexible work, including tool-free handle adjustment, STIHL 2-MIX engine, STIHL M-Tronic, straightforward start logic, stop button, with ADVANCE PLUS universal harness.



Order number 4148 200 0230

Additional versions:

FS 490 C-EM KW saws 4148 200 0158 FS 490 C-EM L 4148 200 0040









FS 491 C-EM

51.6 cm³ · 2.4 kW / 3.3 hp · 9.3 kg^①



Powerful STIHL clearing saw. Cutting circle diameter of 300 mm with brush knife, cutting circle diameter extends to a maximum of 520 mm with line mowing tool, STIHL 4-point anti-vibration system, STIHL ErgoStart. Ergonomic bike handle with new extremely ergonomic ADVANCE Grip singlehanded multi-function handle with comfortable gripping surfaces and thumb rest for low-fatigue flexible work, with tool-free handle adjustment. STIHL 2-MIX engine, STIHL M-Tronic, straightforward start logic, stop button. With the ADVANCE X-TREEm forestry

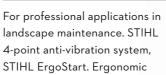
4148 200 0189 Order number

harness.

FS 491 C-EM L 4148 200 0191

FS 511 C-EM

51.6 cm³ · 2.4 kW / 3.3 hp · 10.2 kg^①



bike handle with new extremely ergonomic ADVANCE Grip singlehanded multi-function handle with comfortable gripping surfaces and thumb rest for low-fatigue flexible work, with tool-free handle adjustment, STIHL 2-MIX engine, STIHL M-Tronic, straightforward

start logic, stop button, with

ADVANCE forestry harness.

Order number 4148 200 0173

FS 561 C-EM

57.1 cm³ · 2.8 kW / 3.8 hp · 10.2 kg^①



The most powerful STIHL clearing saw. Cutting circle diameter of 350 mm with brush knife, cutting circle diameter extends to a maximum of 560 mm with line mowing tool, STIHL 4-point antivibration system, STIHL ErgoStart. Ergonomic bike handle with new extremely ergonomic ADVANCE Grip single-handed multi-function handle with comfortable gripping surfaces and thumb rest for lowfatigue flexible work, with tool-free handle adjustment. STIHL 2-MIX engine, STIHL M-Tronic, straightforward start logic, stop button. With the ADVANCE X-TREEm forestry harness.

Order number 4148 200 0190

Additional versions:

FS 561 C-EM saws 4148 200 0224

FS 3001

25.4 cm³ · 0.75 kW / 1.0 hp · 5.6 kg^①

Lightweight clearing saw with highly robust engine. With grass-cutting blade, ideal tool for trimming larger areas of grass.



Order number FB02 011 2300

C = Comfort version E = STIHL ErgoStart

L = Long shaft M = STIHL M-Tronic

1) Weight excluding fuel, cutting tool and guard ② For explanation of quality marks, see page 491





























- For use in your own garden and landscape maintenance
- Quickly and easily ready for use
- Easy handling thanks to the lithium-ion battery
- For use in noise-sensitive residential areas and around hospitals, cemeteries, schools, etc.



NEW

FSA 30

10.8 V · 0.24 kW ^① · 2.1 kg ^②







The first battery trimmer in the AS-System to make straightforward work of trimming and clearing in outdoor domestic areas. Compact design, replaceable AS 2 lithium-ion battery (28 Wh) with charge-level indicator, telescopic shaft and tool-free loop handle adjustment. Folding spacer bracket, adjustable working angle for mower unit, additional mower head pivotable up to 90° for vertical edging. Switch easily between the PolyCut 3-2 and the optional line mowing head; up to 6 spare blades can be carried directly on the machine.

FSA 30 excluding battery and charger Order number FA10 011 5700

FSA 30 set with AS 2 and AL 1 Order number FA10 011 5710

FSA 30 set with 2 × AS 2 and AL 1 Order number FA10 011 5720



PROFESSIONAL TIP

SOAKING POLYCUT BLADES

Did you know that PolyCut plastic blades last longer if they are stored in water? The blades absorb some of the moisture, making them less brittle, and this reduces wear on contact with fence posts or hard edges. The same course also applies to our mowing lines. To additionally increase the service life of PolyCut blades, simply turn them over as soon as one side is worn, and then keep mowing with the side that is not worn.




SEE FROM PAGE 282

R = Loop handle

FSA 45

18 V • 0.24 kW^① • 2.3 kg^③



FSA 60 R excluding battery and charger FA04 011 5700 Order number

FSA 60 R

36 V • 0.65 kW¹ • 3.1 kg⁴

Battery brushcutter in a contem-

porary design for lawn and lawn

edge maintenance. Cutting circle

handle, and sturdy aluminium shaft.

Spacer bracket for mowing around

obstacles such as trees and shrubs.

With AutoCut C 6-2 mowing head.

Alternatively, the PolyCut 6-2

is available as an accessory.

mowing head with plastic blades

diameter 350 mm. Ergonomic

control handle with infinitely

variable speed control, loop

AIII

FSA 60 R set with AK 20 and AL 101 Order number FA04 011 5740

FSA 60 R set with 2 × AK 20 and AL 101 Order number FA04 200 0002

FSA 57

36 V • 0.4 kW 1 • 2.7 kg 4

Order number 4512 011 5700

Very lightweight and easy-to-use battery brushcutter for maintaining lawns and lawn edges in outdoor areas around your home. Cutting circle diameter of 280 mm, shaft length adjustable at the press of a button and handle adjustment with no need for tools. Spacer for mowing around obstacles such as trees and shrubs. Soft handle with an optimised usage concept. AutoCut C 3-2 line mowing head that can be refilled from the outside with no tools needed Alternatively, the PolyCut 3-2 mowing head with plastic blades

FSA 57 excluding battery and charger Order number 4522 011 5730

is available as an accessory.

FSA 57 set with AK 10 and AL 101 Order number 4522 011 5740

FSA 57 set with 2 × AK 10 and AL 101 Order number 4522 200 0006

① Further comparison values for petrol-driven brushcutters are available on page 276

② Weight excluding battery and cutting tool 3 Weight including battery

36 V • 1.0 kW^① • 4.9 kg^④

NEW

FSA 80

Powerful battery brushcutter in the STIHL AK-System with excellent cutting performance for mowing grass in your garden. Brushless EC motor, speed control and two power settings (Eco and Max), bike handle, tool-free handle adjustment, tool recognition, double shoulder harness for low-fatigue and safe working. With GSB GrassCut 230-2 blade. Wide range of cutting tools available as accessories.



FSA 80 excluding battery and charger Order number FA08 011 5700

FSA 80 set with AK 30 and AL 101


FA08 011 5710 Order number

FSA 80 R excluding battery and charger FA08 011 5720

FSA 80 R set with AK 30 and AL 101 FA08 011 5730

4 Weight excluding battery, including cutting tool and guard ⑤ For explanation of symbols, see page 482

ACCESSORIES: HARNESS



FSA 135 36 V · 1.2 kW^①















Robust and powerful battery brushcutter with an AP battery slot in the power tool. For mowing grass and scrub in noise-sensitive environments. Cutting circle diameter 260 mm with grasscutting blade, max. cutting circle diameter 420 mm with line mowing tool. Single-handed multifunction handle with speed control and LED display, ergonomic bike handle, double shoulder harness, air filter for a long service life. Versatile use due to wide range of STIHL cutting tools.



FSA 135 excluding battery and charger Order number

FA01 200 0001

Additional versions:

FSA 135 R excluding battery and charger $\,$ FA01 200 0003 $\,$

PAGE **272 ADVANCE X-FLEX MODULAR** HARNESS SYSTEM The new ADVANCE X-Flex modular harness system facilitates the work of professionals using brushcutters and clearing saws thanks

FSA 86 R

36 V · 0.65 kW^① · **3.2** kg^②

Powerful battery brushcutter in a contemporary design for mowing along the side of obstacles, as well as around trees and bushes. Cutting circle diameter 350 mm. Ergonomic control handle with infinitely variable speed control, loop handle, sturdy aluminium shaft, and spacer bracket. With AutoCut C 6-2 mowing head. Alternatively, the PolyCut 6-2 mowing head with plastic blades is available as an accessory.

ACCESSORIES: HARNESS

FSA 86 R excluding battery and charger Order number FA05 011 5700

NEW

FSA 120



available as accessories.











FSA 120 excluding battery and charger FA08 200 0000 Order number

FSA 120 R excluding battery and charger FA08 200 0005

R = Loop handle ① Further comparison values for petrol-driven brushcutters (4) Weight excluding battery, including blade and guard

See page 270

- 3 Weight excluding battery, cutting tool and guard
- For explanation of quality marks, see page 491

NEW

FSA 200







The most powerful battery brushcutter from STIHL for professional applications in noise-sensitive areas. For mowing grass and scrub. Extended mowing diameter up to 450 mm (line mowing tool). Single-handed multifunction handle with speed control, LED display, professional antivibration system for low levels of vibration interference, ergonomic bike handle, tool-free adjustment. Double shoulder harness, metal air filter for long service life with AutoCut C 26-2 mowing head. Wide range of cutting tools available as accessories.

FSA 200 excluding battery and charger Order number

Additional versions

FSA 200 with BrushCut 250-3 brush knife, FA01 200 0003 excluding battery and charge

FA03 200 0000



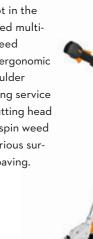
6.4 kg^④







Powerful battery rotary cutting head for professional mechanical weeding. AP battery slot in the power tool, single-handed multifunction handle with speed control and LED display, ergonomic bike handle, double shoulder harness, air filter for a long service life. The sturdy rotary cutting head allows for effective, low-spin weed and grass removal on various surfaces such as gravel or paving.



RGA 140 excluding battery and charger Order number FA02 011 8800



are available on page 278 2 Weight excluding battery, including cutting tool and guard

⑤ For explanation of symbols, see page 482

ELECTRIC BRUSHCUTTERS

- Light and comfortable handling
- For use in the garden and areas close to your home
- For use in noise-sensitive residential areas and around hospitals, cemeteries, schools, etc.
- Especially well-suited to mowing around stones, plants, flower pots and lawn edges



FSE 31

230 V • 245 W • 2.2 kg^①

For trimming and clearing jobs. Round handle, tool-free handle adjustment, pivoting mowing head.



Order number 4815 011 4100

FSE 52

230 V • 500 W • 2.2 kg^①

For trimming and clearing jobs in the garden. Telescopic, round handle, tool-free handle adjustment, spacer bracket, angleadjustable gearhead.



Order number 4816 011 4100

FSE 60

230 V • 540 W • 3.9 kg^①

For trimming, clearing and small mowing jobs. Round handle, automatic readjustment of mowing line when the mowing head is tapped on the ground.



Order number 4809 011 4122

 $\ensuremath{\textcircled{1}}$ Weight excluding cable, including cutting tool and guard

FSE 71

230 V • 540 W • 4.0 kg ^①

For trimming, clearing and small mowing jobs. Control handle with softgrip, loop handle, overload protection, automatic readjustment of mowing line when the mowing head is tapped on the ground.



Order number 4809 011 4123

FSE 81

230 V • 1,000 W • 4.7 kg^①

Ideal for mowing smaller areas of uncontrolled growth. Control handle with softgrip, loop handle, electronic overload protection, support wheel, mowing line automatically readjusts when the mowing head is tapped on the ground.





BRUSHCUTTERS AND CLEARING SAWS 263



PETROL-DRIVEN BACKPACK BRUSHCUTTERS

- For efficient and flexible mowing on steep embankments and slopes
- Ideal for vineyards, orchards and mountain meadows
- Comfortable carrying system
- Flexible shaft



36.3 cm³ • **1.4** kW / 1.9 hp • **9.6** kg^①

An all-purpose tool for mowing work in areas that are difficult to access. Simplified start-up sequence for effortless starting, detachable shaft for space-saving transport, single-handed multi-function handle, loop handle with barrier bar, STIHL 4-MIX® engine with larger tank for longer runtime, stop button. Can be combined with HL-KM, HT-KM, FH-KM, BG-KM, BF-KM, FCB-KM and FCS-KM.

Order number 4180 200 0598



PROFESSIONAL TIP

Did you know? The FR 131 T and FR 230 T backpack brushcutters are ideal for more than just mowing work. When combined with HL-KM, HT-KM, FH-KM, BF-KM, and FCB-KM KombiTools, the power tools can also be used for trimming hedges, as pole pruners, for cutting scrub, ground cultivation, edge trimming, and as blowers.

More detailed information on possible combinations can be found in the KombiSystem and MultiSystem section from page 166.



For effortless work on inclines. Ideally suited to various mowing tasks with metal tools and line mowing heads. Single-handed multi-function handle, loop handle with barrier bar, padded carrying system.

4119 200 0062 Order number



For mowing work in areas that are difficult to access. Great for mowing tasks, with metal tools and a nylon mowing head. Multi-function handle, loop handle, padded carrying system. New with cruise control function for very comfortable working.

Order number 4151 200 0042



41.6 cm³ · 2.0 kW / 2.7 hp · 10.7 kg^①

For mowing jobs in areas that are difficult to access. STIHL ErgoStart, STIHL anti-vibration system, single-handed multi-function handle, loop handle with barrier bar, STIHL 2-MIX engine, stop button, tool bag.

Order number 4147 200 0362



FR 235

36.3 cm³ • **1.55** kW / 2.1 hp • **10.3** kg^①

Outstanding mowing power. For mowing and harvesting grass and scrub. Sturdy and equipped with characteristically high output. STIHL 1-point anti-vibration system, automatic decompression, STIHL 2-MIX engine, single-handed multifunction handle, loop handle with barrier bar.

Order number 4151 200 0016



44.3 cm³ · 2.1 kW / 2.9 hp · 10.8 kg^①

Excellent for mowing sloping ground and difficult terrain. STIHL anti-vibration system, STIHL ElastoStart, multi-function handle, loop handle, very high output and low weight.

Order number 4128 207 0011



FR 460 TC-EM

45.6 cm³ · 2.2 kW / 3.0 hp · 10.9 kg^①

For mowing jobs that require moving from place to place over large and hard-to-access areas. STIHL anti-vibration system, STIHL ErgoStart, single-handed multi-function handle, loop handle with barrier bar, STIHL 2-MIX engine, STIHL M-Tronic, stop button, tool bag, detachable shaft.

Order number 4147 200 0364





FR 460 TC-EFM

45.6 cm³ • **2.2** kW / 3.0 hp • **11.6** kg^①

Fitted with STIHL ElectroStart as standard to enable comfortable restarting of the tool without taking it off your back, just by pressing a button. Additional pull starter with STIHL ErgoStart for starting at temperatures below 0°C. STIHL anti-vibration system, single-handed multi-function handle, loop handle with barrier bar, STIHL 2-MIX engine, STIHL M-Tronic, stop button, tool bag, detachable shaft.

Order number 4147 200 0372



FR 480 C-F

48.7 cm³ · 2.2 kW / 3.0 hp · 11.8 kg^①

For moving jobs that require moving from place to place over large and hard-to-access areas. STIHL anti-vibration system, STIHL ElectroStart, multi-function handle, loop handle, charger included as standard.

Order number 4128 200 0135

FR 480 excluding battery and charger 4128 200 0133

START THE TOOL WITH THE PUSH OF A BUTTON



30.5 cm³ • **0.81** kW / 1.1 hp • **9.4** kg ^①

For mowing work in areas that are difficult to access. Ideally suited to mowing work with metal tools and line mowing heads. Single-handed multi-function handle, loop handle with barrier bar, padded carrying system.

4145 011 3301



ACCESSORIES AND PARTS FOR **BRUSHCUTTERS** AND CLEARING SAWS

- Accessories for greater working comfort and improved protection
- Harnesses, hand guards, tool attachments, protective covers





SERVICE KITS

Tackle your own straightforward maintenance work with the Service Kits for STIHL petrol-driven power tools: each kit includes a spark plug, fuel filter, and paper or fleece air filter. With proactive, regular standard maintenance, you can protect your power tool against dirt and damage while also increasing its service life. The only additional maintenance implement you need is the combination socket tool supplied with your STIHL power tool.

Service Kit 20 for FS 160, FS 180, FS 220 Order number 4119 007 4100

Service Kit 22 for HT 75 (machine number < 364897233), BG 75, FC 75, FC 85, FH 75, FR 85, FS 75, FS 80 (machine number < 364851143),

ES 85 (machine number < 364859627) HI 75 KA 85 (machine number < 364875727), KM 85 (machine number < 364708793) and PC 75 (machine number < 364733648) Order number 4137 007 4100

Service Kit 23 for FS 80 (machine number < 364937398),

FS 85 (machine number < 364969370) HT 75 (machine number < 365049661), KA 85 (machine number < 365049661), FR 85, FS 75, FS 80 (machine number < 364938518), KM 85 (machine number < 364940383), PC 70 and

PC 75 (machine number < 366055274) Order number 4137 007 4101 Service Kit 24 for FS 38, FS 55

Service Kit 26 for FS 40, FS 50, FS 56, FS 70, KM 56

Order number 4144 007 4100

Order number 4140 007 4100

Service Kit 29 for FS 87, FS 90, FS 100, FT 100, HL 90, HL 95, HL 100, HT 100, HT 101, KM 90, KM 100 Order number 4180 007 4101

Service Kit 30 for FS 89, FS 91, FS 111, KM 111 Order number 4180 007 4102

Service Kit 31 for FS 131, FS 311, FR 131, KM 131, BT 131 Order number 4180 007 4103

Service Kit 41 for FR 410, FR 460, FS 240, FS 261.

FS 361, FS 410, FS 411, FS 461 Order number 4147 007 4102

Service Kit 44 for FS 490, FS 491, FS 561 Order number 4148 007 4100

Service Kit 47 for FS 38 (with STIHL 2-MIX engine), FS 55

Order number 4140 007 4103

Service Kit 48 for FS 23, FS 24, FS 25, FS 26, FS 94, HL 91, HL 94

Order number 4149 007 4102

① For explanation of quality marks, see page 491

BRACKET

Practical spacer bracket for use when mowing around trees and other objects.

For FSA 56 and FSE 52

Order number 4816 713 3400

For FSA 65

Order number 4852 713 3400

For FSA 85

4852 713 3401 Order number

For FSA 90 R. FSA 90

Order number 4863 713 3400

HAND GUARD FOR S **HREDDING APPLICATIONS**

Practical hand guard. Not suitable for K versions.



For FS 260, FS 261, FS 311, FS 360, FS 361, FS 410, FS 460, FS 461, FS 490, FS 491, FS 510, FS 560 and FS 561

Order number 4147 790 9102

CONTROL HANDLE

ADVANCE GRIP

Extremely ergonomic control handle for flexible work with STIHL brushcutters. Three possible hand positions for lowfatigue work in a range of tasks. With comfortable thumb rest. Mix of hard and soft material with comfortable gripping surfaces for a pleasant feel, ease-of-use, and secure grip.

For bike handles


NEW

Order number 4147 790 4911-A

For saw handlebars

Order number 4147 790 4909-A

RG ROTARY CUTTING HEAD





For effective removal of weeds and grass from various surfaces such as gravel and paved areas. Enables low-spin mowing, for example along roads and around traffic islands. Complete functionality in the attachment gearbox. Powerful cut, does not tend to become blocked with cuttings, easy and quick blade change.

For FS 91, FS 94 C-E, FS 94 RC-E, FS 111, FS 131, FSA 130, FSA 130 R, FSA 135, FSA 135 R and FSA 200

Order number 4180 740 5101

ACCESSORIES: MAINTENANCE SET FOR RG

Includes two replacement blades and one rider plate.

Order number 4180 007 4100





Includes clip-on fastening attachment, for FSA 60 R, FSA 65, FSA 85, FSA 86 R, FSA 90 R, HLA 56 and HLA 66

Order number 4852 007 1000



Without fastening attachment, for FS $55-FS\ 70$ Order number 4119 710 9012



BASIC HARNESS

Included as standard with most STIHL brushcutters. For less tiring and safer

For FS 38. FS 40. FS 50. HL and HT Order number 4130 710 9000



CHEST BELT

Ensures the shoulder straps are securely positioned.

For all universal harnesses in the ADVANCE range. Order number 0000 790 7700



ADVANCE TOOL BAG

For conveniently transporting tools. With two sections.

For all universal and forestry harnesses in the ADVANCE series Order number 4147 881 5700



SUPPORT CUSHION SET

Support cushion with harness adapter for securing the support cushion to the battery belt with harness, on the AP or AR L carrying system. Not suitable for combination with the modular harness system.

For BGA 100, KMA 135 R, FSA 120, FSA 120 RFSA 200 R, FSA 200, FSA 135, FSA 135 R and RGA 140

Order number 0000 007 1045



SUPPORT CUSHION WITH COMFORT HOOK

For retrofitting to all FS harnesses in the ADVANCE series without comfort carry rings.

Order number 4147 740 2502



Order number













ADVANCE PLUS

4147 710 9015



ADVANCE X-TREEm

0000 710 9001

PAGE **272**

NEW **ADVANCE X-FLEX** MODULAR HARNESS SYSTEM

The new ADVANCE X-Flex modthanks to the combination of hip

DOUBLE SHOULDER HARNESS

UNIVERSAL HARNESSES ADVANCE

4147 710 9002

ADVANCE XXL

4147 710 9004

can be combined with the chest belt and tool bag.

ADVANCE PLUS

4147 710 9014

ADVANCE PLUS

For strength-saving mowing and clearing. Ergonomic, comfortable, light,

FORESTRY HARNESSES

ADVANCE

4147 710 9003

The free-hanging leg protection facilitates very easy movement. $Ergonomic\ circular\ saw\ blades\ for\ forestry\ applications,\ very\ light,\ can\ be\ combined\ with\ the\ tool\ bag.$

ADVANCE XXL

4147 710 9009

ole back

Features and equipment	With soft padding	Standard size	XXL version for heights > 1.80 m	With comfort hook	Large sections of high-visibility orange, with reflective strips and comfort hook	Standard size	XXL version for heights > 1.80 m	With comfort hook	Length-adjustable back section ^① to distribute the load between hip and shoulder
Chest circumference (cm)	99 - 145	99 - 140	99 - 150	99 - 140	99 - 140	99 - 144	99 - 155	99 - 144	99 - 155
Waist circumference (cm)	-	95 - 144	95 - 155	95 - 144	95 - 144	90 - 135	100 - 150	90 - 135	95 - 160
Back length (cm)	-	56	63	56	56	56	61	56	52 - 64
Suitable for power tool	FS 55 - FS 561, FSA 90, FSA 130, FSA 135, RGA 140	FS 50 - FS 561, FSA 90, FSA 130, FSA 135, RGA 140	FS 50 - FS 561, FSA 90, FSA 130, FSA 135, RGA 140	FS 50 - FS 561, FSA 90, FSA 130, FSA 135, RGA 140	FS 50 - FS 561, FSA 90, FSA 130, FSA 135, RGA 140	FS 91 - FS 561	FS 91 - FS 561	FS 91 - FS 561	FS 89 - FS 561, FSA 90, FSA 135, RGA 140

0000 710 9000

4119 710 9001





















ADVANCE X-FLEX MODULAR HARNESS SYSTEM



WORK IN COMFORT WITH BRUSHCUTTERS AND CLEARING SAWS

The combination of hip belt and FS harness of the ADVANCE X-Flex modular harness system makes work easier for professionals working with brushcutters and clearing saws thanks to a series of useful features: elastic back panel which adjusts to accommodate movement, support cushions with comfort hooks, side cushion for weight compensation with clearing saws, height-adjustable chest buckle, padding at heavily loaded points, reflective strips for good visibility. In addition, a range of pockets and holsters can be attached to the hip belt as well as the FS carrying system so that the required equipment can be stowed safely and within easy reach.

NEW

AVAILABLE FROM SPRING 2024

ADVANCE X-FLEX FS HARNESS

Shoulder harness with high-visibility orange sections and reflective strips for good visibility, support cushion with comfort hook for clipping onto the clearing saw and side cushion for weight compensation with clearing saws. Flexible adjustable back panel.

Can only be used in combination with the ADVANCE X-Flex hip belt.

Height 0000 790 4401 < 170 cm 0000 790 4402 > 170 cm



AVAILABLE FROM SPRING 2024

ADVANCE X-FLEX HIP BELT

Padded hip harness with suspension eyelets for shoulder harness and FS harness. With an attachment bar for securing pockets and holders using the STIHL clip system. Robust clasp housing made from aluminium. Stomach padding as an accessory for even more comfortable wear.

Order number Waist circumference 78 - 127 cm 0000 710 9102 89 - 143 cm 0000 710 9103 98 - 177 cm 0000 710 9104

AVAILABLE FROM SPRING 2024

ADVANCE X-FLEX FS SET

Set consists of from ADVANCE X-Flex hip belt (size M) and ADVANCE X-Flex FS harness (size M-L).

Included in the set:

ADVANCE X-Flex hip belt **ADVANCE X-Flex FS harness** Waist circumference Size Heiaht 89 - 143 cm > 170 cm

Order number 0000 007 4802







1) demopark silver medal - new products for 2023

ADVANCE X-FLEX POCKETS AND HOLDERS

Add practical pockets and holders to your harness system. These can be easily fastened to and unfastened from the harnesses using the STIHL clip

BATTERY BAG



Order number

0000 491 0300

BATTERY BAG WITH CONNECTING CABLE®

Order number

0000 440 5100

NEW CABLE GUIDE



Order number

0000 491 1000

UNIVERSAL POCKET



0000 882 6100

SMARTPHONE POCKET



Order number

0000 882 6700

RADIO POCKET



Order number

0000 882 6600

NEW STOMACH PADDING



0000 490 1800

More information is available on page 468



come with the clips already equipped, though they can also be bought individually online. So you can even equip them to

0000 740 8800

³ The maximum output is limited for some power tools when used with an AR battery with connecting cable or an AP battery in a holster. Battery life remains unchanged.

	1	ì

	Order number	Displacement (cm³)	Power output (kW / hp)	Weight [©] (kg)	Sound pressure level $^{\odot}$ (dB(A))	Sound power level $^{\odot}$ (dB(A))	Vibration level, left / right $^{\odot}$ (m/s²)	STIHL engine (2-MIX / 4-MIX®)	Total length without cutting tool (cm)	Cutting circle diameter (mm)	Standard cutting tool	Tank volume (I)	Drive shaft in shaft	STIHL anti-vibration system	STIHL ErgoStart	Automatic decompression One-handed multi-function handle	handle / e / loop h	ADVANCE Grip control handle	Tool-free handle adjustment	Mowing / shredding / sawing jobs	Basic harness Harness	Double shoulder harness ADVANCE / ADVANCE PLIS / AD	orange universal harness ADVANCE/ADVANCE PLUS/ADVANCE X-TREEm	forestry harness Carrying system
PETROL-DRIVEN BRUSHCU	TTERS FOR TRIM	MING G	RASS																		HARNE	SSES		
FS 38	4140 012 2353	27.2	0.65 /0.9	4.2	94	105	8.0/8.0	2-MIX	147	380	AutoCut C 6-2 mowing head	0.33	flexible	-	0	- •	-/-/•	-	-	•/-/-	0 -	/-	//-/	
FS 40	4144 011 2309	27.2	0.7 / 1.0	4.4	94	104	7.0 / 6.4	2-MIX	145	380	AutoCut C 6-2 mowing head	0.34	flexible	-	0	- •	-/-/•	-	-	•/-/-	0 -	/-	//-/	
FS 50	4144 011 2314	27.2	0.8 /1.1	4.4	93	105	6.0/5.7	2-MIX	145	420	AutoCut C 6-2 mowing head	0.34	flexible	-	0	- •	-/-/•	-	•	•/-/-	0 -	- 0/-	-//-/	
FS 50 C-E	4144 011 2315	27.2	0.8/1.1	4.5	93	105	6.0/5.7	2-MIX	145	420	AutoCut C 6-2 mowing head	0.34	flexible	-	•	- •	-/-/•	-	•	•/-/-	0 -	- 0/0	/0 -/-/	
FS 55 R	4140 200 0529	27.2	0.75 /1.0	4.4	96	106	8.5 / 8.5	2-MIX	170	420	AutoCut C 6-2 mowing head	0.33	flexible	-	0	- •	•/-/-	-	-	•/-/-	- •	0 0/0	/0 -/-/	
FS 55	4140 200 0522	27.2	0.75 /1.0	4.9	96	106	6.8/5.6	2-MIX	170	230	GrassCut 230-2 blade	0.33	flexible	-	0	- •	-/•/-	-	-	•/-/-	- •	0 0/0	/0 -/-/	
PETROL-DRIVEN BRUSHCU	TTERS FOR GARI	DEN MAI	INTENANC	E																	HARNE	SSES		
FS 56 R	4144 200 0096	27.2	0.8 /1.1	4.7	94	104	6.6 / 6.6	2-MIX	170	230	GrassCut 230-2 blade	0.34	flexible	-	0	- •	•/-/-	-	-	•/-/-	- •	0 0/0	/0 -/-/	
FS 56	4144 200 0036	27.2	0.8 /1.1	5.1	94	104	5.5 / 5.5	2-MIX	170	230	GrassCut 230-2 blade	0.34	flexible	-	0	- •	-/•/-	-	-	•/-/-	- •	0 0/0	/0 -/-/	
FS 56 C-E	4144 200 0095	27.2	0.8 /1.1	5.2	94	104	5.5 / 5.5	2-MIX	170	230	GrassCut 230-2 blade	0.34	flexible	-	•	- •	-/•/-	-	-	•/-/-	- •	0 0/0	/0 -/-/	
FS 70 RC-E	4144 200 0105	27.2	0.9 / 1.2	4.8	94	104	6.6/6.6	2-MIX	170	230	GrassCut 230-2 blade	0.34	flexible	-	•	- •	•/-/-	-	-	•/-/-	- •	0 0/0	/0 -/-/	
FS 70 C-E	4144 200 0076	27.2	0.9 / 1.2	5.4	94	104	6.6 / 6.6	2-MIX	170	230	GrassCut 230-2 blade	0.34	flexible	-	•	- •	-/•/-	-	-	•/-/-	- •	0 0/0	/0 -/-/	
FS 85	4137 200 0130	25.4	0.95 /1.3	5.2	94	109	2.9 / 62.6	2-MIX	170	420	GrassCut 230-2 blade	0.44	solid	1-point	-	- •	-/-/•	-	-	•/0/0	- 0	• 0/0	/0 0/0/	0 -
FS 89	4180 200 0540	28.4	0.95 /1.3	5.8	94	104	4.1 / 3.2	4-MIX®	180	230	GrassCut 230-2 blade	0.71	flexible	1-point	-	• •	-/•/-	-	-	•/-/-	- 0	• 0/0	/0 -/-/0	o -
FS 160	4119 200 0019	29.8	1.4 /1.9	7.4	96	111	3.5/3.5	2-MIX®	180	300	BrushCut 300-3 brush knife	0.58	solid	1-point	-	- •	-/•/-	-	-	•/-/-	- 0	0 0/0	/0 -/-/	
PETROL-DRIVEN BRUSHCU	TTERS FOR LAND	SCAPE	MAINTEN	ANCE																	HARNE	SSES		
FS 91	4180 200 0547	28.4	0.95 /1.3	5.8	95	104	3.2/2.5	4-MIX®	180	230	GrassCut 230-2 blade	0.71	solid	1-point	-	• •	-/•/-	-	•	•/-/0	- 0	• 0/0	/0 0/0/	o -
FS 94 RC-E	4149 200 0081	24.1	0.9 /1.2	4.6	93	105	5.5 / 5.5	2-MIX	178	230	GrassCut 230-2 blade	0.54	solid	1-point	•	- •	•/-/-	-	-	•/-/-	- •	0 0/0	/0 0/0/	O -
FS 94 C-E	4149 200 0076	24.1	0.9 / 1.2	4.9	93	104	4.3 / 3.5	2-MIX	178	230	GrassCut 230-2 blade	0.54	solid	1-point	•	- •	-/•/-		-	•/-/-	- 0	• 0/0	/0 0/0/	O -
FS 111	4180 200 0555	31.4	1.05 /1.4	5.8	95	104	3.7 / 3.7	4-MIX®	180	230	GrassCut 230-2 blade	0.71	solid	1-point	-	• •	-/•/-	-	•	•/-/0	- 0	• 0/0	/0 0/0/	0 -
FS 120	4134 200 0074	30.8	1.3 /1.8	6.3	98	110	4.9 / 4.2	2-MIX	177	230	GrassCut 230-2 blade	0.64	solid	1-point	-	• •	-/•/-		•	•/-/-	- 0	• 0/0	/0 0/0/	O -
FS 120 R	4134 200 0411	30.8	1.3 /1.8	6.0	98	110	8.0/9.0	2-MIX	177	420	AutoCut mowing head 25-2	0.64	solid	1-point	-	- •	•/-/-	-	-	•/-/-	- •	0 0/0	/0 0/0/	0 -
FS 131	4180 200 0572	36.3	1.4 /1.9	5.8	97	106	3.7/3.4	4-MIX®	180	230	GrassCut 230-2 blade	0.71	solid	1-point	-	• •	-/•/-	-	•	•/-/0		• 0/0	/0 0/0/	0 -
FS 220	4119 200 0016	35.2	1.7 /2.3	7.7	98	111	3.5 / 3.7	2-MIX	185	305	BrushCut 305-2 brush knife	0.58	solid	1-point	-	- •	-/•/-	-	-	•/-/-	- 0	0 0/0	/0 0/0/	0 -
FS 230	4151 200 0041	40.2	1.55 /2.1	7.3	98	112	6.5/5.4	2-MIX	182	305	GrassCut 305-2 blade	0.81	solid	1-point	-	- •	-/•/-	-	-	•/-/-	- •	0 0/0	/0 0/0/	0 -
FS 235	4151 200 0015	36.3	1.55 /2.1	6.8	99	111	5.1/4.1	2-MIX	181	420	AutoCut C 26-2 mowing hea	d 0.81	solid	1-point	-	- •	-/•/-	-	-	•/-/0	- 0	• 0/0	/0 0/0/	0 -
FS 240 C-E	4147 200 0358	37.7	1.7 / 2.3	7.1	99	110	4.7 / 4.0	2-MIX	180	250	BrushCut 250-3 brush knife	0.75	solid	1-point	•	- •	-/•/-	-	•	•/0/0		• 0/0	/0 0/0/	0 -
FS 250	4134 200 0090	40.2	1.6 /2.2	6.3	98	110	5.9/3.0	2-MIX	177	230	GrassCut 230-2 blade	0.64	solid	1-point	-	- •	-/•/-	-	•	•/0/0	- 0	• -/-	//-/	
FS 261 C-E	4147 200 0593	41.6	2.0 / 2.7	7.8	99	109	5.0/5.9	2-MIX	180	300	BrushCut 300-3 brush knife	0.75	solid	1-point	•	- •	-/•/-	•	•	•/0/0		• 0/0	/0 0/0/	o -
FS 280	4119 200 0067	38.9	1.9 / 2.6	7.9	100	112	3.1/2.6	2-MIX	185	300	BrushCut 300-3 brush knife	0.58	solid	1-point	-	- •	-/•/-	-	-	•/0/0	- 0	0 0/0	/0 0/0/	0 -
FS 290	4119 200 0025	38.9	2.0 / 2.7	7.9	100	112	4.1 / 4.7	2-MIX	185	300	BrushCut 300-3 brush knife	0.58	solid	1-point	-	- •	-/•/-	-	-	•/0/0	• 0	o o/c	/0 0/0/	0 -

C = Comfort version E = STIHL ErgoStart R = Loop handle • Fitted as standard Retrofittable (accessory)

	Order number	Displacement (cm³)	Power output (kW / hp)	Power consumption (kW)	Rated voltage (V)	Weight (kg)	Sound pressure level $^{\odot}$ (dB(A))	Sound power level $^{\odot}$ (dB(A))	Vibration level, left / right $^{\odot}$ (m/s²)	STIHL engine (2-MIX / 4-MIX®)	Total length without cutting tool (cm)	Cutting circle diameter (mm)	Standard cutting tool	Tank volume (I)	Drive shaft in shaft	STIHL anti-vibration system	STIHL ErgoStart	STIHL M-Tronic	0 .	5 Т	<u> -</u>	ADVANCE Grip control handle	Tool-free handle adjustment	Mowing / shredding / sawing jobs	Harness	Double shoulder harness	ADVANCE/ADVANCE PLUS/ADVANCE PLUS bright orange universal harness	ADVANCE/ADVANCE PLUS/ADVANCE X-TREEm forestry harness
PETROL-DRIVEN BRU	SHCUTTERS I	OR LAN	DSCAPE N	AAINTE	NANCE																				HAR	NESS	ES	
FS 300	4134 200 04	10 30.8	1.3 /1.8	-	-	7.3 [@]	97	111	3.0 / 2.5	2-MIX	177	300	BrushCut 300-3 brush knife	0.6	solid	4-point	-	-	- •	-/	•/-	-	•	•/0/0	0	•	0/0/0	0/0/0
FS 350	4134 200 03	99 40.2	1.6 / 2.2	-	-	7.3 [@]	98	112	2.8 / 2.5	2-MIX	177	300	BrushCut 300-3 brush knife	0.6	solid	4-point	-	-	- •	-/	•/-	-	•	•/0/0	0	•	0/0/0	0/0/0
FS 351 NI	W 4147 012 23	12 37,7	1,7 / 2,3	-	-	8,8@	101	111	2,3/2,6	2-MIX	185	420	AutoCut 46-2 mowing head	0,7	solid	4-point	-	-	• •	-/	•/-	-	•	•/0/0	-	•	0/0/0	0/0/0
FS 380	4134 200 04	.08 40.2	2.0 /2.7	-	-	7.3 ^(d)	101	112	2.8/2.5	2-MIX	177	300	BrushCut 300-3 brush knife	0.6	solid	4-point	-	-	- •	-/	•/-	-	•	•/0/0	0	•	0/0/0	0/0/0
FS 450	4128 200 01	72 44.3	2.1 /2.9	-	-	8.04	101	100	1.8/1.6	2-MIX	177	300	BrushCut 300-3 brush knife	0.6	solid	4-point	-	-	• •	-/	•/-	-	•	•/0/0	0	•	0/0/0	0/0/0
CLEARING SAWS																									HARI	NESS	ES	
FS 311	4180 200 05	95 36.3	1.4 /1.9	-	-	7.2 (4)	98	107	2.9/2.9	4-MIX®	180	300	BrushCut 300-3 brush knife	0.7	solid	4-point	-	-	• •	-/	•/-	-	•	•/0/0	-	0	0/•/0	0/0/0
FS 361 C-EM	4147 200 06	05 37.7	1.7 /2.3	-	-	8.6 [@]	100	110	2.6/2.7	2-MIX	179	300	BrushCut 300-3 brush knife	0.7	solid	4-point	•	•	- •	-/	•/-	•	•	•/0/0	-	0	0/•/0	0/0/0
FS 410 C-EM K saws	4147 012 23	27 41.0	2.0 / 2.7	-	-	8.4 ⁽⁴⁾	100	109	2.4/2.0	2-MIX	167	200	WoodCut 200-22 saw blade	0.7	solid	4-point	•	•	- •	-/	•/-	•	•	-/-/•	-	0	0/0/0	0/0/●
FS 411 C-EM	4147 200 06	15 41.6	2.0 /2.7	-	-	8.7 [@]	99	109	2.6/2.4	2-MIX	179	300	BrushCut 300-3 brush knife	0.7	solid	4-point	•	•	- •	-/	•/-	•	•	•/0/0	-	0	0/•/0	0/0/0
FS 411 C-EM L	4147 200 06	26 41.6	2.0 / 2.7	-	-	8.8	99	109	2.6 / 2.4	2-MIX	185	300	BrushCut 300-3 brush knife	0.7	solid	4-point	•	•	- •	-/	•/-	•	•	•/0/0	-	0	0/•/0	0/0/0
FS 460 C-EM	4147 200 02	27 45.0	2.2 /3.0	-	-	8.5 [@]	100	113	1.9/1.6	2-MIX	179	300	BrushCut 300-3 brush knife	0.7	solid	4-point	•	•	- •	-/	•/-	-	•	•/0/0	-	0	0/0/●	0/0/0
FS 460 C-EM L	4147 200 01	00 45.0	2.2 /3.0	-	-	8.6 [@]	100	113	1.9/1.6	2-MIX	185	300	BrushCut 300-3 brush knife	0.7	solid	4-point	•	•	- •	-/	•/-	-	•	•/0/0	-	0	0/•/0	0/0/0
FS 461 C-EM	4147 200 05	68 45.6	2.2 /3.0	-	-	8.7 ^④	101	110	2.4/2.3	2-MIX	179	300	BrushCut 300-3 brush knife	0.7	solid	4-point	•	•	- •	-/	•/-	•	•	•/0/0	-	0	o/o/o o/o/•	o/o/• o/o/o
FS 461 C-EM L	W 4147 200 05	71 45.0	2.2 /3.0	-	-	8.8	101	110	2.4/2.3	2-MIX	185	300	BrushCut 300-3 brush knife	0.7	solid	4-point	•	•	- •	-/	•/-	•	•	•/0/0	_	0	0/•/0	0/0/0
FS 490 C-EM K saws	4148 200 02	3 0 51.6	2.4 /3.3	-	-	9.2@	102	115	3.2/2.6	2-MIX	168	225	WoodCut 225-24 saw blade	0.9	solid	4-point	•	•	- •	-/	•/-	•	•	-/-/•	-	0	0/0/0	0/0/●
FS 490 C-EM KW saws	4148 200 01	58 51.0	2.4 /3.3	-	-	9.4	102	113	2.8/2.8	2-MIX	168	225	WoodCut 225-24 saw blade	0.9	solid	4-point	•	•	- •	-/	•/-	-	•	-/-/•	-	0	0/0/0	0/0/●
FS 490 C-EM L saws	4180 200 00	40 51.6	2.4 /3.3	-	-	9.4@	102	116	2.8/2.8	2-MIX	185	300	BrushCut 300-3 brush knife	0.99	solid	4-point	•	•	- •	-/	•/-	•	•	•/0/0	-	0	0/•/0	0/0/0
FS 491 C-EM	4148 200 01	89 51.0	2.4 /3.3	-	-	9.3 [@]	101	112	3.4/2.8	2-MIX	179	300	BrushCut 300-3 brush knife	0.99	solid	4-point	•	•	- •	-/	•/-	•	•	•/0/0	-	0	0/0/0	0/0/●
FS 491 C-EM L	4148 200 01	91 51.0	2.4 /3.3	-	-	9.4 [@]		112	3.4/2.8	2-MIX	185	300	BrushCut 300-3 brush knife	0.9	solid	4-point	•	•	- •	-/	•/-	•	•	•/0/0	-	0	0/•/0	0/0/0
FS 511 C-EM	4148 200 01	73 51.6	2,4 /3,3	-	-	10.2 ^④	101	114	3.0/3.0	2-MIX	176	350	Brush knife 350-3	0.9	solid	4-point	•	•	- •	-/	•/-	•	•	•/0/0	-	0	0/0/0	•/0/0
FS 561 C-EM	4148 200 01	90 57.	2,8 / 3,8	-	-	10.2 [@]	102	112	3.3 / 3.3	2-MIX	176	350	Brush knife 350-3	0.9	solid	4-point	•	•	- •	-/	•/-	•	•	•/0/0	-	0	0/0/0	0/0/●
FS 561 C-EM saws	4148 200 02	24 57.	2,8 / 3,8	-	-	10.2 [@]	102	112	3.3/3.3	2-MIX	176	250	WoodCut 250-26 saw blade	0.9	solid	4-point	•	•	- •	-/	•/-	•	•	0/0/•	-	0	0/0/0	0/0/•
FS 3001	FB02 011 23	00 25.4	0,75 /1,0	-	-	5.6 [@]	98	109	3.7 / 3.4	4-MIX®	180	230	GrassCut 230-2 blade	0.7	solid	1-point	-	-	• •	-/	•/-	-	•	●/-/○	-	•	0/0/0	0/0/0
BATTERY BRUSHCUT			• ·			2.50			3.5.45.5	10.0		070									,			, .	HARI			, ,
FSA 30 SET [®]	W FA10 011 57		0,13 [®] /-		10.8	2.1 [©]	76 76			AS-System AS-System			Polycut 3-2 mowing head Polycut 3-2 mowing head		-	-		_			-/• -/•		•	•/-/-	-		-/-/-	-/-/-
with AS 2 + AL I FSA 30 SET ^③			0,13 [®] /-		10.8	2.3	76	89		AS-System			Polycut 3-2 mowing head								-/• -/•		•	•/-/-			-/-/-	-/-/-
with 2 × AS 2 and AL I																							•					
FSA 45 [®]	4512 011 57		0,13 [®] /-		18	2.3⑤	77		1.7/4.9	-		≤ 250	PolyCut 2-2 mowing head		-	-		-			-/•	-	•	•/-/-	_	-	-/-/-	-/-/-
FSA 57 ³	4522 011 57	30 -	0,28 [®] /-		36	2.7 [®]	74	89		AK-System		280	AutoCut C 3-2 mowing head	-	-	-	-	-		-/	-/•		•	•/-/-	-	-	-/-/-	-/-/-
FSA 57 [®] SET with AK 10 + AL 101	4522 011 57	40 -	0,28 [®] /-	0,4	36	3.5 ⑦	74	89	4.0 / 4.0	AK-System	149	280	AutoCut C 3-2 mowing head	-	-	-	-	-		-/	-/•	-	•	•/-/-	-	-	-/-/-	-/-/-
FSA 57 ³ SET with 2 × AK 10 + AL 101	4522 200 00	- 06	0,28 [®] /-	0,4	36	3.5 ^⑦	74	89	4.0 / 4.0	AK-System	149	280	AutoCut C 3-2 mowing head	-	-	-	-	-		-/	-/•	-	•	•/-/-	-	-	-/-/-	-/-/-
	omfort version THL ErgoStart	M = STIHL W = Electric								O dB(A) with s m/s² with star			Weight excluding fuel, cutting Weight including battery	g tool ar	d guard				nt includir anical out				narger					

[•] Fitted as standard Retrofittable (accessory)

L = Long shaft

C = Comfort version E = STIHL ErgoStart K = Short shaft

M = STIHL M-Tronic W = Electrically heated handles

 $[\]bigcirc$ K-factor in accordance with Directive 2006 / 42 / EC = 2.0 dB(A) with standard tool \odot K-factor in accordance with Directive 2006 / 42 / EC = 2 m/s² with standard tool ③ Fixed engine speed

Weight excluding fuel, cutting tool and guard Weight including battery
 Weight excluding battery, including cutting tool and guard

Mechanical output as a comparative value for petrol-driven brushcutters

		Order number	Displacement (cm³)	Power output (kW /hp)	Power consumption (kW)	Rated voltage (V)	Weight (kg)	Sound pressure level $^{\odot}$ (dB(A))	Sound power level $^{\odot}$ (dB(A))	Vibration level, left/right $^{\odot}$ (m/s²)	STIHL engine (2-MIX / 4-MIX®)	Total length without cutting tool (cm)	Cutting circle diameter (mm)		Standard cutting tool	Tank volume (I)	Drive shaft in shaft	STIHL anti-vibration system	STIHL ErgoStart	M-Troni	Automatic decompression One-handed	multi-function handle	ndle/loop handle	Tool-free handle adjustment	Mowing/shredding/ sawing jobs	Basic harness Double shoulder harness	ADVANCE/ADVANCE PLUS/ADVANCE PLUS bright orange universal harness	ADVANCE/ADVANCE PLUS/ADVANCE X-TREEm forestry harness Carrying system
BATTERY BRUSH	CUTTER																									HARNE	SSES	
FSA 60 R [®]		FA04 011 5700	-	0,52 [®] /-		36	3.1 ^⑤	77	91	3.7/2.0	AK-System	168	350	AutoCut C	C 6-2 mowing head	-	-	-			-	•/	'-/-	-	•/-/-		-/-/-	-/-/
FSA 60 R ³ SET with AK 20 + AL 101 FSA 60 R ³ SET		FA04 011 5740	-	0,52 [®] /-		36	4.3 ⁶	77		3.7/2.0	AK-System	168	350		C 6-2 mowing head	-	-	-					'-/-	-	•/-/-		-/-/-	-/-/
with 2 × AK 20 + AL 10		FA04 200 0002		0,52 [®] /-	0,65	36		77	91	3.7/2.0	AK-System	168	350	AutoCut C	C 6-2 mowing head	-	_	-			_	• •/	/-/-	-	•/-/-		-/-/-	-/-/
FSA 80 R ³	NEW	FA08 011 5720	-	0,8 [®] /-	1,0	36	4.8 ^⑤	81	94	5.2 / 2.9	AK-System	178	380	AutoCut 2	25-2 mowing head	-	solid	-			-	•/	'-/-	•	•/-/-	• -	-/-/-	-/-/
FSA 80 R ³ SET with AK 30 + AL 101	NEW	FA08 011 5730	-	0,8 [®] /-	1,0	36	6.1 [©] 4.9 ^⑤	81			AK-System	178			25-2 mowing head	-	solid	-			-		'-/-	•	•/-/-	• -	-/-/-	-/-/
FSA 80 ³ FSA 80 ³ SET	NEW	FA08 011 5700		0,8 [®] /-	1,0	36	4.9 [©]	81			AK-System				Cut 230-2 blade		solid	-					/•/-	•	•/-/-	- •	0/0/0	
with AK 30 + AL 101 FSA 86 R ³	NEW	FA08 011 5710 FA05 011 5700		0,8°/-	0,65	36	3.2 ^⑤	81 							Cut 230-2 blade		solid						/ • / -	•	•/-/-	- •	0/0/0	
FSA 120 R ³	NEW	FA08 200 0005		0,32°/-	1,0	36	5.0 ^⑤	81			AP-System	173			C 6-2 mowing head 25-2 mowing head			-					'-/-	_	•/-/-		-/-/-	-/-/
FSA 120 ³	NEW	FA08 200 0000		0,8 [©] /-	1,0	36	5.2 ^⑤	81			AP-System AP-System				Cut 230-2 blade		solid						'-/- '•/-	•	•/-/-	- •	-/-/-	-/-/
FSA 120 ³	NEW	FA08 200 0018		0,8 [©] /-	1,0	36	5.0 ^⑤	81			AP-System				25-2 mowing head		solid	_					· / -	•	•/-/-	• -	-/-/-	-/-/
FSA 135 R ³		FA01 200 0003		1,0 [®] /-	1,2	36	4.3 ⑦	80			AP-System				26-2 mowing head		solid	_			_		'-/-		•/-/-		-/-/-	
FSA 135 ³		FA01 200 0001		1,0 [©] /-	1,2	36	4.9 ^⑦	81			AP-System	183	260			_	solid	_					· '•/-	•	•/-/•	- •	0/0/0	
FSA 200 ³	NEW	FA03 200 0000	_	1,6 [®] /-	2,0	36	5.7 ^⑦	85	106	2.2/1.8	AP-System	181	420	AutoCut C	26-2 mowing head	_	solid	4-point			_	-/	· - / -	•	•/-/•	- •	0/0/0	-/-/0 -
FSA 200 ³	NEW	FA03 200 0003	-	1,6 ¹ /-	2,0	36	5.7 ^⑦	85	106		AP-System	181	250	BrushCut	: 250-3 brush knife	-	solid	4-point			-	-/	·-/-	•	•/-/•	- •	0/0/0	-/-/0 -
RGA 140 ³		FA02 011 8800	-	1,0 [©] /-	1,2	36	6.4 [®]	81	93	2.3 / 2.4	AP-System	183	230	RG rota	ary cutting head	-	solid	-			_	-/	·-/-	•	•/-/-	- •	0/0/0	-/-/0 -
ELECTRIC BRUSH	HCUTTE	RS																								HARNE	SSES	
FSE 31		4815 011 4100	-	-	-	230	2.2 [©]	82	92	1.2/1.8	-	110	245	Mowing h	ead with line spool	-	-	-			-	-/	'-/•	•	•/-/-		-/-/-	-/-/
FSE 52		4816 011 4100	-	-	-	220 - 240	2.2 [©]	83	94	3.0/4.5	-	131	300	AutoCut C	C 3-2 mowing head	-	-	-			-	-/	′-/•	•	•/-/-		-/-/-	-/-/
FSE 60		4809 011 4122	-	-	-	230	3.9 [®]	83	94	3.9/3.6	-	153	350	AutoCut C	C 6-2 mowing head	-	flexible	-			-	-/	′-/•	-	•/-/-		-/-/-	-/-/
FSE 71		4809 011 4123	-	-	-	230	4.0 [©]	82	93	3.3/2.9	-	153	350	AutoCut C	C 6-2 mowing head	-	flexible	-			-	-/	′-/•	-	•/-/-		-/-/-	-/-/
FSE 81		4809 011 4124	-	-	-	230	4.7 [©]	83	93	2.9/2.2	-	153	350	AutoCut C	C 6-2 mowing head	-	flexible	-		-	-	-/	'-/●	-	•/-/-			-/-/
PETROL-DRIVEN	BACKP						0.44	07	110	2.2/2.2	4 MIV®	200	270		2 1 270 211 1	0.71	1: 1						, ,		-/ /	HARNE		
FR 131 T FR 220		4180 200 0598 4119 200 0062		1.4 /1.9	-		10.7 [@]			3.7 / 4.0	2-MIX	280			Cut 230-2 blade Cut 230-2 blade	0.71	solid	•			_		'-/- '-/-		•/-/-			-/-/-
FR 230		4151 200 0042		1.55 /2.1						4.2/5.5	2-MIX	272			Cut 305-2 blade	0.81	solid	•					'-/-	_	•/-/-		-/-/-	
FR 235		4151 200 0016		1.55/2.1		_				4.9 / 4.9	2-MIX	272			mowing head 36-2	0.81	solid	•			•		'-/-	•	•/-/-			-/-/-
FR 410 C-E		4147 200 0362		2.0 /2.7		_	10.7 [@]			3.7/3.7	2-MIX	280			mowing head 25-2	0.75	solid	•	• -		- ('-/-	•	•/-/-		-/-/-	
FR 450		4128 207 0011		2.1 /2.9	_	_				1.8/1.6		280			Cut 230-4 blade	0.75		•	• -		- (, '-/-	•	•/-/-			-/-/-
FR 460 TC-EM		4147 200 0364		2.2 /3.0	-	-				3.6/3.3	2-MIX	280			mowing head 36-2	0.75		•	• -	- •			'-/-	•	•/-/-			-/-/-
FR 460 TC-EFM		4147 200 0372	45.6	2.2 /3.0	_	_	11.6 [@]	99	112	3.6/3.3	2-MIX	280	420	AutoCut r	mowing head 36-2	0.75	solid	•	•	• •	- 1	• /	'-/-	•	•/-/-		-/-/-	-/-/-
FR 480 C-F		4128 200 0135	48.7	2.2 /3.0	-	-	11.8 [@]	94	114	2.7/3.0	-	280	420	GrassC	Cut 230-4 blade	0.67	solid	•	- (-	-	• /	'-/-	•	•/-/-		-/-/-	-/-/-
FR 480		4128 200 0133	48.7	2.2 /3.0	-	-	10.9 [@]	94	114	2.7/3.0	-	280	420	GrassC	Cut 230-4 blade	0.67	solid	•			-	• /	'-/-	•	•/-/-		-/-/-	-/-/-
FR 3001		4145 011 3301	30.5	0.84/1.1	-	-	9.4	98	114	4.2 / 5.5	-	280	420	GrassC	Cut 305-2 blade	1.20	solid	-			-	• /	'-/-	-	•/-/-		-/-/-	-/-/-
Fitted as standard	C = Comfo	ort version M :	= STIHL M	1-Tronic	⊕ K-fact	or in accord	lance with	Direction	ve 2006	//2/FC =	2.0 dB(A) with	s standar	dtool	(4) Weight ev	cludina fuel. cuttina t	ool and	auard		9	Weight 4	excluding b	attery c	utting t	ool and ou	ıard			

[•] Fitted as standard Retrofittable (accessory)

F = STIHL Electrostart

3 Infinitely variable engine speed

C = Comfort version E = STIHL ErgoStart

M = STIHL M-Tronic R = Loop handle T = Detachable shaft

 $[\]odot$ K-factor in accordance with Directive 2006 / 42 / EC = 2.0 dB(A) with standard tool ② K-factor in accordance with Directive 2006 / 42 / EC = 2 m/s² with standard tool

Weight excluding fuel, cutting tool and guard
 Weight excluding battery, including cutting tool and guard
 Weight including battery, excluding charger

Weight excluding battery, cutting tool and guard
 Weight excluding battery, including blade and guard
 Weight excluding cable, including cutting tool and guard

[®] Mechanical output as a comparative value for petrol-driven brushcutters

BUSHES AND THIN TREES

CUTTING TOOLS AND MOWING LINES

- Wide variety of cutting tools and mowing lines for different applications
- For everything from simple mowing jobs, through to maintaining young stands
- Mowing lines made from wear-resistant and long-lasting flexible material
- Mowing lines with different shapes, cross-sections and diameters





HEAVY

REEDS AND

GRASS AND LIGHT VEGETATION





AUTOCUT SPOOLS

Retrofittable spools featuring metal deflector in main area of wear, for a longer service life compared with standard spool inserts for AutoCut mowing heads.

For AutoCut 25-2 and 27-2

Order number 4002 710 4321

For AutoCut 36-2, 46-2 and 56-2 4003 710 4310



DUROCUT 40-4®

2.7/3.0/3.3/4.0/

4 × 0.25 ○□G□△

4005 710 2114

Recommended - Not approved

② Numbers in bold type indicate the diameter of the line that the mowing head is equipped with on delivery

o Can be combined 3 Can be equipped with cut-to-length mowing lines as an alternative

⁴ Includes 6 L line pieces





PENTAGONAL MOWING LINES Universal use, with high cutting performance

CF3 PRO HIGH-TECH MOWING LINE Made from three different plastics for flexibility, durability, and high cutting performance.

		ō	ä	8
10	MIN	G LINES ^①		
		0000 930 2284	1.4	16.0
		0000 930 2334	1.6	19.0
		0000 930 3638	1.6	100.0
		0000 930 2335	2.0	14.0
		0000 930 2336	2.0	60.0
		0000 930 2337	2.0	119.0
		0000 930 2338	2.4	14.0
		0000 930 2339	2.4	41.0
		0000 930 2340	2.4	83.0
		0000 930 2246	2.4	253.0
		0000 930 2341	2.7	9.0
		0000 930 2343	2.7	65.0
		0000 930 2227	2.7	208.0
		0000 930 2542	3.0	162.0
		0000 930 2543	3.0	271.0
		0000 930 2569	3.3	573.0

0000 930 3607

0000 930 3603

27.0^②

87.0^②

		Order nu	Diameter	Roll lengtl
ROUND AN	ID QUIE	T MOWING	LINES ^①	
	6 0	000 930 2415	1.6	19.0
	6 0	000 930 2416	2.0	14.0
	6 0	000 930 2418	2.0	60.0
	6 0	000 930 2419	2.4	14.0
	6 0	000 930 2421	2.4	83.0
	6 0	000 930 2535	2.4	253.0
	6 0	000 930 2422	2.7	9.0
	6 0	000 930 2423	2.7	65.0
	6 0	000 930 2414	2.7	208.0
	6 0	000 930 3708	4.0	27.0 ^②
SQUARE M	OWING	LINES ¹		
	0	000 930 2640	2.4	41.0
	0	000 930 2641	2.4	83.0
	0	000 930 2612	2.4	253.0
	0	000 930 2613	2.4	420.0
	0	000 930 2642	2.7	32.0
	0	000 930 2643	2.7	65.0
	0	000 930 2616	2.7	208.0
	0	000 930 2617	2.7	347.0

PLASTIC BLADE SETS

Eight plastic blades.

For PolyCut 2-2 and 3-2

Total blade length 90 mm Order number 4008 007 1000

Twelve plastic blades.

NEW For PolyCut 6-2 and 18-2 Total blade length 130 mm

Order number 4002 007 1020

For PolyCut 28-2 and 48-2

Total blade length 145 mm Order number 4002 007 1000

For PolyCut 6-3, 7-3, 20-3, 41-3 Total blade length 115 mm

Order number 4111 007 1001



LINE PIECES

48 line pieces per packet.

For DuroCut 5-2 and 20-2, size L, 2 mm, serrated Order number 0000 930 3503

For DuroCut 20-2 and 40-4, size XL, 3 mm, serrated Order number 0000 930 3504

For DuroCut 40-4, size XXL, 4 mm, serrated Order number 0000 930 3505

For DuroCut 40-4, size XXL, 4 mm, round (not pictured)

Order number 0000 930 3605

Order number	Diameter (mm)	Roll length (m)
--------------	---------------	-----------------

CF3 PRO HIGH-TECH CRUCIFORM MOWING LINE®

		O	П	Œ
SQUARE MO	JWIN	IG LINES ¹		
		0000 930 2644	3.0	53.0
		0000 930 2619	3.0	162.0
		0000 930 2620	3.0	271.0
		0000 930 2645	3.3	38.0
		0000 930 2622	3.3	137.0
		0000 930 2623	3.3	228.0
PENTAGON	AL M	OWING LINES	0	
		0000 930 3340	2.4	48.0
		0000 930 3341	2.4	97.0
		0000 930 3339	2.4	291.0
		0000 930 3343	2.7	77.0
		0000 930 3303	2.7	215.0
		0000 930 3344	3.0	58.0

0000 930 3305

0000 930 3306

203.0

339.0

3.0

3.0

	0000 930 4318	2.0	45.0
	0000 930 4319	2.0	91.0
	0000 930 4300	2.4	35.0
	0000 930 4303	2.4	70.0
	0000 930 4313	2.4	212.0
	0000 930 4320	2.4	345.0
	0000 930 4301	2.7	26.0
	0000 930 4304	2.7	53.0
	0000 930 4314	2.7	172.0
	0000 930 4321	2.7	280.0
	0000 930 4302	3.0	21.0
	0000 930 4305	3.0	43.0
	0000 930 4315	3.0	134.0
	0000 930 4322	3.0	215.0
	0000 930 4311	3.3	34.0
	0000 930 4316	3.3	113.0
	0000 930 4323	3.3	180.0

ROUND M





















METAL CUTTING TOOLS

	Order number	Connection diameter (mm)	FS 55 R, FS 55, FS 56 R, FS 56, FS 56 C-E, FS 70 RC-E, FS 70 C-E	FSA 80, FSA 80 R, FSA 120, FSA 120 R	FS 80, FS 85, FS 89, FS 91, FS 111, FS 131, FSA 130, FSA 135, FSA 200 R, FSA 200	FSA 135 R, FS-KM	FS 94 RC-E, FS 94 C-E	FS 240 C-E	FS 261 C-E	FS 311			FS 361 C-EM, FS 411 C-EM L, FS 411 C-EM	FS 410 C-EM K, FS 490 C-EM K, FS 490 C-EM KW	FS 460 C-EM, FS 460 C-EM L, FS 461 C-EM, FS 490 C-EM, FS 491 C-EM, FS 491 C-EM L	FS 511 C-EM, FS 561 C-EM	FR 131 T	FR 480, FR 480 C-F	FR 410 C-E, FR 460 TC-EM
GRASSCUT GRASS-CUT1	TING BLADE [®]																		
230 mm (2 F)	4001 713 3805	25.4	•	•	•	•	•	•	-	-			-		-	-	•	•	•
260 mm (2 F)	4001 713 3812	25.4	-	-	•	•	•	•		-			-	-	-	-	•	•	•
230 mm (4 F)	4001 713 3801	25.4	•	•	•	•	•	•		-			-		-	-	•	•	•
230 mm (4 F)	4000 713 3801	20.0	-	-	-	-	-	-	•	•			•	-	•	-	-	-	-
230 mm (8 Z)	4001 713 3803	25.4	•	•	•	•	•	•		-			-	-	-	-	•	•	•
255 mm (8 Z)	4000 713 3802	20.0	-	-	-	-	-	-	•	•			•		•	•	-	-	-
250 mm (32 Z) ^③	4001 713 3813	25.4	-	-	•	•	-	•	-	-			-		-	-	•	•	•
250 mm (32 Z) ^③	4000 713 3812	20.0	-	-	-	-	-	-	•	•			•	•	•	•	-	-	_
250 mm (40 Z) ^③	4001 713 3806	25.4	-	-	-	-	•	•		-			-		_	-	•	•	•
250 mm (40 Z) ^③	4000 713 3806	20.0	-	-	-	-	-	-	•	•			•	-	•	•	-	-	-
BRUSHCUT BRUSH KNIF	E [®]																		
250 mm (3 F)	41127134100	25.4	-	-	•	•	-	•	-	-			-		-	-	•	•	•
300 mm (3 F)	41197134100	20.0	-	-	-	-	-	-	•	•			•		•	-	-		
305 mm "Special" (2 F) ³	4000 713 4103	20.0	-	-	-	-	-	-	•	•			•	•	•	•	-		
350 mm (3 F)	41107134100	20.0	-	-	-	-	-	-	-	-			-	-	-	•	-		-
350 mm "Special" (3 F) ³	4000 713 4100	20.0	-	-	-	-	-	-	-	-			-	-	-	•	-	-	-
SHREDCUT SHREDDER B											_								
270 mm (2 F)	4000 713 3903	20.0	-	-	-	-	-	-	•	•			•	-	•	-	-		
320 mm (2 F) WOODCUT CIRCULAR SA	4000 713 3902	20.0	-	- IGO	-	-	-	-	-	-	_		-	-	-	•	-	-	-
200 mm (80 Z)	41127134201	25.4	-	_		_		•		_	-		_	_	_	_		_	_
200 mm (44 Z)	4000 713 4200	20.0								•	_								
225 mm (48 Z)	4000 713 4205	20.0											•			•			
WOODCUT CIRCULAR SA			OTH [©]								-								
200 mm (22 Z)	41127134203	25.4	-	-	•	-	-	•	-	-			-	-	-	-	-	-	-
200 mm (22 Z)	41197134200	20.0	-	-	-	-	-	-		•			_	•	-	-	-	_	_
225 mm (24 Z)	4000 713 4201	20.0	-	-	-	-	-	-	•	-			•	•	•	•	-		
200 mm (22 Z) HP ^⑦	4001 713 4203	25.4	-	-	•	-	-	•	-	-			-	-	-	-	-	_	_
200 mm (22 Z) HP [⊙]	4000 713 4203	20.0	-	-	-	-	-	-	-	•			-	•	-	-	-	-	
225 mm (22 Z) HP ^⑦	4000 713 4202	20.0	-	-	-	-	-	-	•	•			•	•	•	•	-	-	
250 mm (26 Z)	4000 713 4204	20.0	-	-	-	-	-	-	•	-			•	-	•®	•	-	-	-
WOODCUT CIRCULAR SA	AW BLADE, CARE	BIDE ^{©®}																	
225 mm (36 Z)	4000 713 4211	20.0	-	-	-	-	-	-	•	-			•	•	•	•	-		-
225 mm (22 Z) HP [©] 250 mm (26 Z) WOODCUT CIRCULAR S	4000 713 4202 4000 713 4204 AW BLADE, CARE	20.0 20.0 BIDE [©] ©	-	- - -	-	-	- - -	- - -	٠	-		Ŀ	•	-		•	- - -	- - -	



1 GRASSCUT 250-32 UPGRADE KIT



For converting clearing saws that have a line mowing head to the GrassCut 250-32 low-spin grass-cutting blade, with all attachments and transport guard included.

- 1 × GrassCut 250-32 (25.4 mm connection diameter)
- 1 × metal tool transport guard
- 1 × rider plate
- 1 × thrust washer
- 1 × collar nut

For FSA 135, FS 89, FS 91, FS 94, FS 111, FS 131, FS 200, FS 240, FR 131 T, FR 410, FR 460 and FS-KM

Order number 4001 007 1003



PROFESSIONAL TIP

Flying stones and gravel often create problems when mowing with clearing saws on traffic islands or in public parks and green spaces. STIHL has the answer: the low-spin 250-32 grass-cutting blade with KWF certificate reduces the safety distance from objects and vehicles to three metres. Thanks to the special tooth shape, the risk of particles flying around is reduced to a minimum. The result is greater safety, maximum working comfort and quicker results.



 Recommended Not approved

F = Blades ① Only approved with guard

Z = Teeth

② Low-spin 3 Very durable, long service life

④ Only approved with shredder guard

③ Only approved for clearing saws with bike handle

Only approved with stop guard, see page 289

7) HP = High performance (20% more cutting performance)

For explanation of quality marks, see page 491
Can only be used for FS 491 C-EM

UNIVERSAL GUARD FOR LINE MOWING HEADS AND METAL TOOLS



4180 007 1028 420/260

-/260

GUARDS FOR METAL TOOLS 4863 710 8100



4144 710 8116 -/230 4147 710 8101 -/305 4147 710 8115 -/305 4147 007 1021 -/305 4148 710 8105 -/350

GUARDS FOR LI	NE M	OWING HEADS A	ND POLYC	UT									
		4144 710 8117	420/-	•	-	-	-	-	-	-	-	-	-
		4147 710 8100	480/-	-	-	-	•	-	-	-	-	-	-
		4863 710 8120	380/-	-	-	-	-	-	-	-	-	-	-
		4180 007 1030	420/-	-	•	•	-	-	-	-	-	-	-
		FA05 710 8100	350/-	-	-	-	-	-	-	-	•	-	-
		FA05 710 8101 ^①	350/-	-	-	-	-	-	-	-	•	-	-
		4147 710 8112	520/-	-	-	-	-	-	•	-	-	-	-
		4148 710 8104	560/-	-	-	-	-	-	-	•	-	-	-
	NEV	V 4144 710 8127	380/-	-	-	-	-	-	-	-	-	•	-
	NEV	V FA03 710 8100	450/-	_	_	-	-	-	_	_	-	-	•

SHREDDER STARTER PACK (SHREDDER BLADE, SHREDDER GUARD AND FASTENING COMPONENTS) 4147 007 1011 -/ 270 4147 007 1023 -/270

-/320

-/200





4147 007 1008 ³	-/200	-	-	-	•	-	-	-	-	-	-
4147 007 1009 ^③	-/225	-	-	-	•	-	-	-	-	-	-
4147 710 8210	-/200	-	-	-	-	•	-	-	-	-	-
4147 710 8211	-/225	-	-	-	-	•	-	-	-	-	-
4148 710 8201	-/225	-	-	-	-	-	-	-	-	-	-
4148 710 8202	-/225	-	-	-	-	-	•	-	-	-	-
4148 710 8203	-/250	-	-		-	-	•	•	-	-	-

② Only approved for clearing saws with bike handle

4148 007 1012

4180 710 8202

3 Conversion only possible in connection with guard ring4147 717 2701, included in delivery 4) For explanation of quality marks, see page 491

ACCESSORIES OR CUTTING TOOLS

- Files and guards
- For a variety of applications and jobs

MILL SAW FILES

Flat files for brush knives and scratcher-tooth circular saw blades. 200 mm.

Order number 0814 212 3310

With case for tidy storage. Order number 0814 212 3000



FILE HANDLES

Wooden handle for all triangular, flat, round and Hexa files.



NEW For 3.2 mm files Order number 0811 490 7862

For files of 4.0 to 5.5 mm

Order number 0811 490 7860

FH₃

softgrip handle. For flat files up to 150 mm.



Order number 4005 007 1002

head service life.

For DuroCut 20-2

For PolyCut 28-2 and 48-2 Order number 4003 007 1001

WEAR AND TEAR PROTECTION

Can be screwed onto main area of wear for a longer mowing

SHARPENING TEMPLATES

For chisel-tooth circular saw blades.

Order number 4020 893 5000

For brush knives.

Double-bladed brush knife Order number 4020 890 5501

Triple-bladed brush knife Order number 4020 890 5500

SAW SET

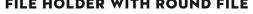


FILE HOLDER WITH ROUND FILE

Order number 5605 750 4343







For chisel-tooth circular saw blades.





HARVESTERS IN DETAIL



TECHNOLOGY


- O1 RAKE With separately angled prongs made from tough, lightweight carbon fibre.
- **02** LONG-LIFE AIR FILTER SYSTEM Ensures a long filter service life and reliable engine protection, even under the toughest conditions.
- **03** MANUAL FUEL PUMP By priming the manual fuel pump several times before starting up, you can reduce the number of pulls needed on the starter cord by 40%. This is achieved by ensuring that sufficient fuel is made available more quickly when you start the tool.

CONVENIENCE

- **04** MULTI-FUNCTION HANDLE All the engine control functions are at your fingertips. Making operation easy and reliable.
- **05** TRANSMISSION WITH LIFETIME LUBRICATION For low-maintenance use.
- **06** DETACHABLE ALUMINIUM SHAFT Light, durable, detachable and with a tube handle for better grip.

HARVESTERS

- For easy harvesting of small fruits such as olives, pistachios and other nuts
- Shaking motions are optimally transferred to the branch
- Low vibration and minimum effort



SP 92 C-E

24.1 cm³ • **0.9** kW / 1.2 hp • **5.4** kg^①

Very light harvester with rakes for olives and small fruits. STIHL 2-MIX engine, STIHL anti-vibration system, STIHL ErgoStart, control handle with STIHL ECOSPEED part throttle function, harness, adjustable raking speed, total length 231 cm.



Order number 4259 011 0704

SP 92 TC-E FA08 200 0019

SP 452

41.6 cm³ · 2.0 kW / 2.7 hp · from 14.1 kg^①

Powerful harvester with a hook for harvesting olives and small fruits. With STIHL anti-vibration system, proven STIHL 2-MIX engine, STIHL ElastoStart, and harness. Available in three shaft lengths.



SP 452 with 1.86 m shaft Order number VB01 200 0010

SP 452 with 2.26 m shaft

Order number VB01 200 0011

SP 452 with 2.60 m shaft

Order number VB01 200 0012

C = Comfort version E = STIHL ErgoStart

1) Weight excluding fuel, fully assembled

T = Detachable shaft

Please note that not all products are equipped with the features presented here. Only the most important features are described on this page. For further explanations and information, see from page 482 and online at stihl.com.

SP 482

45.6 cm³ · 2.2 kW / 3.0 hp · from 14.1 kg^① Heavy-duty harvester with hook for olives and small fruits, for professional harvesting work. With STIHL anti-vibration system, proven STIHL 2-MIX engine, STIHL ElastoStart, and harness. Available in three shaft lengths.



SP 482 with 1.86 m shaft Order number VB01 200 0008

SP 482 with 2.26 m shaft

SP 482 with 2.60 m shaft Order number

PC 75

25.4 cm³ • **0.95** kW / 1.3 hp • **8.2** kg^①

Easy harvesting of palm fruits at heights up to 5.5 m. A robust telescopic shaft with a multifunction handle, clean cutting thanks to a forged sickle, easychange cutting tool, manual fuel pump, long-life air filter system, minimum vibration, total length 286-399 cm.



PC 70

25.4 cm³ · **0.95** kW / 1.3 hp · **6.0** kg ^① Easy harvesting of palm fruits at heights up to 3 m. A robust shaft with a multi-function handle, cuts cleanly thanks to a forged sickle, easy-to-change cutting tool, manual fuel pump, long-life air filter system, minimum vibration, total length 223 cm.

Order number 4248 011 0700



HS 52

27.2 cm³ · 0.75 kW / 1.0 hp · 5.0 kg^①

Lightweight hedge trimmer specifically for harvesting tea. Side-mounted handle for good cut control and ideal application of force. Single-sided cutting blade with sharpened upper and lower blade as well as a sharpened tip. Aluminium catcher plate for controlled removal of cuttings. With an eyelet for the carry strap.

Bar length 60 cm 4228 011 2943 Order number





Lightweight and powerful battery olive harvester for professional harvesting of mainly olives but also almonds and nuts. Connecting cable with maximum user freedom; short rigid shaft for precise movements in the tree crown. Rake with eight carbon fingers and synchronous movement for more efficient harvesting. Three-level speed control adjustable to suit fruit ripeness. Lightweight magnesium engine housing and low weight for comfortable work.

SPA 130 excluding battery and charge

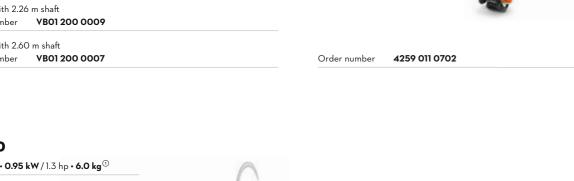






Powerful battery olive harvester for professional harvesting of olives, almonds and nuts. Connecting cable with maximum freedom for the user, and professional telescopic shaft for precise movements even in high and branchy tree crowns. Rake with eight carbon fingers and synchronous movement for more efficient harvesting. Three-level speed control adjustable to suit fruit ripeness. Lightweight magnesium engine housing and low weight for comfortable work.

SPA 140 excluding battery and charge Order number VA02 011 0701



PARTS AND ACCESSORIES FOR HARVESTERS

- Attachments for a wide range of applications
- Shaft extensions for easier harvesting
- Comfortable harness



SP-KM

For easy harvesting of nuts, pistachios and olives. Two separately angled rakes, especially light, low vibration.

For KM 56 RC-E, KM 90 R, KM 94 RC-E and KM 100 R Order number 4249 740 5000



SP 10 ATTACHMENT

For easy harvesting of nuts, pistachios and olives. Two separately angled rakes, especially light, low vibration.



For FS 90 R, FS 100 R, FS 110 R, HL 95 K - HL 100, HT 100, FT 100, FC 85, FC 95 and FC 110

Order number 4249 740 5000

SP 20 ATTACHMENT

Convenient harvesting of Arabica coffee. Excellent harvesting performance due to different rakes and optimum transmission design.



For KA 85 R, KA 120 R, FS 85 R, SP 92, HL 92, HL 94 and HT 70 K Order number 4260 740 5101

SP 20 RAKE



WR 6 Universal rake with 6 fingers Order number 4260 740 5101

WR 6-2 (as in the image)

Double-row rake for trees that have grown together

Order number 4260 740 7201



WR 9 performance rake with 9 fingers for fast work progress

Order number 4260 740 7202

SHAFT EXTENSIONS

Made of aluminium. Included in delivery with the HT-KM, HL-KM and SP-KM KombiTools. Extends range by 50 cm. Weight 0.6 kg.

Order number 0000 710 7100

Made of carbon fibre. Included in delivery with the HT-KM, HL-KM and SP-KM KombiTools. Shaft extension 1 m, aluminium outer shaft, extra-light. Weight 0.9 kg.

Order number 0000 710 7102

PROTECTIVE TUBE SET

Four protective tubes for the rake rod in order to reduce damage to branches and olives.

For SP 90, SP 90 T, SP 92 C-E, SP 92 TC-E, SPA 65 and SP-KM Order number 4249 007 1005

SERVICE KITS

You can perform simple maintenance tasks on your STIHL petrol-drive harvesters with the help of our service kits. Each kit includes a spark plug, fuel filter and air filter. With proactive, regular standard maintenance you can not only protect machine components and parts against dirt and damage, but also maximise the service life of your power tool. The only implement you need for maintenance is the combination socket tool supplied with your STIHL power tool.

Service Kit 21 for SP 400, SP 401, SP 450, SP 451, SP 481

Order number 4134 007 4101

Service Kit 23 for PC 70. PC 75 (machine number > 366055274) Order number 4147 007 4101

Service Kit 27 for SP 452, SP 482 Order number 4147 007 4101

Service Kit 28 for SP 92, KM 94 Order number 4149 007 4103

CHISEL



Order number 4248 702 7400

SICKLE

For PC 70 and PC 75








9.1 - 18.5^⑤

AP-System

184 - 242



 Fitted as standard

SPA 140

C = Comfort version E = STIHL ErgoStart T = Detachable shaft

NEW VA02 011 0701

① K-factor in accordance with Directive 2006 / 42 / EC = 2.5 dB(A)

(a) K-factor in accordance with Directive 2006/42/EC = 2 m/s²

3 Weight excluding fuel, fully assembled

Weight excluding battery

3.2⁽⁴⁾

77 - 79^⑤

Values from retracted to fully extended shaft



FARMING TOOLS AND ACCESSORIES

- Six products with a powerful engine for working on agricultural land
- For soil cultivation and ventilation, creating planting rows, removing scrub, and watering fields
- Long lasting, extremely tough and reliable
- Fast and easy maintenance



FS 230

Order number

40.2 cm³ • 1.55 kW / 2.1 hp • 7.1 kg^①

Robust and powerful clearing saw for mowing grass and scrub with grass cutting blade or mowing line. Very comfortable working thanks to the cruise control function, ergonomic bike handle and multi-function control grip. With double shoulder harness.



→ For further information see on page 274

4151 200 0041




FR 230

40.2 cm $^3 \cdot 1.55$ kW / 2.1 hp $\cdot 10.2$ kg $^{\odot}$

For mowing work in areas that are difficult to access. Great for mowing tasks, with metal tools and a nylon mowing head. Multi-function handle, loop handle, padded carrying system. Very comfortable working thanks to the cruise control function.

Order number 4151 200 0042

→ For further information see on page 278



3 Net weight excluding fuels and lubricants





ONE POWERFUL ENGINE -SIX POWERFUL FARMING TOOLS

The STIHL engine in proven quality is robust, durable and reliable. It gives the STIHL FS 230, FR 230, SG 230, WP 230, BC 230 and BT 230 farming tools exactly the power you need for your work. Both the spark plug and the air filter can be replaced easily and quickly for simple maintenance.



SG 230

40.2 cm $^3 \cdot 1.55$ kW / 2.1 hp $\cdot 13.3$ kg $^{\odot}$

Compact sprayer with a large spraying range for applying liquid pesticides even in hard-to-reach and remote areas. The sturdy carrying frame ensures good stability on a range of surfaces. With suction hose, suction basket and return hose as standard. Available as accessories: spray lance and 30 m spray hose for extended range.

Order number **\$B02 011 6700**

→ For further information see on page 328



WP 230

40.2 cm³ · max. 15 m³/h · 11.3 kg³

Compact water pump for watering smaller areas. With powerful motor for high vertical and horizontal flow rates of up to up to 15 m³/h. The robust frame ensures good stability on on various types of surfaces. The integrated strainer protects the engine against small objects and dirt particles.

→ For further information see on page 387





BC 230

40.2 cm³ · 1.55 kW / 2.1 hp · 20.2 kg^①

Cultivator for loosening and preparing soil, working in mulches and furrowing. High-quality features include a folding support frame and ergonomic handle design, with the handles protected against dirt when laying the tool down. Fitted with 10" rotating blades for optimal performance and reaching a depth of up to 80 mm.

For further information see on page 310



BT 230²

40.2 cm³ · 1.55 kW / 2.1 hp · 10.9 kg³

Robust and powerful one-man earth auger. For holes up to 12" deep. Ideal for creating fences. Can be fitted with standard auger bits (150 - 250 mm), or with an optional adapter for use with the STIHL drill bit range. Support cushion available as accessory.

→ For further information see on page 317

SPRAY LANCE

For targeted application of liquid pesticides.



For SG 230

Order number \$802 500 0901

SUPPORT CUSHION

Fits against the body or leg during drilling. For high comfort and smooth and accurate earth auger guidance.

For BT 230

Order number 4313 748 2501



VACUUM HOSE

30 m spray hose for extended range.



For SG 230

Order number \$802 500 0800

ADAPTER (NOT PICTURED)

For use with the STIHL drill range.

For BT 230

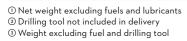
Order number 4404 682 3900



APPROPRIATE FUELS AND LUBRICANTS

SEE FROM PAGE 404



























POWER TILLERS IN DETAIL



TECHNOLOGY

- **01** POWERFUL ENGINE Powerful STIHL EHC 700 engine for particularly tough jobs.
- **02** ADJUSTABLE PICK TINES Individual adjustment of the working width to the respective area of application.
- **03** ADJUSTABLE BRAKE SPUR Adjustable for different applications, soil conditions and heights.

COMFORT

04 HANDLEBAR WITH HEIGHT AND SIDE **ADJUSTMENT**

Greater working comfort achieved through individual adjustment of the handlebar to the user's size and application.

05 FOLDING TRANSPORT WHEEL

For transporting the power tiller with pick tines mounted over short distances and for manoeuvring or parking the power tiller.

TILLERS AND ACCESSORIES

- For use in agriculture, landscaping and garden centres
- For digging over soils and beds with little physical effort
- Very comfortable to operate
- Powerful and low-vibration





BC 230

40.2 cm³ · 1.55 kW / 2.1 hp · 20.0 kg^①

Cultivator for loosening and preparing soil, working in mulches and furrowing. Easy to manoeuvre, even in narrow fields. High-quality features include a folding support frame and ergonomic handle design, with the handles protected against dirt when laying the tool down. Fitted with 10" rotating blades for optimal performance and reaching a depth of up to 80 mm.



APPROPRIATE FUELS AND LUBRICANTS

SEE FROM PAGE 404



MH 610

212 cm³ · 4.4 kW / 6.0 hp · 63.0 kg^①

Very powerful and robust tiller for heavy use and tough soils. Very comfortable to operate, for tilling that requires little physical effort. Two forward gears for precise propulsion.

Order number **6250 011 3900**



MH 710

252 cm³ • **5.2** kW / 7.1 hp • **110.0** kg ^①

The most powerful STIHL tiller for very demanding applications, extremely heavy soils and large areas. Very comfortable to operate, for tilling that requires little physical effort. Including PTO (power take-off) for driving additional work tools.

Order number **6251 011 3900**



	Order number	Working width (cm)	Tilling set (Ø in cm)	Drive	Tank volume (1)	Engine type	Displacement (cm³)	Rated output (kW / hp)	Working speed (rpm)	Weight [©] (kg)	Guaranteed sound power level (dE	Measured sound pressure level (d	Sound pressure level uncertainty $^{\mathbb{G}}$	Vibration level (m/s^2)	Vibration level uncertainty $^{\odot}$ (m/s 2	Central handlebar adjustment
POWER TILLERS																
BC 230	YB01 011 5400	25	25	1V	0.81	2-stroke engine	40.2	1.55 /2.1	3,600	20.0	-	-	-	-	-	-
мн 610	6250 011 3900	79	31	2V + 1R	3.6	STIHL EHC 600	212	4.4 /6.0	3,600	63.0	96	83	3	6.9	2.76	•

5.2 / 7.1

3,600

110.0

3

10.8

4.32

252

STIHL EHC 700

• Fitted as standard R = Reverse gear

MH 710

V = Forward gear

6251 011 3900

① Net weight excluding fuels and lubricants ② Uncertainties in accordance with Directive 2006/42/EC

2V + 1R

3.6























EARTH AUGERS IN DETAIL



TECHNOLOGY

01 STIHL 4-MIX® ENGINE Combines the advantages of a 2-stroke and 4-stroke engine. Lower consumption, lower emissions, no need for oil servicing. Less obtrusive noise. Excellent engine power and high torque.

CONVENIENCE

- **02** STIHL ANTI-VIBRATION SYSTEM Reduces the transmission of engine vibrations to the handle area and therefore the body. For more pleasant and effortless work.
- **03** SINGLE-HANDED MULTI-FUNCTION HANDLE All the engine control functions are integrated into the left handle. The machine can be controlled at the push of a button.

04 LARGE-AREA SUPPORT CUSHION

Positioned next to your body or leg during tool use, for a high degree of comfort and steady and precise earth auger guidance.

SAFETY

05 QUICKSTOP DRILL BRAKE

The QuickStop drill brake with release lever interrupts the power if the drill jams. The brake system makes it easy for jammed drills to be screwed back out.

Please note that not all products are equipped with the features presented here. Only the most important features are described on this page. For further explanations and information, see from page 482 and online at stihl.com.

EARTH AUGER, **PARTS AND ACCESSORIES**

- Versatile use e.g. in horticulture and landscaping, agriculture, in forests, or in
- Ideal for drilling holes in the ground for fence posts, seedlings, or trees, as well as for taking soil samples
- Various drill bits, shaft extensions, support cushions, and drill chucks are available as accessories





BT 131

36.3 cm³ · 1.4 kW / 1.9 hp · 10.0 kg^①

Powerful earth auger with QuickStop drill brake, STIHL 4-MIX ® engine, STIHL anti-vibration system, single-handed multi-function handle, air filter with long service life, and large support cushion. Drilling tool not included in delivery.

Order number 4313 011 2120



BT 230²

40.2 cm³ • 1.55 kW / 2.1 hp • 10.9 kg^①

Robust and powerful one-man earth auger. For holes up to 12" deep. Ideal for creating fences. Can be fitted with standard auger bits (150 - 250 mm), or with an optional adapter for use with the STIHL earth auger bit range. Support cushion available as accessory.



APPROPRIATE FUELS AND LUBRICANTS

SEE FROM PAGE 404

① Weight excluding fuel and drilling tool ② Drilling tool not included in delivery











Proven high-torque engine for drilling work in pairs. With STIHL ElastoStart as standard, start lock and reverse rotation lock, long-life air filter system, additional stop switch for the second operator, and fold-out frame.

Order number 4308 200 0004



SERVICE KIT 31

Tackle your own straightforward maintenance work with the Service Kit 31 for STIHL petrol-driven power tools: each kit contains a spark plug, fuel filter, and paper air filter. With proactive, regular standard maintenance, you can protect your power tool against dirt and damage while also increasing its service life. The only additional maintenance implement you need is the combination socket tool supplied with your STIHL power tool.

For BT 131, FR 131, FS 131, FS 311, KM 131
Order number 4180 007 4103

	Order numbe	Diameter (mm	Length (mm)	Suitable for earth augers	os O
ACCESSORIES FOR EARTH AUGE	RS				
EARTH AUGER BIT	4404 680 2004	40			
1 1 1	4404 680 2006	60			
	4404 680 2009	90	- 695	BT 106, BT 106 C,	
1 1 4	4404 680 2012	120	073	BT 120 C, BT 121,	For all ground types.
	4404 680 2015	150		BT 130, BT 131	
	4404 680 2020	200	_		
	4404 680 2030	300	750		
EARTH AUGER BIT	4400 000 4209	90			
	4400 000 4212	120			
>	4400 000 4215	150	700		
—	4400 000 4220	200		BT 360	For all ground types.
1	4400 000 4225	250			
1	4400 000 4228	280			
•	4400 000 4235	350			
PLANT SPIRAL EARTH AUGER BIT	4311 680 2515	150	525	BT 106, BT 106 C, BT 120 C, BT 121, BT 130, BT 131	Special auger bit for — drilling bore holes for plants.
	44445 000 4235	350	420	BT 360	Cylindrical shape.

ACCESSORIES FOR EARTH AUGERS SOIL LOOSENER EARTH AUGER BIT BT 106, BT 106 C, BT 120 C, 4404 680 1900 260 660 BT 121, BT 130, BT 131 Special auger bit for loosening soil and planting. 4440 000 4200 BT 360 870 400 SHAFT EXTENSIONS BT 106, 4313 680 2300 250 BT 106 C, BT 120 C, BT 121, BT 130 4311 680 2350 450 BT 131 For extending the earth auger bit in deep bore holes. 4470 000 4205 500 BT 360 4470 000 4210 1.000 SUPPORT CUSHION BT 106 C, 4311 748 2500 BT 120 C As a replacement for the existing support cushion. BT 121, BT 130, 4313 748 2501 **DRILL CHUCK** BT 106. BT 106 C, For twist drills up to Ø 13 mm. BT 120 C, 4311 680 4010 For use with drills with BT 121, cylindrical connectors. BT 130, BT 131 **ADAPTER** 4404 682 3900 BT 230 For use with the STIHL drill range. (NOT PICTURED) level[®] (dB(A)) EARTH AUGER® BT 131[©] 4313 011 2120 10.0 92 100 1.7 / 2.0 4-MIX® 200 36.3 **1.4**/1.9 BT 230 UB01 011 2100 40.2 **1.55**/2.1 10.9 250 BT 360 4308 200 0004 **2.9**/3.9 28.8 99 111 6.8/8.7 50 60,3

Fitted as standard

Only while stocks last!

- ① Weight excluding fuel and drilling tool
- ② K-factor in accordance with Directive 2006 / 42 / EC = 2.0 dB(A)
- ③ K-factor in accordance with Directive 2006 / 42 / EC = 2 m/s²
- 4 Drilling tool not included in delivery5 With large support cushion



EARTH AUGER 317

æl......

-205

5

















Chuck width 13 mm.

DRILL CHUCK

Order number 4314 710 6500

HARNESS

Enables easy transportation of the tool. For BT 45.



STRAP

Ideal for supporting the machine hands-free. For BT 45



Order number 4314 710 9000



Order number 4314 710 6500

WATER ATTACHMENT SET

PARTS KITS

For drilling wood.

Tool-free

With key

Order number

Order number

4314 007 1004

4314 007 1000

(NOT PICTURED)

To adapt the hand-held drill for core drilling with water. Includes holder, hose connection with ball

Order number 4314 007 1005



ADAPTER

Order number

For drilling ice

Order number

4314 007 1004

4314 007 1000

(NOT PICTURED)

For drilling planting holes

valve and coupling for core drill bit with 1/2" attachment up to 150 mm in diameter. For BT 45.



ground with spiral and spurs. With six-socket connector.

Length 320 mm

Ø 13 mm Order number 4314 682 5013

Length 460 mm Ø 19 mm

4314 682 5019 Order number

Ø 22 mm Order number

4314 682 5022

Ø 25 mm

BT 45

BT 45

For drilling wood

4314 682 5025 Order number



Interchangeable head and M14 connection thread.

Length 590 mm

Ø 3" (76 mm) 4314 680 1903 Order number

Ø 4" (102 mm) 4314 007 1004 Order number

Ø 5" (127 mm)

4314 680 1905 Order number

0.8 / 1.1

0.8/1.1

7.2 / 6.1

 \odot K-factor according to Directive 2006/42/EC = 2.0 dB(A)

② Drilling tool not included in delivery

HAND-HELD DRILLS®

For drilling planting holes



in accordance with EN 388 and EN 420.

① Weight excluding fuel, fully assembled



HAND-HELD DRILLS

AND ACCESSORIES

• For joiners, workmen, municipal workers,

• For drilling wood, erecting fences and

• For digging planting holes in garden

• Comprehensive range of practical

accessories

benches, and restoring timber structures

design, from flowers to perennial plants

gardeners and landscapers



BT 45

WOOD DRILL

27.2 cm³ • **0.8 kW** / 1.1 hp • 4.8 kg^①

4314 200 0000

BT 45

PLANTING HOLE AUGER

27.2 cm³ · **0.8 kW** / 1.1 hp · 4.8 kg^① Hand-held drill with powerful

petrol engine for drilling planting holes. As standard with drill adapter and additional handle for drilling planting holes. Two forward gears, reverse gear and neutral position. Available with adapter

and additional handle for drilling planting holes.

Order number 4314 200 0001



These protective gloves made entirely from cowhide leather are comfortable and pleasant to wear, as well as being extremely durable and offering protection



4314 200 0000

4314 200 0001

27.2

27.2

103

103

910 2.710 7.2 / 6.1 910 2,710 810

3 K-factor according to Directive 2006/42/EC = 2 m/s²

































MISTBLOWERS IN DETAIL



TECHNOLOGY

- **01** STIHL 2-MIX ENGINE
 - The STIHL 2-MIX engine is not only very powerful and reliable, but it also reduces exhaust pollution as well as consumption, and therefore operating costs.
- **02** 2-IN-I CONVERSION MECHANISM The universal SR 450 can be quickly and easily switched from spraying to dusting - there's no need for a separate conversion kit or specialist technical skills.

CONVENIENCE

- **03** TANK WITH LARGE FILLER OPENING
 - The large filler opening ensures the container can be filled quickly and cleanly. The inside of the container is easily accessible, making it simple to clean.
- **04** MEASURING SYSTEM WITH CONVENIENT DOSING **LEVER**
 - On the SR 450 the large metering lever for dusting or spraying granules is just below the control handle. In just a few seconds the flow of powder can be switched on and off, and the exact amount can be set in precise increments.
- **05** SINGLE-HANDED MULTI-FUNCTION HANDLE The engine controls and the valve for the sprayer element are on the control handle. In addition to the engine controls, the sprayer element can be switched on and off quickly and effortlessly with one hand.

MISTBLOWERS, **PARTS AND ACCESSORIES**

- For use in orchards, vegetable cultivation and vineyards
- For spreading liquids, granules and seeds
- Ergonomic and less tiring
- Perfect for use on tall-growing plants



SR 200

27.2 cm³ · 10.0 l · 7.8 kg^①

Lightweight mistblower which is extremely comfortable to carry thanks to compact design and a centre of gravity that is close to the body. Ideal for crops up to 2.5 m in height. Straightforward starting technology, single-hand multifunction handle and protective collar with spill protection. Standard with cone, deflection and double-deflection mesh.

Order number 4241 011 2601



SR 420 56.5 cm³ · 13.0 l · 11.1 kg^①

Powerful mistblower with comfortable shoulder straps. Standard with cone, deflection and double-deflection mesh.

Order number 4203 011 2619

① Weight excluding fuel, fully assembled



SR 430

63.3 cm³ • 14.0 l • 12.2 kg^①

Powerful mistblower for a large spray range. Easy to start, comfortable shoulder straps and single-hand multi-function handle. Standard with cone, deflection and double-deflection

4244 011 2600



Powerful mistblower with 20 liter tank and STIHL 2-MIX engine. Easy to start. comfortable straps, single-hand multi-function handle. Standard with cone, deflection and double-deflection mesh.

Order number 4244 011 2630

63.3 cm³ · 20.0 l · 12.6 kg^①

Please note that not all products are equipped with the features presented here. Only the most important features are described on this page. For further explanations and information, see from page 482 and online at stihl.com.

SR 450

63.3 cm³ · 14.0 l · 12.8 kg^①

Similar to the SR 430 version. Also fitted with a quick 2-in-1 conversion mechanism for dusting and spraying granules. Easy and precise dust metering.

MISTBLOWERS AND SPRAYERS

Order number 4244 011 2641



SR 5600

56.5 cm³ · 13.0 l · 11.2 kg^①

Powerful mistblower with large spraying range and largecapacity spray tank. With comfortable straps, single-hand multi-function handle and locking gas for high working comfort.

Order number 4253 011 2600



SERVICE KIT 38

Tackle your own straightforward maintenance work with the Service Kit 38 for STIHL petrol-driven blowers and mistblowers: each kit contains a spark plug, fuel filter, and paper air filter. With proactive, regular standard maintenance, you can protect your power tool against dirt and damage while also increasing its service life. The only additional maintenance item you need is the combination socket tool supplied with your STIHL power tool.

For BR 350, BR 430, BR 450, SR 430, and SR 450 Order number 4244 007 4100

PRESSURE PUMP ATTACHMENT SET

Increases the application rate while spraying upwards. Ideal for efficiently spraying medium to tall trees. Mixes the liquid in the tank.



For SR 430, SR 450

Order number 4244 007 1004

For SR 200 (not pictured) Order number 4241 007 1006

ULV NOZZLE SET

For spreading small amounts of liquid.

For SR 430, SR 450

Order number 4244 007 1022

For SR 200 (not pictured)

Order number 4241 007 1009

HIP BELT

Distributes the weight across the hips and shoulders and therefore ensures heightened user-comfort.

For SR 200, SR 430, and SR 450 Order number 4203 710 9102

MISTBLOWERS

SR 200

SR 420

SR 430

SR 440

SR 450

SR 5600



EXTENSION HOSE

Extends the spraying tube by 33 cm. Use with pressure pump is recommended.

For SR 430 and SR 450. Order number 4244 770 0300



	Order num	Displaceme	Container	Weight [⊙] (k	Sound pres level® (dB(Sound pow level [®] (dB(,	Vibration le	STIHL engi (2-MIX / 4-N	Maximum a throughput	Max. horizo	STIHL anti-	STIHL Elast	Long-life ai	Dusting fun	One-hande function ha	
(5)																
	4241 011 2601	27.2	10.0	7.8	94	104	1.5	2-MIX	780	9.0	•	-	-	-	•	
	4203 011 2619	56.5	13.0	11.1	101	114	2.3	2-MIX	750	12.0	•	•	•	0	•	
	4244 011 2600	63.3	14.0	12.2	97	109	1.9	2-MIX	1,300	14.5	•	•	•	-	•	
	4244 011 2630	63.3	20.0	12.6	97	109	1.9	2-MIX	1,300	14.5	•	•	•	•	•	

4244 011 2641 63.3 14.0 12.8 101 110 1.9 2-MIX 1,300 14.5 • • • •

4253 011 2600 56.5 13.0 11.2 99 110 3.3 2-MIX 1,260 12.0 • • • •

PROFESSIONAL TIP The sprayer is ideal for treating field crops such as young plants and seedlings, vegetables and ornamental plants, low shrubs and small trees. It enables precise distribution of the liquid and ensures that neighbouring plants are not affected. Vertical crops such as high vegetables, grape vines, shrubs and trees are treated using a mistblower. The petrol engine turns the blower wheel and generates a flow of air that blows the leaves around. The liquid is dispensed in the air flow. In this way, the agent also affixes itself to the undersides of the leaves.

Fitted as standard

Weight excluding fuel, fully assembled

② K-factor in accordance with Directive 2006 / 42 / EC = 2.0 dB(A)

3 K-factor in accordance with Directive 2006 / 42 / EC = 2 m/s²

Without blowing system

(§) All local regulations must be followed when using mistblowers









- Manual sprayers for use around the home and garden, and on medium-sized cultivation areas
- Battery sprayer for use in horticulture and landscaping, as well as in orchards and vegetable growing.
- For treating individual plants and precisely distributing liquid pesticides and fertilisers
- Perfect for use in fields and wide spaces





SG 11

1.5 l • 0.46 kg^①

Ergonomic hand sprayer for distributing liquid pesticides. Smooth-running pump for comfortable work. With hollow cone nozzle as standard.

Order number 4255 019 4910



SG 21

3.0 l • 1.2 kg^①

Very manoeuvrable manual sprayer for use on balconies and in gardens. Comfortable transport thanks to harness. With hollow cone nozzle as standard.

Order number 4255 019 4921



SG 31

5.0 I • 1.8 kg^①

Manual sprayer for domestic use. Easy handling due to large filler opening, ergonomic shut-off valve and telescopic tube. With hollow cone and fan jet nozzle as standard.

Order number 4255 019 4930

① Weight when empty

② Weight excluding fuels and lubricants

3 Weight excluding battery and contents

482 Tor explanation of symbols, see page 482



SG 51

Backpack sprayer for occasional and professional users. Increased user comfort with option to mount pump lever on either side, as well as width and length adjustment. Robust design for long service life, even when used professionally. Approx. height 50 cm, approx. width 50 cm, approx. depth 22 cm.

Order number 4255 019 4950



Backpack sprayer for professional users. Increased user comfort with option to mount pump lever on either side, as well as width and length adjustment. High-quality straps and moulded back panel make it very comfortable to wear. Ergonomic shut-off valve with pressure gauge. Approx. height 55 cm, approx. width 50 cm, approx. depth 22 cm.

Order number 4255 019 4970



SG 230

40.2 cm³ • 1.55 kW / 2.1 hp • 13.3 kg^②

Compact sprayer with a large spraying range for applying liquid pesticides even in hard-to-reach and remote areas. The sturdy carrying frame ensures good stability on a range of surfaces. With suction hose, suction basket and return hose as standard. Available as accessories: spray lance and 30 m spray hose for extended range.

Order number \$802 011 6700



SGA 85

36 V • 17.0 I • 6.2 kg³



APIII)

Easy-to-use battery sprayer for application of liquid pesticides and fertiliser in horticulture and landscaping, as well as in orchards and vegetable cultivation. Particularly effective thanks to a powerful membrane pump with 6 bar of operating pressure. Adjustable nozzle from hollow-cone to full jet, control knob facilitates infinitely variable pressure adjustment during work, wide filler opening for easy tank filling, secure clip to hold the lance during breaks. Ergonomic carrying system with adjustable chest strap for very comfortable work. Additional hip belt as well as various nozzles are available as accessories for a range of uses and applications.

SGA 85 excluding battery and charger Order number 4854 011 7000



HIP BELT WITH HOLSTER

Makes it easier to carry the SGA 85 battery sprayer when full. The SGA 85 lance can be fastened into the hip belt holster during breaks.

Order number 4854 710 9100



SUITABLE BATTERIES AND OTHER ACCESSORIES

SEE FROM PAGE 38



(ľ		
		_	



Necessary for mounting the fan jet nozzle, full cone nozzle or nozzle set on the power

tool.



	Order number	Displacement (cm³)	Rated voltage (V)	Power output (kW /hp)	Container capacity (I)	Weight (kg)	Volume flow rate (I/min)	Max. working pressure (bar)	Sound pressure level [©] (dB(A))	Sound power level $^{\odot}$ (dB(A))	Vibration level, right $^{\odot}$ (m/s²)	STIHL battery power system	Pressure gauge
MANUAL S	SPRAYERS®												
SG 11	4255 019 4910	-	-	-	1.5	0.46 ^①	-	-	-	-	-	-	-
SG 21	4255 019 4921	-	-	-	3.0	1.2 ^①	-	-	-	-	-	-	-
SG 31	4255 019 4930	-	-	-	5.0	1.8 ^①	-	-	-	-	-	-	-
SG 51	4255 019 4950	-	-	-	12.0	4.5 ^①	-	-	-	-	-	-	•
SG 71	4255 019 4970	-	-	-	18.0	4.8 ^①	-	-	-	-	-	-	•
PETROL S	PRAYER®												
SG 230	SB02 011 6700	40.2	-	1.55 /2.1	-	13.3 ^②	10.5	25	-	-	-	-	-
BATTERY S	SPRAYER®												
SGA 85	4854 011 7000	-	36	-	17.0	6.2 ^③	-	-	66.0	77.0	0.9	AP-System	•

	Orde	Suita	Spra) spray	Mate Optir		n s D		
ACCESSORIES FOR	SPRAYERS							
EXTENSION HOSE	4255 500 0301	SG 11 (length 20 cm)	110°	plastic	-	Fitted with a fan jet nozzle for treating plants that are difficult to get to, like thorny bushes and roses.		
EXTENSION HOSE	4255 500 0303	SG 21, SG 31, SG 51, SG 71, SGA 85 (length 50 cm)	-	Brass	-	For precise application from greater distances, for example of trees and shrubs.		
TELESCOPIC TUBES	4255 500 0900	SG 51, SG 71, SGA 85 (length 52 - 90 cm)		plastic		Can be continuously extended to increase the spray range to up to 90 cm.		
	4255 500 2101	SG 31, SG 51, SG 71, SGA 85 (length 159 - 300 cm)	-	Brass		Can be continuously extended to increase the spray range to up to 300 cm.		
SPRAY LANCE	SB02 500 0901	SG 230	-	-	-	For an accurate spray pattern.		
HOSE	SB02 500 0800	SG 230 (length 30 m)	-	-	-	For covering a large area without moving the SG 230.		

Fitted as standard

SPRAY GUARD

4255 500 5800

- Weight when empty
 Weight excluding fuel and content
 Weight excluding battery and contents
 K-factor in accordance with Directive 2006 / 42 / EC = 2.0 dB(A)

SG 21, SG 31, SG 51,

SG 71, SGA 85

nearby plants.

plastic

3 K-factor in accordance with Directive 2006 / 42 / EC = 2.0 m/s² 3 All local regulations must be followed when using sprayers

Minimises the wind contact area and


therefore reduces spray drift. Prevents the spray from coming into contact with

7 More information is available on page 486

	Order number	Suitable for sprayers	Spraying angle/ spray pattern [©]	Material	Optimal spraying pressure (bars)	n Se		
ACCESSORIES FOR S	SPRAYERS							
DUAL NOZZLE	4255 500 8500	SG 21, SG 31, SG 51, SG 71, SGA 85	85°	plastic	2.0	Ideal for treating large surfaces or two flower beds at the same time, nozzle direction can be individually adjusted.		
PRESSURE VALVES	4255 500 7403	SG 31, SG 51, SG 71 (colour: yellow)			1.0	Keeps the pressure constant (depending		
<u></u>	4255 500 7404	SG 31, SG 51, SG 71 (colour: red)	-	plastic	1.5	on version) within a margin of ±10 %. The constant pressure reduces fluctuations in the application rate, meaning you can work		
A A A	4255 500 7405	SG 31, SG 51, SG 71 (colour: blue)			2.0	more effectively.		
NOZZLE SET	4255 007 1000	SG 11, SG 21, SG 31, SG 51, SG 71, SGA 85	80°	plastic	-	Includes two fan jet nozzles for treating large areas and two hollow cone nozzles for spraying individual plants. (A nozzle holder is required for mounting onto SG 11, SG 21, SG 51, SG 71 and SGA 85.)		
WIDE BRASS SPRAY BARS	4255 500 9702	SG 51, SG 71, SGA 85 (length 100 cm)	₩ 80°	Brass	2.0	Wide spray bars with three fan jet nozzles for spreading pesticides over large areas. Get your work done more quickly with a larger working width.		
FAN JET NOZZLE 80-04	4255 502 1700	SG 21, SG 31, SG 51, SG 71, SGA 85	80°	Brass	2.0	Fan jet nozzle with large calibre for application across a large area. Highly suitable for coarse-droplet weed killing. (A nozzle holder is required for mounting onto SG 21, SG 51, SG 71 and SGA 85.)		
FINE FILTER 100 μm FOR SHUT-OFF VALVE	4255 502 0701	SG 31, SG 51, SG 71, SGA 85	-	plastic	-	Fine filter for the shut-off valve. Low throughput prevents blocking of nozzles.		
ADJUSTABLE NOZZLE	4255 700 6302	SG 21, SG 31, SG 51, SG 71, SGA 85	0-90°	Brass	2.0	With the adjustable brass nozzle, the spray pattern can be adjusted from hollow cone to full jet. For an optimal spray result even under varying conditions or in different applications.		
FAN JET NOZZLE 65-0025	4255 502 1701	SG 21, SG 31, SG 51, SG 71, SGA 85	75°	Brass	2.0	Fan jet nozzle with small calibre and low throughput for very fine and targeted spray distribution. (A nozzle holder is required for mounting onto SG 21, SG 51, SG 71 and SGA 85.)		
HOLLOW CONE NOZZLE 2.5 mm	4255 700 6303	SG 21, SG 31, SG 51, SG 71, SGA 85	65°	Brass	2.0	Special nozzle with large calibre for high throughput amounts.		
FULL CONE NOZZLE	4255 700 6304	SG 21, SG 31, SG 51, SG 71, SGA 85	60°	Brass	2.0	Full cone nozzle with low throughput. Ideal for exact metering for animal repellent or herbicides. (A nozzle holder is required for mounting onto SG 21, SG 51, SG 71 and SGA 85.)		
NOZZLE HOLDER						Necessary for mounting the fan jet nozzle,		

SG 21, SG 51, SG 71, SGA 85

4255 500 2800



CLEANING AND TIDYING















WET/DRY VACIIIMS

WATER PUMPS

GARDEN SHREDDERS



BLOWERS IN DETAIL



TECHNOLOGY

01 STIHL ELASTOSTART

A special dampener in the starter grip reduces jerking forces during starting. Muscles and joints are protected by smooth start-up.

02 HD2 FILTER

Keeps even the finest dust away from the engine, ensuring a particularly long service life. Special material means it can easily be washed clean using STIHL VarioClean or VarioClean Eco and warm water, for example.

CONVENIENCE

03 STIHL ANTI-VIBRATION SYSTEM Enables more comfortable work, as buffer and spring elements reduce the transmission of engine vibrations to the operator's arms and hands.

04 LOCKING THROTTLE LEVER WITH STOP BUTTON The throttle lever can be locked in full throttle position. A flick of the thumb shuts off the engine. The tool is then immediately ready to start again.

PETROL BLOWERS

- For use in residential areas by building maintenance services, landscape gardening companies, public authorities
- Hand-held and backpack version
- Powerful and efficient
- Very comfortable to use





Lightweight blower for use around the garden and grounds maintenance. Round nozzle, single-piece blower tube, throttle lever for infinitely variable speed control.

Order number 4241 011 1730



13 N^① • 4.1 kg^②

Quickly clears leaves and grass cuttings. Round nozzle, stop button.

4241 011 1750



BG 86 15 N^① • 4.4 kg^②

Suitable for clearing large areas of leaves and grass thanks to the new HD2 filter, as well as for work in very dusty areas. Round nozzle, flat nozzle, STIHL anti-vibration system, STIHL ElastoStart, locking throttle lever with stop button.

Order number 4241 011 1753

 $\ensuremath{\mathfrak{D}}$ Power given in Newton (N) for comparison of blower outputs ② Weight excluding fuel, fully assembled









BR 200

12 N^① • 5.7 kg^②

Compact and very light tool. STIHL anti-vibration system, straightforward start logic, locking throttle lever with stop button, carry handle.

Order number 4241 011 1605



BR 350

17 N^① • 10.1 kg^②

Reliable entry-level tool for professionals. STIHL anti-vibration system, straightforward start logic, locking throttle lever with stop button, carry handle.

Order number 4244 011 1600



BR 420

19 N^① • 9.1 kg^②

High-performance blower for removing grass and hedge cuttings, leaves and debris from large areas. STIHL antivibration system, wide shoulder straps, STIHL ElastoStart, locking throttle lever, and carry handle.

4203 011 1633



BR 430

26 N^① • 10.2 kg^②

High-performance blower for easily removing grass and hedge cuttings, leaves and debris from large areas. Soft handle, STIHL anti-vibration system, wide shoulder straps, STIHL ElastoStart, straightforward start logic, locking throttle lever with stop button, carry handle.

Order number 4244 011 1620



BR 450 C-EF

28 N^① • 11.5 kg^②

Very powerful blower with STIHL ElectroStart for convenient restart while wearing on the back. Additional pull starter with STIHL ErgoStart for starting at temperatures below 0°C. Softgrip handle, STIHL anti-vibration system, wide shoulder straps, straightforward start logic, locking throttle lever with stop button, infinitely variable blower tube adjustment, tool-free handle position adjustment.

Order number 4244 011 1632



BR 500

22 N^① • 10.4 kg^②

Active measures such as the STIHL 4-MIX® engine and passive measures such as the integrated muffler significantly reduce operating noise. This means it is particularly well-suited for large jobs in noise-sensitive areas. Softgrip handle, STIHL anti-vibration system, wide, ergonomically shaped shoulder straps, locking throttle lever with stop button, carry handle.

4282 200 0020



BR 550

27 N^① • 9.9 kg^②

Powerful blower with length-adjustable blower tube and STIHL 4-MIX® engine for reduced noise during operation. Also makes it suitable for use in noise-sensitive areas. STIHL anti-vibration system, hip belt.

Order number 4282 011 1630



BR 600

32 N^① ⋅ 10.3 kg^②

Extremely high-performance blower with good blowing power. Soft handle, STIHL anti-vibration system, STIHL 4-MIX® engine, wide, ergonomically shaped shoulder straps, hip belt, locking throttle lever with stop button, carry handle. The optional bike handle is recommended when working with curved nozzles for long periods.

4282 200 0022




BR 700

35 N^① ⋅ 10.9 kg^②

Extremely high-performance blower with exceptional blowing power. Tool-free adjustment of the handle position and infinitely variable adjustment of the blower tube. Soft handle. STIHL antivibration system, STIHL 4-MIX® engine. Ergonomically shaped, wide shoulder straps, hip belt, locking throttle lever with stop button, carry handle. The optional bike handle is recommended when working with curved nozzles for long periods.

Order number 4282 200 0021





BR 800 C-E

41 N^① • 11.7 kg^②

The most powerful STIHL blower, practical side start for convenient restart while wearing on the back. Tool-free adjustment of the handle position and infinitely variable adjustment of the blower tube. Soft handle, STIHL anti-vibration system, ergonomically shaped, wide shoulder straps, hip belt, chest belt, STIHL 4-MIX engine, simple start logic, infinitely variable locking throttle lever with stop button, carry handle.

Order number 4283 011 1603



APPROPRIATE FUELS AND LUBRICANTS

SFF FROM PAGE 404

F = STIHI Flectrostart



BATTERY BLOWERS

- Ideal for cleaning in noise-sensitive residential areas and hospital gardens, kindergartens, etc.
- Quietest blower in the range
- Battery and emissions-free

BGA 60 THE MOST POWERFUL **BATTERY BLOWER IN** THE AK-SYSTEM



36 V • 15 N ^① • 2.3 kg ^③



Suitable for use in residential areas, for gathering dry or wet leaves, paper and other waste into piles.

BGA 60 excluding battery and charger Order number BA04 011 5900

BGA 60 set with AK 30 and AL 101 Order number BA04 011 5940

ALIII





BGA 45

18 V • 5 N^① • 2.2 kg^②



Easy-to-manoeuvre battery blower for cleaning small outdoor areas at home. Round nozzle, integrated lithium-ion battery (45 Wh) with charge-level indicator. Battery charging time 210 min / 300 min (80 % / 100 %).



BGA 57

36 V • 9 N^① • 2.3 kg^③

Pleasantly quiet battery blower. For use in residential areas for gathering leaves, grass, paper and other waste into piles. Round nozzle, softgrip handle, three-setting length-adjustable blower tube. Flat nozzle for increased air speed available as an accessory.

Order number 4513 011 5900

BGA 57 excluding battery and charger Order number 4523 011 5960

BGA 57 set with AK 20 and AL 101 Order number 4523 011 5970

BGA 57 set with 2 × AK 20 and AL 101 Order number 4523 200 0006

① Power given in Newton (N) for comparison of blower outputs

3 Weight excluding battery

482 Tor explanation of symbols, see page 482

VARIABLE BLOWING FORCE ADJUSTMENT

The blowing force can be controlled on an infinitely variable basis, depending on the cleaning job. Boost mode gives the BGA 60 up to 60% more blowing force compared to the BGA 57.



PROTECTION AGAINST WEAR

The metal ring protects the round nozzle from damage and wear.

ENERGY-EFFICIENT WORK

Comfortable-to-operate, powerful battery blower for profes-

car parks. For removing leaves, plant waste, and dirt. Round

nozzle, soft handle, three-setting length-adjustable blower

tube, adjustable blowing force. Flat nozzle for increased air

sional use, particularly in urban areas such as playgrounds and

BGA 86

36 V • 15 N ^① • 2.8 kg ^③

speed available as an accessory.

BGA 86 excluding battery and charger

Order number BA02 011 5900

The EC electronics ensure that the EC engine is constantly supplied with the power level appropriate for the battery.



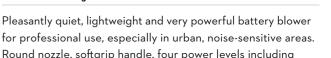


BGA 100 36 V • 17 N^① • 2.5 kg^③









for professional use, especially in urban, noise-sensitive areas. Round nozzle, softgrip handle, four power levels including boost function, three-setting length-adjustable blower tube, lifting eyelet for support cushion (accessories). Flat nozzle for increased air speed available as an accessory. Battery operation via a connecting cable and battery belt, AP carrying system, or AR backpack battery (see page 45).

BGA 100 excluding battery and charger Order number 4866 011 5900

























② Weight including battery



BGA 200

36 V • 21 N^① • 3.2 kg^②



BGA 200 excluding battery and charger, including comfort carrying system Order number **BA01 200 0000**

Very powerful battery blower for professional use in urban and noise-sensitive areas. Flexible 2-in-1 power tool can be used both in hand-held mode for narrow and tight spaces and in mounted mode with the specially developed comfort carrying system for large areas or longer periods of use. It is possible to switch between the two modes at any time, quickly and easily. The curved shape of the BGA 200 ensures that, in spite of the powerful airflow, there is no tipping or turning effect on the blower - reducing the strain on your wrist. The second handle and locking throttle make it even more comfortable to work with. At the press of a button, the blower tube length can easily be adapted for different cleaning situations such as cleaning in corners. The standard comfort carrying system is attached to the hip belt of the carrying system for AR backpack batteries.

BGA 300

OUR MOST POWERFUL PROFESSIONAL BATTERY BLOWER







36 V ⋅ 26 N^① ⋅ 7.4 kg^②



The most powerful battery blower from STIHL for professional applications in noise-sensitive areas. High air speed for quickly removing wet, heavy leaves. The unique STIHL Noise Reduction System makes this a very quiet tool. Variable blowing power adjustment with four available settings including Boost. Rapid adjustment of the blower tube length and handle position. Ergonomic carrying system with hip belt. Can be used with AR L backpack batteries as well as the new ADA 1000 double battery slot adapter with up to two AP batteries. Backpack AR L battery, ADA 1000 and AP batteries not included.

BGA 300 excluding battery and charger Order number BA03 011 5910



ALWAYS THE RIGHT POWER AT THE PRESS OF A BUTTON

For optimum energy management, the control handle with LED display can be used to quickly and easily adapt the blowing force to the respective cleaning task, with four predefined power levels to choose from, including boost mode.



for different cleaning situations such as

cleaning in corners.

UNIQUE: THE STIHL NOISE REDUCTION SYSTEM

The innovative technology reduces noise emissions for inhabitants as well as passers-by in three ways: 1. It reduces volume to a maximum of 94 dB(A). 2. It creates a more pleasant sound pattern. 3. Noise peaks at the high-performance turbine input are reduced to such an extent that uniformly low noise emissions are achieved all around the power tool - a full 360°.

FULL FLEXIBILITY

THE HIGHEST LEVEL OF COMFORT

shoulder straps and hip belt ensure very

comfortable work.

The ergonomic carrying system with high-quality

Choose between low weight and a long runtime. The new ADA 1000 double battery slot adapter means you can use AP batteries for lower weight. Our backpack AR L batteries are available for longer runtimes.

































① Power given in Newton (N) for comparison of blower outputs

② Weight excluding battery

³ For explanation of symbols, see page 482

SERVICE KITS

Tackle your own straightforward maintenance work with the Service Kits for STIHL petrol-driven blowers and mistblowers as well as vacuum shredders: each kit contains a spark plug, fuel filter, and air filter. With proactive, regular standard maintenance, you can protect your power tool against dirt and damage while also increasing its service life. The only additional maintenance item you need is the combination socket tool supplied with your STIHL power tool.

Service Kit 33 for BG 45, BG 55, 85 SH, 55, SH 85

Order number 4229 007 4100

Service Kit 36 for BG 56, BG 66, BG 86 (machine numbers < 290821925),

SH 56, SH 86 (machine numbers < 290657469) Order number 4241 007 4100

Service Kit 37 for BG 86 (machine number > 290871694),

SH 86 (machine number > 291051831) Order number 4241 007 4101

Service Kit 38 for BR 350, BR 430, BR 450, SR 430

and SR 450

4244 007 4100 Order number

Service Kit 39 for BR 500, BR 600, and BR 700

Order number 4282 007 4100

Service Kit 40 for BR 800 Order number 4283 007 4101

VACUUM ATTACHMENTS

For converting the electric blower



Order number 4241 700 2200

For converting the blower into an



Order number 4811 700 2201





the optional metal shredder blade as well as the vacuum attachment.

BGE 71

For cleaning small to medium outdoor spaces around the home. Flat nozzle, cable strain relief, can also be used as a vacuum shredder in conjunction with the retrofittable vacuum **BLOWER**

maintenance tasks

applications

PARTS

ACCESSORIES AND

• For performing straightforward standard

• For extending the range of possible

• For increasing comfort as you work

Order number 4811 011 1544

230 V • 1.1 kW • 9 N^① • 3.0 kg^②



BGE 81

230 V · 1.4 kW · 12 N^① · 3.3 kg^②

For cleaning large outdoor domestic spaces. Flat nozzle, soft handle, infinitely variable speed control, lock button to lock air stream, cable strain relief, can also be used as a vacuum shredder with the retrofittable vacuum attachment.

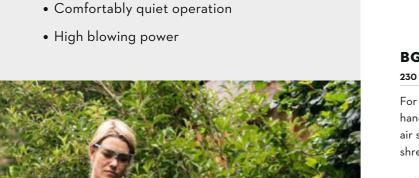
Order number 4811 011 1552



PROFESSIONAL TIP

Your electric blower can easily be used as a vacuum shredder that shreds the vacuumed leaves straight away before they're put into the collection bag. The shredded leaves can then ideally be used for mulching. To do this you simply need the attachment set for electric blowers, which you can find on the right.

① Power given in Newton (N) for comparison of blower outputs ② Weight excluding cable



ELECTRIC BLOWERS

• For domestic use around the home

• Ideal for frequent use on private grounds



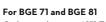


into an electric vacuum shredder.



For BG 56 and BG 86

electric vacuum shredder.







For an even finer shredding result, we recommend also installing



Makes heavy or wet blowable materials easier to remove thanks

to the high air speed.





COMFORT CARRYING SYSTEM

The comfort carrying system enables the BGA 200 to be used in different ways - either hand-held or hooked into a slot on the side of the user's body. These two modes can be switched between easily and incredibly rapidly, making your work so much easier - particularly during longer periods of use. The comfort carrying system can only be used in combination with a carrying system for AR backpack batteries. It cannot be used with the battery belt or the AP carrying system. AR batteries and the AR carrying system are not included in delivery.

For BGA 200

BA01 490 0400 Order number

HIP BELTS

Equally distributes the weight across the hips. Soft padding.

For BR 350, BR 430, BR 450 Order number 4203 710 9102

For BR 500

4282 710 9101 Order number

CHEST BELT

Ensures the shoulder straps are securely positioned.



For BR 200, BR 350, BR 430, BR 450, BR 500, BR 600, BR 700 and BGA 300 Order number 0000 790 7700

SUPPORT CUSHION SET

Support cushion with harness adapter for securing the support cushion to the battery belt with harness, on the AP or AR L carrying system. Not suitable for combination with the modular harness system.



For BGA 100, FSA 120, FSA 120 R, FSA 200 R, FSA 200, FSA 135, FSA 135 R and RGA 140 Order number 0000 007 1045

CARRY BAG



Lightweight, durable bag for transport and storage of all STIHL KombiEngines with a loop handle, and the FS-KM or HL-KM KombiTools. Also ideal for the KMA 80 R, KMA 120 R, KMA 135 R, HSA 50, HSA 60, HSA 100, HLA 56, BGA 57, BGA 60, BGA 86 and BGA 100 battery power tools, each with one battery and charger. The contents shown are not included with the bag.

Order number 0000 881 0507

GUTTER-CLEANING SET

For clearing dirt and leaves. Approx. 3 m long blower tube.



For BG 56, BG 66, BG 86, BGE 71 and BGE 81 Order number 4241 007 1003

BIKE HANDLE

Distributes recoil from the blower onto both arms. Highly recommended for



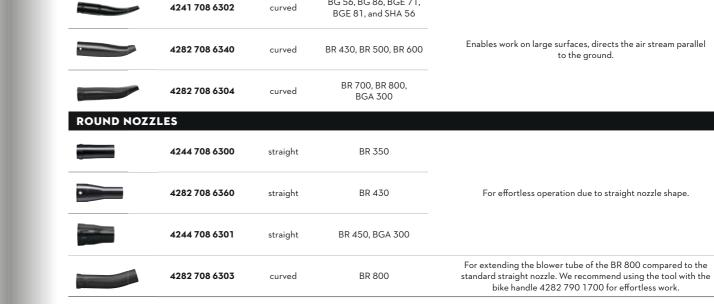
For BR 350, BR 430, BR 450, BR 500, BR 600, BR 700, BR 800 and BGA 300

NEW **ADA 1000**

Double battery slot adapter for using two AP batteries. Automatic switching to the second battery as soon as the first is flat. AP batteries







BGA 57, BGA 86,

BG 56, BG 86, BGE 71,


FLAT NOZZLES

4866 701 8301

straight



Order number 4282 790 1700



F = STIHL Electrostart

Fitted as standard o Retrofittable (accessory)

C = Comfort version E = STIHL ErgoStart

① Power given in Newton (N) for comparison of blower outputs \odot K-factor in accordance with Directive 2006 / 42 / EC = 2.0 dB(A)

 $[\]bigcirc$ K-factor in accordance with Directive 2006 / 42 / EC = 2 m/s²

Weight excluding fuel, fully assembled

S Weight including battery Weight excluding battery

Weight including battery, excluding charger

[®] Weight excluding cable In boost

VACUUM SHREDDERS, **ACCESSORIES** AND PARTS

- For a wide range of shredding and blowing work e.g. removing and shredding leaves and cuttings
- For use in residential areas as well as by groundskeeping and cleaning operations
- All vacuum shredders can also be used as blowers





Ideal for cleaning medium-sized areas. Infinitely variable speed control, round nozzle.

Order number 4241 011 0928

4241 011 0929



Ideal for cleaning large areas. Infinitely variable speed control, round nozzle, flat nozzle, lock button, STIHL ElastoStart, STIHL anti-vibration system, HD2 filter.

Order number 4241 011 0932

APPROPRIATE FUELS AND LUBRICANTS

SEE FROM PAGE 404



SUITABLE BATTERIES AND OTHER ACCESSORIES

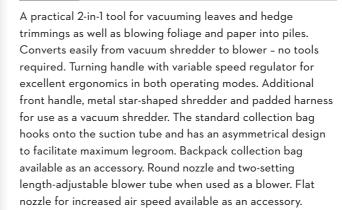
SEE FROM PAGE 65

C = Comfort version E = STIHL ErgoStart



SHA 56

36 V • 4.2 kg^②



SHA 56 excluding battery and charger Order number \$A02 011 7100

SHA 56 set with AK 20 and AL 101 Order number **\$A02 200 0000**



READY FOR USE WITH A SINGLE TWIST

Whether you use the SHA 56 as a vacuum shredder or a blower, the rotating handle ensures outstanding ergonomics and gives you greater comfort as you work. For tool-free conversion from vacuum shredder to blower (or vice versa). simply twist the handle 180 degrees and the SHA 56 fits comfortably in your hand, ready to go. The variable speed regulator above the handle can be used to control the suction and blowing force of the SHA 56, while its specially angled handle ensures even more comfortable handling for vacuum shredder operation.



SHE 71

230 V • 1.1 kW • 4.1 kg³

Perfect for use in residential areas. Flat nozzle, blower function.

Order number 4811 011 0819



SHE 81

230 V • 1.4 kW • 4.5 kg³

For large areas and outdoor domestic spaces. Infinitely variable speed control, locking throttle, rubberised handle, flat nozzle, blower function.

Order number 4811 011 0840

① Weight excluding fuel, fully assembled ② Weight excluding battery, in vacuum mode 3 Weight excluding cable

For explanation of symbols, see page 482

DUST-REDUCING COLLECTION BAG

45 l. For particularly dusty jobs. The collection bag attachment set should be selected for use with the SHA 56.



For SH 56, SH 86, SHA 56, SHE 71 and SHE 81

Order number 4229 708 9701

CURVED FLAT NOZZLE

Thanks to the wide airstream directed parallel to the ground, the curved flat nozzle can be used to effectively remove leaves or grass cuttings on larger flat areas.



For SH 56, SH 86, SHA 56, SHE 71 and SHE 81

Order number 4241 708 6302

COLLECTION BAG ATTACHMENT SET

45 l. Reduces tool weight for fatigue-free working. Attachment set including collection bag, elbow and adapter. Tool-free mounting possible.



For SHA 56

SA02 007 1000 Order number

GUTTER-CLEANING SET

For clearing dirt and leaves. Approx. 3 m long blower

Order number 4241 007 1003



		Order number	Displacement (cm³)	Rated voltage (V)	Power consumption (kW)	Weight (kg), including ac	Sound pressure level $^{\odot}$ (d	Sound power level $^{\odot}$ (dB(,	Vibration level, left / right	STIHL engine (2-MIX/4-l STIHL battery system	Air throughput (m³/h) in ν		Blowing force $^{\odot}$ (N)	Max. air speed (m/s) with round nozzle / flat no	Air throughput (m³/h) with round nozzle/flat no	Collection bag volume (I)	STIHL anti-vibration syste	STIHL ElastoStart	STIHL ErgoStart	Round nozzle / flat nozzle	Infinitely variable speed o	Manual fuel pump
PETROL VACUUM S	HREDDERS																					
SH 56		4241 011 0928	27.2	-	-	5.4 [@]	94	105	9.1 / 8.0	2-MIX	710		13	71/-	700/-	45	-	0	-	•/0	•	•
SH 56 C-E		4241 011 0929	27.2	-	-	5.4 [@]	94	105	9.1 / 8.0	2-MIX	710		13	71/-	700/-	45	-	-	•	•/0	•	•
SH 86		4241 011 0932	27.2	-	-	5.8 [@]	93	106	2.5 / 1.9	2-MIX	770		15	76/89	755/620	45	•	•	-	•/•	•	•
BATTERY VACUUM	SHREDDER																					
SHA 56	in vacuum mode	SA02 011 7100	-	36		4.2 ^⑤	83	96	0.8/0.8	- AK-System	510		-	-	-	40				-	_	
SHA 30	in blower mode	3402 011 7 100		30	_	3.2 ^⑤	81	96	1.1®/-		-		8	47/61	560/490	-	_	-	_	•/0	•	-
SHA 56 SET with AK 20 + AL 101	in vacuum mode	5 4 0 2 200 0000		7.		5.4 [©]	83	96	0.8/0.8	AK-System	510		-	-	-	40				-		
	in blower mode	SA02 200 0000	000 -	36	-	4.4 [©]	81	96	1.1®/-		-		8	47/61	560/490	-		-		•/0	•	-
ELECTRIC VACUUM	SHREDDERS																					
SHE 71		4811 011 0819	-	230	1.1	4.1 ^⑦	85	101	1.2/0.8	-	540		9	-/70	-/485	45	-	-	-	-/•	-	-

• Fitted as standard

SHE 81

C = Comfort version E = STIHL ErgoStart o Retrofittable (accessory)

 $\ensuremath{\textcircled{\scriptsize 1}}$ K-factor in accordance with Directive 2006/42/EC = 2.0 dB(A)

4811 011 0840

 $\ \ \, \ \,$ X-factor in accordance with Directive 2006/42/EC = 2 m/s²

 $\ensuremath{\mathfrak{I}}$ Power given in Newton (N) for comparison of blower outputs

Weight excluding fuel, fully assembled

Weight excluding battery

230 1.4 4.5^⑦ 88 103 5.6/2.6

Weight including battery, excluding charger



SERVICE KITS

Tackle your own straightforward maintenance work with the Service Kits for STIHL petrol-driven blowers and vacuum shredders: each kit contains a spark plug, fuel filter, and fleece filter or HD2 air filter. With proactive, regular standard maintenance, you can protect your power tool against dirt and damage while also increasing its service life. The only additional maintenance item you need is the combination socket tool supplied with your STIHL power tool.

Service Kit 33 for BG 45, BG 55, 85 SH, 55, SH 85 Order number 4229 007 4100

Service Kit 36 for BG 56, BG 66, BG 86 (machine numbers < 290821925), SH 56, SH 86 (machine numbers < 290657469)

Order number 4241 007 4100

Service Kit 37 for BG 86 (machine number > 290871694), SH 86

(machine number > 291051831) Order number 4241 007 4101

Max. air speed (m/s) with round nozzle / flat nozzle	Air throughput (m³/h) with round nozzle/flat nozzle	Collection bag volume (I)	STIHL anti-vibration system	STIHL ElastoStart	STIHL ErgoStart	Round nozzle / flat nozzle	Infinitely variable speed contro	Manual fuel pump
71/-	700 / -	45		0		•/0		



12 -/82 -/565 45 - - - -/• • -



In boost



SWEEPING MACHINES IN DETAIL



TECHNOLOGY

- **01** SEALING STRIPS AND AIR FILTER Ensure that even fine particles are held back during sweeping.
- **02** STIHL MULTICLEAN SWEEPING SYSTEM Enables a huge range of dirt to be picked up - even heavy and wet dirt as well as drinks cans and PET bottles. The STIHL MultiClean PLUS with additional power sweep takes care of very fine dust. Debris is brushed up in front of the machine before it can get caught under the tool.
- **03** LONG-LASTING MATERIALS The bristles made of low-wear nylon come with a 4-year STIHL durability warranty.

CONVENIENCE

- **04** PRACTICAL WASTE CONTAINER
- With a very large volume, this container accommodates a lot of swept-up debris but takes up little space. The tool can be placed and stored upright on the container to save space, without any of the contents falling out.
- **05** CENTRAL HEIGHT ADJUSTMENT AND BRISTLE HOLD-DOWN CLAMP
 - Enables the sweeping machines to be adapted to a huge range of surfaces. The laterally projecting brushes and bristle hold-down clamp even make it possible to clean areas directly next to walls and curbs.
- 06 LONG-LIFE GEAR MECHANISM AND ERGONOMIC. HEIGHT-ADJUSTABLE PUSH BAR
 - Its low weight, long-life gear mechanism with optimum power transmission and ergonomically designed push bar make this tool easy and comfortable to push.

SWEEPING MACHINES

- For domestic use as well as professional applications
- For cleaning paths, car parks and driveways
- Sweeps coarse, fine, heavy and wet debris
- With the efficient STIHL MultiClean and MultiClean Plus sweeping systems





AVAILABLE FROM SPRING 2024

KG 770

Container capacity 40 I · Sweep width 77 cm · 15.0 kg

For low-dust sweeping of large areas both indoors and outdoors. STIHL MultiClean PLUS sweeping system, 7-level central height adjustment, low-dust sweeping process, bristle hold-down clamp, ergonomically shaped 2-level height-adjustable push bar, comfortable handle, side-mounted guide rollers, transport handle, can be stored upright to save space, four-year durability warranty on the low-wear nylon bristles.

Order number 4860 019 4707



KGA 770

36 V · Container capacity 40 I · Sweep width 77 cm · 17.0 kg ^①

Battery sweeping machine for large areas both indoors and outdoors. STIHL MultiClean PLUS sweeping system, 7-setting central height adjustment, lateral guide roller, transport handle, stores upright to save space, ergonomically shaped 2-setting height-adjustable push bar. Easy and effortless to push due to the battery operation of the circular brushes and power sweep. This enables thorough cleaning of edges and corners, even when the machine is stationary. The low-wear nylon bristles come with a four-year durability warranty.

KGA 770 excluding battery and charger Order number 4860 011 4704



SUITABLE BATTERIES AND OTHER **ACCESSORIES**

SEE FROM PAGE 38

- ① Weight excluding battery
- 2 For explanation of symbols, see page 482

HIGH-PRESSURE CLEANERS IN DETAIL



TECHNOLOGY

01 PRESSURE/QUANTITY REGULATION AND PRESSURE GAUGE

The working pressure and water quantity can be adapted to the cleaning task at hand on an infinitely variable basis. The pressure gauge on the device shows the set pressure in each case.

- **O2** BRASS PUMP WITH CERAMIC PISTONS

 The ceramic-coated pistons make the pump very robust and ensure a long service life.
- **03** BRUSHLESS INDUCTION MOTOR STIHL high-pressure cleaners boast particularly robust and durable brushless induction motors.
- **04** STEEL-REINFORCED HIGH-PRESSURE HOSE
 The high-pressure hose reinforced with steel mesh is
 highly robust and suitable for use under very demanding
 conditions.

CONVENIENCE

05 INTEGRATED HOSE REEL PLUS

Models have an integrated hose reel for comfortable and safe storage of the high-pressure hose. The crank handle can be folded in for transport and storage.

06 INTEGRATED CLEANING AGENT TANK WITH DOSING CONTROL

These power tools feature an integrated 2-litre tank for cleaning agents. The dosing of the relevant cleaning agent can be adjusted using the dosage regulator.

07 COMFORT LANCE WITH ANTI-TWIST QUICK-RELEASE COUPLING AND ROTATING SPRAY LANCE

Anti-twist quick-release coupling allows the high-pressure gun to be connected to the high-pressure hose quickly.

Using the rotating spray lance, the high-pressure jet can always be perfectly directed towards the cleaning task at hand

- **08** ALUMINIUM TELESCOPIC HANDLE
 High-quality extending telescopic handle for comfortable transport and space-saving storage.
- O9 INTEGRATED NOZZLE STORAGE COMPARTMENT The nozzles can be stored safely in the practical storage compartment.

• Fitted as standard ① Weight excluding battery

② K-factor in accordance with Directive 2006 / 42 / EC = 2.0 dB(A)

- For cleaning jobs around the home and garden and for private car cleaning¹
- For cleaning garden furniture, stairwells, walkways and terraces
- Compact, convenient, powerful entry-level tools
- With clever details and high-quality features





RE 80 X Max. 120 bar • max. 430 l/h • 7.0 kg

Ultra-compact, portable, lightweight tool for easy transport and compact storage. With hard-wearing aluminium high-pressure pump, rotary nozzle, adjustable fan jet nozzle, cleaning agent spray set. Compact, secure accessory storage directly on the high-pressure cleaner. Quick-release coupling for easy connection of high-pressure hose to high-pressure cleaner and lance.

Order number RE02 011 4505



RE 80 Max. 120 bar · max. 430 l/h · 7.0 kg

Lightweight, compact entry-level tool with wheels, hard-wearing aluminium high-pressure pump, rotary nozzle, adjustable fan jet nozzle, cleaning agent spray set. Compact, secure accessory storage directly on the high-pressure cleaner. Quick-release coupling for easy connection of high-pressure hose to high-pressure cleaner and lance.

RE02 011 4502 Order number

X = portable version



RE 90

Max. 130 bar • max. 440 l/h • 8.0 kg

Lightweight, convenient high-pressure cleaner with hard-wearing aluminium high-pressure pump, rotary nozzle, adjustable fan jet nozzle, cleaning agent spray set. Park position for resting the lance during breaks and space-saving, secure storage of accessories directly on the unit. Quick-release coupling for easy connection of high-pressure hose to high-pressure cleaner and lance.

Order number RE02 011 4540



RE 90 PLUS

Max. 130 bar • max. 440 l/h • 9.0 kg

Lightweight, convenient high-pressure cleaner with hard-wearing aluminium high-pressure pump, rotary nozzle, adjustable fan jet nozzle, cleaning agent spray set. Park position for resting the lance during breaks and space-saving, secure storage of accessories directly on the unit. Quick-release coupling for easy connection of high-pressure hose to high-pressure cleaner and lance. With hose reel (PLUS) for particularly easy handling and storage of the high-pressure hose.

Order number RE02 011 4524



RE 100 PLUS CONTROL

Max. 150 bar • max. 450 l/h • 9.0 kg

High-comfort, lightweight high-pressure cleaner PLUS outstanding comfort. CONTROL function with pressure adjustment at the touch of a button and LED pressure indicator directly on the lance. Hose reel (PLUS) for easy handling and storage of the high-pressure hose. 3-in-1 hose with integrated rotary nozzle, fan jet nozzle and cleaning agent nozzle. Compact, secure accessory storage directly on the high-pressure cleaner.

Order number RE02 011 4529

RE 100 PLUS CONTROL WITH PRESSURE REGULATION AND PRESSURE INDICATOR

After successfully connecting the radio unit and the high-pressure cleaner, three different pressure levels can be selected directly on the lance.

> PRESSURE ADJUSTMENT Select from three different pressure levels at the touch of a



PRESSURE INDICATOR The LED display informs you of the currently set pressure level.

INITIALISATION AND CONNEC-TION SET-UP

After successfully connecting the radio unit and the high-pressure cleaner, the desired pressure level can be selected directly on the lance.

3-IN-I NOZZLE

Switch between fan jet nozzle, rotary nozzle and cleaning agent jet simply by turning the nozzle for flexibility as you work.

> FAN JET NOZZLE The standard nozzle for cleaning normal dirt on various surfaces.



ROTARY NOZZLE For removing stubborn dirt from robust surfaces.

CLEANING AGENT NOZZLE Combines water with cleaning agent from the cleaning agent tank and sprays the mixture directly from the high-pressure

① Please observe local regulations regarding vehicle cleaning







NEW RE 105 X

Max. 110 bar • max. 440 l/h • 15.0 kg

Powerful and sturdy high-pressure cleaner with brushless induction motor and high-quality aluminium pump. Compact, portable power tool for flexible use, easy transport and space-saving storage. Rotary nozzle, adjustable fan jet nozzle, 6 m high-pressure hose. Quick-release coupling for easy connection of high-pressure hose to highpressure cleaner and lance.

Order number

4950 011 4594

4950 011 4520 Order number



Max. 150 bar • max. 430 l/ h • 17.6 kg

Sturdy high-pressure cleaner with brushless induction motor and highquality aluminium pump. Compact design with extendible aluminium telescopic handle. Folding side storage compartment with integrated nozzle and power cable compartment. With rotary nozzle, adjustable fan jet nozzle and cleaning agent spray set. 7 m high-pressure hose with quickrelease coupling for connecting to the unit and the lance.

pressure hose.

RE 110 PLUS

Max. 150 bar • max. 430 l/h • 20.3 kg

Sturdy high-pressure cleaner with

aluminium pump PLUS outstanding

comfort. Compact design with ex-

Folding side storage compartment

with integrated nozzle and power ca-

ble compartment. With rotary nozzle,

adjustable fan jet nozzle and cleaning

hose with quick-release coupling. With

hose reel (PLUS) for particularly easy

handling and storage of the high-

agent spray set. 8 m high-pressure

brushless induction motor, high-quality

tendable aluminium telescopic handle.

Order number 4950 011 4533



RE 120

Max. 160 bar • 480 l/h • 20.0 kg

Powerful high-pressure cleaner with brushless induction motor and high-quality aluminium pump. Compact design with extendable aluminium telescopic handle. Folding side storage compartment with integrated nozzle and power cable compartment. Comfortable, easy-to-use with softgrip handle and particularly long spray lance. With rotary nozzle, adjustable fan jet nozzle and cleaning agent spray set. 8 m high-pressure hose with quick-release coupling for connecting to the unit and the lance.

4950 011 4540



RE 120 PLUS

Max. 160 bar • max. 480 l/h • 21.2 kg

Powerful high-pressure cleaner with brushless induction motor, high-quality aluminium pump PLUS outstanding comfort. Compact design with extendable aluminium telescopic handle. Folding side storage compartment with integrated nozzle and power cable compartment. Comfortable, easy-to-use with softgrip handle and particularly long spray lance. With rotary nozzle, adjustable fan jet nozzle and cleaning agent spray set. 9 m high-pressure hose with quick-release coupling. With hose reel (PLUS) for particularly easy handling and storage of the high-pressure hose.

Order number 4950 011 4550



RE 130 PLUS

Max. 170 bar • max. 500 l/h • 21.2 kg

Exceptionally powerful, sturdy high-pressure cleaner with extensive range of features. Brushless induction motor, high-quality aluminium pump and steel-reinforced highpressure hose. Compact design with extendable aluminium telescopic handle. Folding side storage compartment with integrated nozzle and power cable compartment. Comfortable, easy-to-use with softgrip handle and particularly long spray lance. With rotary nozzle, adjustable fan jet nozzle and cleaning agent spray set. Hard-wearing, steel-reinforced 9 m high-pressure hose with quick-release coupling. With hose reel (PLUS) and robust aluminium hose guide for particularly easy handling and storage of the high-pressure hose.

Order number 4950 011 4560



Max. 180 bar • max. 510 l/h • 22.7 kg

The most powerful high-pressure cleaner in the STIHL compact range with an extensive selection of features. Brushless induction motor, high-quality aluminium pump and steel-reinforced high-pressure hose. Compact design with extendable aluminium telescopic handle. Folding side storage compartment with integrated nozzle and power cable compartment. Comfortable, easy-to-use with softgrip handle and particularly long spray lance. With rotary nozzle, adjustable fan jet nozzle and cleaning agent spray set. Hard-wearing, steel-reinforced 10 m high-pressure hose with quick-release coupling. With hose reel (PLUS) and robust aluminium hose guide for particularly easy handling and storage of the high-pressure hose.

Order number 4950 011 4580

MID-RANGE HIGH-PRESSURE CLEANER

- For commercial use or demanding applications in residential areas
- With clever details and high-quality
- High working pressure removes even stubborn dirt





RE 150

Max. 180 bar • 612 l/h • 30.0 kg

Powerful and durable high-pressure cleaner with extensive features. High-pressure pump made from brass, pressure / flow control using a pressure gauge, integrated tank with dosing control for cleaning agent, adjustable fan jet nozzle, rotary nozzle made from wear-resistant ceramic, anti-drill quickrelease coupling on the lance, storage compartment for the nozzle, 9 m steel-reinforced high-pressure hose.

Order number RE01 011 4500



RE 150 PLUS

Max. 180 bar • max. 612 l/h • 31.0 kg

Powerful, durable pressure cleaner PLUS exceptional comfort. Hose reel featuring a hose guide, folding crank and 12 m steel-reinforced high-pressure hose, high-pressure pump made from brass, pressure / flow control using a pressure gauge, integrated tank with dosing control for cleaning agent, adjustable fan jet nozzle, rotary nozzle made from wear-resistant ceramic, anti-drill quick-release coupling on the lance, storage compartment for the nozzle.

Order number RE01 011 4502





RE 170

Max. 180 bar • 648 l/h • 30.0 kg

Exceptionally robust and powerful high-pressure cleaner with extensive range of features. High-pressure pump made from brass with wear-resistant, ceramic-coated piston, pressure / flow control using a pressure gauge, integrated tank with dosing control for cleaning agent, adjustable fan jet nozzle, rotary nozzle made from wear-resistant ceramic, anti-drill quick-release coupling on the lance, storage compartment for the nozzle, 9 m steel-reinforced high-pressure hose.

Order number RE01 011 4530



RE 170 PLUS

Max. 180 bar • max. 648 l/h • 31.0 kg

Highly robust, powerful high-pressure cleaner PLUS outstanding comfort. Hose reel featuring a hose guide, folding crank and 12 m steel-reinforced high-pressure hose, high-pressure pump made from brass with wear-resistant, ceramic-coated piston, pressure / flow control using a pressure gauge, integrated tank with dosing control for cleaning agent, adjustable fan jet nozzle, rotary nozzle made from wear-resistant ceramic, anti-drill quick-release coupling on the lance, storage compartment for the nozzle.

Order number **RE01 011 4531**

















ROTATING WASH BRUSH



For RE 80 - RE 170 PLUS

NEW - AVAILABLE FROM SPRING 2024 **ROTATING BRUSH ROLLER**

For gentle cleaning of larger, delicate surfaces (e.g. terraces with wood or stone coverings, façades or garage doors). Depending on the relevant requirements, can be mounted directly on the lance, on the spray lance, also on the STIHL telescopic spray lance. Easy replacement of bristles by means of the quick-release connection. Borderless working with a working width of around 30 cm.

Additionally available as special accessories: Brushes for cleaning solar systems, window areas, roller shutters, conservatories, and painted or plastic surfaces.

For RE 80 - RE 170 PLUS Order number 4910 550 3400





Ø 15.5 cm. For

Order number 4910 500 5900

ACCESSORIES FOR RE 80-RE 170 PLUS

- For extending the range of possible applications
- Versatile solutions to make your work
- Accessories for special cleaning applications



LARGE-AREA WASH BRUSH

Approx. 28.5 cm wide. For cleaning delicate surfaces. With integrated rubber lip for removing water residues.

For RE 80 - RE 170 PLUS Order number 4910 500 6000

NEW

SPRAY GUARD

the high-pressure lance.

Order number 4910 550 9000

For RE 80 - RE 170 PLUS

For protecting against splashing

water. Long, flexible bristles for optimum

adaptation to various cleaning tasks.

Large locknut for easy attachment to



VEHICLE CLEANING SET

Consisting of a wash brush, a vehicle nozzle, and a 90° angled nozzle.



(for pre-2022 models) Order number 4910 500 6100

For RE 80 - RE 170 PLUS with bayonet coupling

(for models produced from 2022 onward) Order number 4910 500 6101

SURFACE CLEANER

RA 90

Ø 25.5 cm. For quick, splash-free cleaning of medium-sized areas. With pressure adjustment, click and bayonet coupling.



For RE 80 - RE 170 PLUS Order number 4910 500 3902

Ø 31 cm. For quick, splash-free cleaning of larger surfaces. With pressure adjustment.



For RE 80 - RE 170 PLUS Order number 4910 500 3901



EFFECTIVE CLEANING THANKS TO VERSATILE ACCESSORIES

With our wide range of accessories, you can add even more functions to your STIHL high-pressure cleaner and make it even better adapted to your needs. For example, if you would like to clean sensitive surfaces thoroughly but very gently, then you can use our large-area wash brush or wash brush with rotating edge bristles. If you need to clean large areas around your home and garden, then our surface cleaners are the right choice for you. Of course we have the right STIHL care and cleaning agents for all tasks, and these are available from page 366.









FLAT TEXTILE HOSE WITH HOLDER

12 m long. Low-pressure hose including holder, can be easily rolled and unrolled, enabling space-saving storage. Can be stored directly on the tool. Maximum water inlet temperature: 20°C. The hose attachment is required to attach the holder to the high-pressure cleaner.





For RE 110 PLUS - RE 170 PLUS Order number 4910 500 8600

ACCESSORIES: HOSE ATTACHMENT

When used in combination with the hose attachment the flat textile hose with holder can be stored directly on the cleaner.

For RE 110 PLUS - RE 140 PLUS Order number 4950 790 5400 For RE 150 PLUS and RE 170 PLUS (similar to figure) Order number **RE01790 5400**



Prevents water flowing back out of the high-pressure cleaner into the drinking water supply.

For RE 80 - RE 170 PLUS Order number 4900 500 5700



For more range. With quickrelease coupling.



Length 7 m, textile mesh for RE 80-RE 130 PLUS Order number 4910 500 0801

Length 9 m, steel-reinforced for RE 80 - RE 170 PLUS Order number 4910 500 0802

Length 20 m, steel-reinforced for RE 150 PLUS and RE 170 PLUS Order number 4910 500 0803

FOAM NOZZLES

Powerful cleaning effect due to foam that adheres to the surface for a long time. The alignment of the spray jet and spray angle can be adjusted. With measuring system and large filler opening.



For RE 150 PLUS and RE 170 PLUS Order number 4910 500 9601

LONG SPRAY LANCE, ANGLED

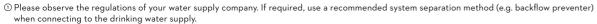
1.08 m long. Sturdy, angled spray lance for cleaning difficult-to-access spots.

For RE 80 - RE 170 PLUS Order number 4910 500 1900

SPRAY LANCE EXTENSION, STRAIGHT

43 cm long.

For RE 80 - RE 170 PLUS Order number 4910 500 0900



② High-pressure hose extension cannot be rolled up on a hose reel



Can be pulled out with quick-release connections, $1.57-4\ m$ long. For cleaning difficult-to-reach areas (e.g. façades and rooftops). Bayonet coupling for joint use with STIHL highpressure nozzles and STIHL high-pressure cleaner accessories. Comfortable working at just 2.9 kg; includes carrying strap.

For RE 80 - RE 170 PLUS Order number 4910 550 3500

WET SANDBLASTING DEVICE

4 m long. For wet sandblasting of brickwork and metal parts. Best results with STIHL blasting granulate SB 90.

For RE 80 - RE 170 PLUS Order number 4910 500 1800



15 m long, exterior diameter: Hose 10 mm, head 13.7 mm (on the cap nut). Also suitable for smaller diameter pipes. With nozzle.

For RE 80 - RE 170 PLUS Order number 4910 500 8000

SUCTION SET

3 m long. For low-pressure water supply from rain water tanks and cisterns. Use of a water filter is recommended.

For RE 80 - RE 462 PLUS Order number 4910 500 0500

WATER FILTER

Protects the pump against dirt from the water supply. 3/4" connection.

For RE 80 - RE 170 PLUS Order number 4910 500 5400

















CLEANING AGENTS FOR HIGH-PRESSURE CLEANERS

- Designed specifically for use with STIHL high-pressure cleaners
- The right cleaning agent for every job
- Blasting granulate for the toughest dirt and grime

CR 100 WHEEL CLEANER



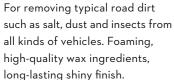
For effortless removal of strongly adhered dirt (e.g. removal of brake dust and road dirt). For all light metal and steel rims.



500 ml

Order number 0782 516 9400

CC 100 VEHICLE SHAMPOO & WAX





Order number 0782 516 9300

Order number 0782 516 9301







For hard stone, facades, concrete, wood and tile surfaces. Reliably dissolves tough green growth, emissions accumulation, grime and dust.



0782 516 9500

CU 100 UNIVERSAL CLEANER



For safe removal of the widest variety of dirt on hard surfaces around the house and garden. Suitable for painted surfaces, metal, stone, synthetic and glass surfaces.







0782 516 9100 Order number

Order number

0782 516 9101

CP 200 UNIVERSAL CLEANER FOR PROFESSIONAL USE

For professional use on all

Removes a huge range of

dirt.

Order number

Order number

dirt deposits, such as oil and

grease, grime, dust, and insect

0782 516 9200

0782 516 9201

hard surfaces, but not textiles.











For wet sandblasting of tough

SB 90 BLASTING

GRANULATE





surfaces like masonry and metal. Removes rust or old paintwork, silicone-free, for all STIHL wet sandblasting machines.



Bucket, 25 kg

0797 010 2052 Order number

Refill pack, 25 kg

Order number 0782 516 9600

SG 11 PLUS

Hand sprayer with adjustable nozzle for distributing cleaning agents and solvents, for example CP 200 SuperClean or VarioClean. Filling volume 1.5 l, maximum pressure 3 bar, EPDM seals for cleaning agents and solvents in the 7-14 pH range. The pump is fitted with a special protective element that ensures a long service life.



Order number 4255 019 4912



LOCAL WASTEWATER REGULATIONS

MUST BE OBSERVED WHEN USING

CARE AND CLEANING AGENTS

OUTDOORS.

POURING IN THE CLEANING AGENT

To use cleaning agent with STIHL high-pressure cleaners, the cleaning agent is simply poured into the spray set included with delivery or the cleaning agent tank on the power tool (depending on the high-pressure cleaner).



APPLYING THE CLEANING AGENT

Another tip: we offer a special foam nozzle for improved cleaning performance. The foam formation, dosability and adjustability of spray shape improves the application of the cleaning agent and therefore cleaning performance.

Our foam nozzles can be found on page 364 and on page 372







HIGH-PRESSURE

PROFESSIONAL USE

• For farmers, municipal workers, forestry

• For tough cleaning jobs and demanding

applications requiring extended work

• With a durable, low-maintenance engine

• First-class ergonomics and extensive

and building companies

periods

features

and pump unit

CLEANERS FOR

Max. 200 bar • max. 660 l/h • 36.0 kg

The ideal entry-level cleaner in the professional class. Ergonomic STIHL professional sprayer, 10 m steel-reinforced high-pressure hose, external cleaning agent injector and dosing, power cord holder, practical holder for spray lance.

Order number 4788 012 4500



RE 272 PLUS

Max. 200 bar • max. 620 l/h • 42.0 kg

The cleaner with a slow-speed engine and PLUS-level comfort. Hose reel with additional wind-up assistance, 15 m steel-reinforced hose, second spray lance with rotary nozzle, low-wear, ceramic-coated pistons, ergonomic STIHL professional sprayer, detergent tank, pressure / flow control, pressure gauge, large water filter.



COMPATIBLE CLEANING AND MAINTENANCE PRODUCTS

SEE FROM PAGE 366



RE 232



Order number 4788 012 4512



RE 282 PLUS

Max. 200 bar • max. 760 l/h • 42.0 kg

The cleaner with high performance and exceptional comfort. Slow-speed engine, hose reel with additional wind-up assistance, 15 m steel-reinforced hose, second spray lance with rotary nozzle, 400 V mains voltage, low-wear, ceramic-coated pistons, ergonomic STIHL professional sprayer, detergent tank, pressure / flow control, pressure gauge, large water filter.

Order number 4788 012 4521



RE 362 PLUS

Max. 250 bar • max. 1,080 l/h • 79.0 kg

The cleaner with greater durability even under continuous strain, and with a PLUS that signifies exceptional comfort. Hose reel with 15 m steel-reinforced hose, second spray lance with rotary nozzle, robust pump construction, solid ceramic pistons, ergonomic STIHL professional sprayer, two switchable detergent tanks for flexible cleaning, folding push bar for easy transport.

Order number 4780 012 4518



RE 362

Max. 250 bar • max. 1,080 l/h • 72.0 kg

The cleaner with greater durability even under continuous strain. Robust pump construction, solid ceramic pistons, ergonomic STIHL professional sprayer, two switchable detergent tanks for flexible cleaning, power cord holder, folding push bar for easy transport.

Order number 4780 012 4510



RE 462 PLUS

Max. 250 bar • max. 1,130 l/h • 83.0 kg

The best in its class from STIHL. With the most powerful performance, designed for a particularly long service life and a PLUS for added comfort. Hose reel with 20 m steelreinforced high-pressure hose, second spray lance with rotary nozzle, robust pump construction, solid ceramic pistons, two switchable detergent tanks for flexible cleaning, folding push bar for easy transport, delayed engine shutdown.

Order number 4780 012 4501

4780 012 4500 RE 462













ACCESSORIES FOR RE 232-RE 462 PLUS

- Extra equipment for professional power tools
- Special nozzles, wash brushes and other accessories for special cleaning applications





ROTATING WASH BRUSH

Professional equipment, replaceable brush insert, adjustable working angle, natural bristles, quick-release coupling.

For RE 232-RE 462 PLUS

Order number 4925 500 5900



SPRAY LANCES

Straight, without nozzle¹. With quick-release coupling.

For RE 232-RE 462 PLUS

Length 35 cm		
Order number	4925 500 0960	
Length 50 cm		
Order number	4925 500 0961	
Length 107 cm		
Order number	4925 500 0962	
Length 180 cm		
Order number	4925 500 0963	
Length 250 cm		
Order number	4925 500 0964	

SPRAY LANCE

Angled, without nozzle^①. With quick-release coupling.

For RE 232-RE 462 PLUS

Length 107 cm



SPRAY LANCES WITH ROTARY NOZZLE

Straight version. For attacking particularly stubborn dirt, rapidly rotating pencil jet for large areas, quick-release coupling.

W12 040 for RE 232. RE 272 PLUS Order number 4925 500 8304

W12 050 for RE 282 PLUS Order number 4925 500 8306

W11 060 for RE 362, RE 362 PLUS Order number 4925 500 8301

① Use of a protective nozzle cap is recommended

PENCIL JET NOZZLES

Jet angle 0°, extremely strong pencil jet.

Nozzle size 0004

for RE 232, RE 272 PLUS Order number 4900 502 1003

Nozzle size 0006 for RE 462 PLUS Order number 4900 502 1007

Nozzle size 0007

Nozzle size 0005 for RE 282 PLUS Order number 4900 502 1004 Order number 4900 502 1006

W12 040 for RE 232, RE 272 PLUS Order number 4900 500 1641

for RE 362, RE 362 PLUS W12 050 for RE 282 PLUS Order number 4900 500 1649

> W11 055 for RE 462 PLUS Order number 4900 500 1651

DIRT BLASTERS)

For attacking particularly

pencil jet, for large areas.

stubborn dirt. Rapidly rotating

W11 060 for RE 362, RE 362 PLUS Order number 4900 500 1662

FAN JET NOZZLES

Jet angle 30°, universal nozzle for all types of cleaning in larger areas.

Nozzle size 25035 for RE 272 PLUS Order number 4900 502 1021

Nozzle size 2504 for RE 232

Order number 4900 502 1029

for RE 362. RE 362 PLUS Order number 4900 502 1033

Order number

Nozzle size 2506

Nozzle size 25055 for RE 462 PLUS

4900 502 1032

Nozzle size 25045 for RE 282 PLUS Order number 4900 502 1030

Jet angle 60°, for delicate surfaces, excellent for working on large areas.

Nozzle size 5006 for RE 232 - RE 282 PLUS

Order number 4900 502 1060

Nozzle size 5007 for RE 362, RE 362 PLUS Order number 4900 502 1061

PROFESSIONAL TIP

Our professional cleaners come with a straight spray lance and 30° high-pressure nozzles as standard. With the right accessories, you can optimise them to exactly suit your individual cleaning requirements. For example, when cleaning large areas it's more efficient to use a 60° nozzle. For spots that are hard to reach, an angled spray lance can be a real advantage.

NOZZLE PROTECTOR

Protects the high-pressure nozzle from mechanical wear and tear. Is securely mounted with nozzle.



For RE 232-RE 462 PLUS Order number 4900 502 0900

SCREW COUPLING/QUICK-RELEASE COUPLING ADAPTER

ROTARY NOZZLE (TURBO NOZZLES.

Adapter for connecting screw coupling spray lances / accessories to the professional lance with quick-release coupling.



Order number 4925 500 6700



COMPATIBLE CLEANING AND **MAINTENANCE PRODUCTS**

SEE FROM PAGE 366





















FOAM NOZZLE

Powerful cleaning effect due to foam that adheres to the surface for a long time. Spray jet that can be adjusted vertically or horizontally, adjustable spray angle, dosage button for cleaning agent concentration, 1-litre bottle with large filler opening.



LARGE-AREA WASH BRUSH®

25 cm wide. Easy mounting on straight spray lances, natural bristles.



For RE 232-RE 462 PLUS Order number 4900 500 3011

HIGH-PRESSURE HOSE EXTENSIONS[®]

Increases the operational range. Requires an adapter to be used as a hose extension, reinforced with steel braiding.



Length 10 m Order number

4925 500 0840

Length 20 m

Order number 4925 500 0841

DN 08, **M27 × 1.5** for RE 362 - RE 462 PLUS

Length 10 m

Order number 4925 500 0842

Length 15 m

4925 500 0843 Order number

Length 20 m

Order number 4925 500 0844

HIGH-PRESSURE HOSE ADAPTER

For connecting high-pressure hoses.

M24 × 1.5 for RE 232 - RE 282 PLUS Order number 4925 503 0800

M27 × 1.5 for RE 362-RE 462 PLUS Order number 4925 503 1205

PIPE CLEANING SETS

Highly flexible even in narrow pipes. With nozzle and quickrelease coupling.

For RE 232 - RE 462 PLUS

Length 10 m

4925 500 8000 Order number

Length 20 m

Order number 4925 500 8001

SUCTION SET

3 m long. For low-pressure water supply from rain water tanks and cisterns. Use of a water filter is recommended.

For RE 80 - RE 462 PLUS Order number 4910 500 0500

WET SANDBLASTING SETS

Removes dirt from masonry and paint or rust from metal components. Quick-release coupling, for the STIHL SB 90 blasting granulate.



Nozzle size **07** for RE 362,

Nozzle size 05 for RE 232-RE 282 PLUS

Order number 4925 500 1800

Nozzle size **06** for RE 462 PLUS

Order number 4925 500 1801

RE 362 PLUS Order number 4925 500 1802

WATER FILTER

3/4". Protects the pump against dirt from the water supply.



For RE 362-RE 462 PLUS



BACKFLOW PREVENTER INCLUDING 3/4" COUPLINGS ©

Prevents water flowing back out of the high-pressure cleaner into the drinking water supply.

For RE 232 - RE 282 PLUS Order number 4900 500 5700



For RE 362-RE 462 PLUS

Order number 4900 500 5701

SUCTION SET

3 m long, ³/₄". Professional equipment. It is recommended that a water filter is fitted, for RE 232 - RE 462 PLUS.



Order number 4925 500 0500

¹⁾ In conjunction with spray lances

 $[\]ensuremath{\mathfrak{D}}$ High-pressure hose extension cannot be rolled up on a hose reel

③ High-pressure cleaners should only be connected to the drinking water supply with a backflow preventer

		Order number	Operating pressure (bar)	Max. pressure $^{\odot}$ (bar)	Min. water throughput (I/h)	Max. water throughput (I/h)	Max. water supply temperature (°C)	Weight, ready for operation (kg)	Power consumption (kW)	Sound pressure level $^{\odot}$ (dB(A))	Sound power level $^{\odot}$ (dB(A))	Vibration level $^{\odot}$ (m/s²)	۱	Dower rable langth (m)	ower cable le		Speed (rpm)	Cleaning agent spray set/ cleaning agent tank/ external cleaning agent injector	Transparent detergent tank (I)	gent measuring	High-pressure hose (length in m)	Steel-reinforced high-pressure hose Comfort high-pressure lance with rotating spray lance and softgrip handle	Aluminium pump head/ brass pump head/coated pistons	Adjustable pressure / flow control on the machine / trigger	Pressure gauge	Safety shutdown	Aluminium telescopic handle	t handle	Folding hood for nozzle storage Quick-release coupling for	nign-pressure nose Integrated high-pressure hose reel	-twist	Rotary nozzle / 2nd Spray lance with rotary nozzle
COMPACT HIGH-PRESSU	RE CLE												_																			
RE 80 X		RE02 011 4505	10 - 90	120	330	430	40	7.0	1.7	75.0	89.0		_		230 - 1				0.5	-	5		•/-/-	-/-		-	-	_	- •			•/-
RE 80		RE02 011 4502	10 - 90	120	330	430	40	7.0	1.7	75.0	89.0				230 - 1				0.5	-	5		•/-/-	-/-					- •		•	•/-
RE 90		RE02 011 4540	10 - 100	130	350	440	40	8.0	2.1	76.0	90.0				230 - 1				0.5	-	6		•/-/-	-/-					- •		•	•/-
RE 90 PLUS		RE02 011 4524	10 - 100	130	350	440	40	9.0	2.1	76.0	90.0	≤ 2.5	_	5	230 - 1	~ - 50	21,000	•/-/-	0.5	-	7		•/-/-	-/-					- •		•	•/-
RE 100 PLUS CONTROL		RE02 011 4529	10 - 110	150	350	450	40	9.0	2.1	76.0		≤ 2.5			230 - 1			-/•/-	0.5	-	7		•/-/-	-/•					- •	•	•	•/-
RE 105 X	NEW	4950 011 4594	10 - 110	150	380	440	40	15.0	2.3	68.0	80.0	≤ 2.5			220/1		2,850	•/-/-	0.5	-	8	• -	•/-/-	-/-					- •			•/-
RE 110		4950 011 4520	10 - 110	150	380	430	40	17.6	1.7	73.0	85.0	≤ 2.5			230 - 1			•/-/-	0.5	-	7		•/-/-	-/-			•	•	• •		•	•/-
RE 110 PLUS		4950 011 4533	10 - 110	150	380	430	40	20.3	1.7	73.0	85.0		-		230 - 1			•/-/-	0.5	-	8		•/-/-	-/-				•	• •		•	•/-
RE 120		4950 011 4540	10 - 125	160	400	480	40	20.0	2.1	74.0	86.0		-		230 - 1			•/-/-	0.5	-	8	- •	•/-/-	-/-		-	•	•	• •	-	•	•/-
RE 120 PLUS		4950 011 4550	10 - 125	160	400	480	40	21.2	2.1	74.0	86.0		_		230 - 1			•/-/-	0.5	-	9	- •	•/-/-	-/-				•	• •		•	•/-
RE 130 PLUS		4950 011 4560	10 - 135	170	420	500	40	21.2	2.3	74.0	86.0	≤ 2.2	_		230 - 1			•/-/-	0.5	-	9	• •	•/-/-	-/-				•	• •			•/-
RE 140 PLUS MID-RANGE HIGH-PRESS	LIDE CL	4950 011 4580	10 - 145	180	430	510	40	22.7	2.5	74.0	86.0	≤ 2.5	-	5	3 230 - 1	~ - 50	2,850	•/-/-	0.5	-	10	• •	•/-/-	-/-		-	<u> </u>	i		•	•	•/-
RE 150	OKE CL	RE01 011 4500	10 - 140	180	540	612	60	30.0	2.9	71.0	85.0	< 2.5	_	5	5 230 - 1	~ - 50	2.850	-/•/•	2	•	9		-/•/-	•/-	•		-	-		_	-	•/-
RE 150 PLUS		RE01 011 4502	10 - 140	180	540	612	60	31.0	2.9	71.0		≤ 2.5			5 230 - 1			-/•/•	2	•	12	• •	-/•/-	•/-	•		•	•	•	•		•/-
RE 170		RE01 011 4530	10 - 150	180	570	648	60	30.0	3.3	71.0		< 2.5	_		5 230 - 1			-/•/•	2	•	9	• •	-/•/•	•/-	• .		•	•	• •		•	•/-
RE 170 PLUS		RE01 011 4531	10 - 150	180	570	648	60	31.0	3.3	71.0	85.0	≤ 2.5		5	5 230 - 1	~ - 50	2,850	-/•/•	2	•	12	• •	-/•/• ⁶	•/-	• -		•	•		•	•	•/-
HIGH-PRESSURE CLEANE	ERS FOR	R PROFESSIONA	L USE®										-																			
RE 232		4788 012 4500	145	200	590	660	60	36.0	3.3 ^⑤	75.7	89.9	≤ 2.5		5	230 - 1	~ - 50	2,800	-/-/•	-	•	10	• •	-/•/-	-/-		-	-	•		-	• .	-/0
RE 272 PLUS		4788 012 4512	45 - 150	200	560	620	60	42.0	3.0 ^⑤	72.4	86.6	≤ 2.5		5	230/1	~/50	1,450	-/•/•	2.5	•	15	• •	-/•/•	•/-	• .		-	•		•	•	-/•
RE 282 PLUS		4788 012 4521	60 - 160	200	700	760	60	42.0	3.5 ^⑤	73.4	87.6	≤ 2.5		5	230 - 1	~ - 50	1,450	-/•/•	2.5	•	15	• •	-/•/•	•/-	• -	-	-	•		•	•	-/•
RE 362		4780 012 4510	35 - 180	250	1,000	1,080	60	72.0	6.3 ^⑤	76.0	87.5	≤ 2.5		5	3 230 - 1	~ - 50	1,450	-/•/•	2.5 + 2.5	•	10	• •	-/•/•	•/•	• -	-	-	-		-	•	-/0
RE 362 PLUS		4780 012 4518	35 - 180	250	1,000	1,080	60	79.0	6.5 ^⑤	76.0	87.5	≤ 2.5		5	230 - 1	~ - 50	1,450	-/•/•	2.5 + 2.5	•	15	• •	-/•/•	•/•	• -	-	-	-		•	•	-/•
RE 462		4780 012 4500	35 - 220	250	1,050	1,130	60	77.0	7.4 ^⑤	75.0	86.5	≤ 2.5		5	230 - 1	~ - 50	1,450	-/•/•	2.5 + 2.5	•	20	• •	-/•/•	•/•	• (•	-	-		-	•	-/-
RE 462 PLUS		4780 012 4501	35 - 220	250	1,050	1,130	60	83.0	7.4 ^⑤	75.0	86.5	≤ 2.5		5	230 - 1	~ - 50	1,450	-/•/•	2.5 + 2.5	•	20	• •	-/•/•	•/•	• (•	-	-		•	•	-/•

Fitted as standardRetrofittable (accessory)

X = portable version

Max. permissible system pressure
 K-factor in accordance with Directive 2006 / 42 / EC = 2.0 dB(A)
 K-factor in accordance with Directive 2006 / 42 / EC = 1.5 m/s² (RE 90), 2.0 m/s² (from RE 100), with fan jet nozzle

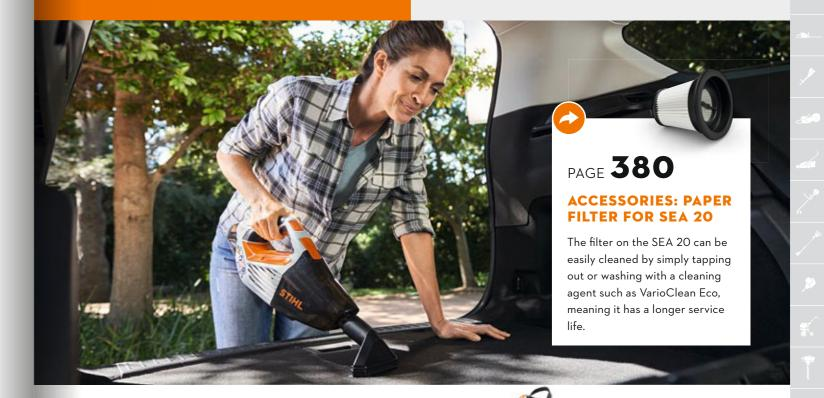
<sup>② Please comply with local wastewater regulations when using STIHL high-pressure cleaners
③ The electrical installation on-site must have the necessary power capacity
④ Stainless steel piston with innovative, extremely robust DLC coating (diamond-like carbon coating) for maximum wear protection</sup>

• Battery hand vacuum for cleaning small, dry surfaces in the living area, in the garage and in the car

• Wet and dry vacuum for private use in and around the house and for professional use in workshops, cleaning services and industrial settings

• Comprehensive range of high-quality accessories

WET/DRY VACUUMS



SEA 20 10.8 V • 1.1 kg^①

Practical battery hand vacuum for vacuuming and cleaning smaller dry areas in the garage, workshop or car. With removable collection container for easy emptying and cleaning. Crevice nozzle and universal nozzle with removable bristle attachment for a range of applications. The locking solution enables continuous operation without needing to keep the control lever pressed down. Excellent filtering effect due to a two-level filter system. The charge level of the AS 2 battery can be viewed on an LED display at the press of a button. The SEA 20 is available in a set or as a standalone tool.

Included in the set:

- $1 \times AS 2$ lithium ion battery, 28 Wh, 10.8 V
- 1 × AL 1 standard charger
- 1 × crevice nozzle
- 1 × universal nozzle with removable bristle attachment
- 1 × extension tube, 49 cm
- 1 × suction hose
- 1 × transport bag

SEA 20 excluding battery and charger, including nozzles and carry bag Order number SA03 011 7300

SEA 20 set with AS 2 and AL 1 Order number \$A03 011 7310

WET/DRY VACUUMS IN DETAIL



TECHNOLOGY

01 MULTIPLE FILTER SYSTEM

Thanks to the multiple filter system, both coarse and fine dust is effectively filtered. The filter element is washable, hygienic, economical and eco-friendly.

02 BLOWER FUNCTION

The blower function is suitable for cleaning hard-to-reach areas. Simply move the suction tube to the exhaust port to use this function.

03 WET AND DRY VACUUMING

STIHL wet / dry vacuums are ideal for cleaning both wet and dry surfaces. The new SEA 20 can only be used on dry surfaces.

CONVENIENCE

04 SWITCHABLE FLOOR NOZZLE

Switch the nozzle when moving from carpet to smooth flooring using the convenient foot switch.

05 INTEGRATED ACCESSORY STORAGE

Depending on the model, the extensive range of accessories can be stored in an integrated box or on the holders provided. Also available with vacuum hose and power cable holder.


06 AUTOMATIC SWITCH-ON FUNCTION/SOCKET

Electric power tools can be plugged into a socket on the vacuum cleaner. The vacuum cleaner is then automatically switched on and off with the operation of the power tool.

07 FILTER CLEANING

Optimum performance at all times through simple and quick cleaning of the filter element.

Please note that not all products are equipped with the features presented here. Only the most important features are described on this page. For further explanations and information, see from page 482 and online at stihl.com







1.4 kW • 210 mbar • 3,600 l/min

SE 33

For cleaning dry and wet areas near the home and for car cleaning. Versatile use due to an extensive range of accessories: Switchable floor nozzle for flexible changeover between wet and dry vacuuming, blow function by moving the suction tube onto the exhaust port, ergonomic two-part suction tube. Ideal storage of accessories directly on the power tool, crevice nozzle, floor nozzle, 2 m vacuum hose.

Order number **SE01 012 4400**



SE 62

1.4 kW • 210 mbar • 3,600 l/min

For getting rid of dust, dirt and liquids indoors and outdoors. Wet and dry vacuuming options, blower function activated by moving the suction tube to the exhaust port, multiple filter system, filter cleaning, switchable floor nozzle, universal nozzle, crevice nozzle.

Order number 4784 012 4400



1.4 kW • 210 mbar • 3,600 l/min

SE 62 E

Socket with automatic switch-on function (E) for the connection of electric power tools. Wet and dry vacuuming options, blower function activated by moving suction tube to the exhaust port, multiple filter system, filter cleaning, 3.5 m long vacuum hose, telescopic suction tube, switchable floor nozzle, universal nozzle, crevice nozzle, adapter for electric power tools.

Order number 4784 012 4403



SE 122

1.5 kW • 250 mbar • 3,700 l/min

With multiple filter system, integrated accessories box and suction tube holder. Wet and dry vacuuming options, filter cleaning, filter element/ bag, castors with locking brakes, stainless steel handle with quick-release coupling.

Order number 4774 012 4400



1.5 kW • 250 mbar • 3,700 l/min

Automatic switch-on function, socket (E), wet and dry vacuuming options, multiple filter system, filter cleaning, filter element / bag, castors with locking brakes, stainless steel handle with quick-release coupling, stainless steel suction tube, universal nozzle, floor / crevice nozzle, speed control, soft start-up, delayed shutdown, adapter for electric power tools, integrated accessories box and suction tube holder.

Order number 4774 012 4405




Powerful wet/dry vacuum with automatic switch-on function in dust class M. Automatic filter cleaning without loss of suction power, automatic volume flow monitoring, infinitely variable speed control, with adapter plates for carrying tool boxes, anti-static accessories also for extraction on battery-powered/electric power tools.

Order number 4786 012 4430



BATTERY BOX FOR MOUNTING ON THE SE 133 ME

A practical aid for protecting and transporting batteries and accessories. The battery box (Systainer³ System) is mounted directly on the SE 133 ME. That way, alongside batteries, important tools - such as attachments for sharpeners, sharpening disks and much more - are quickly to hand and do not need to be transported separately. The battery boxes can be found on page 44



CERTIFIED WET/DRY VACUUM, DUST CLASS M

Wet and dry vacuums are essential for cleanliness in the construction business and workshops.

ACCESSORIES FOR WET AND DRY VACUUMS

- Extensions for a huge range of applications
- Nozzles for different applications
- Extension hoses and adapters
- Vacuum hoses



VARIOCLEAN ECO

Our special cleaner is 92% composed of ingredients cleaning of washable filter elements. Simply spray them use again. VarioClean Eco is available in 150 ml and 500 ml.

FILTER BAGS

5-piece pack. Made from paper.

For SE 33

Order number **SE01 500 9000**

5-piece pack. Made from strong, tear-resistant fleece.



For SE 62, SE 62 E

Order number 4901 500 9004

With dust seal for SE 122 E

Order number 4901 500 9007

With dust seal for SE 133 ME

Order number 4901 500 9009

FILTER ELEMENTS

For upgrade or replacement.



Filter for SEA 20, washable

Order number **\$A03 080 1900**



PET filter for SE 33

Order number **\$E017035900**



Strong paper for SE 62-SE 122 E Order number 4709 703 5900

Durable, washable PET liner, ideal for wet vacuum operation for SE 62-SE 122 E

Order number 4742 703 5900



For regular or extended periods of wet vacuum operation. Stainless steel, for SE 62-SE 122 E Order number 4901 501 0900

PTFE fold-flat filter, dust class M, washable, for SE 133 ME Order number 4786 703 5902

WASTE BAG

For easy, dust-free disposal. 5-piece pack, plastic.



For SE 133 ME

Order number 4901 903 4900



Accessory set for the SEA 20 battery hand vacuum consisting of three extension hoses and nozzles that can be combined with one another. For cleaning particularly tight or difficult-to-access spots such as gaps between radiator bars.

Contains:

- 1 × adapter
- 2 × extension hose
- 3 × nozzle
- 1 × storage bag

Order number **SA03 007 1000**

CREVICE NOZZLE

(Connection Ø 36 mm)

Length 300 mm. For cleaning hardto-reach areas. Made from plastic.

For SE 33-SE 133 ME

Order number 4901 502 2200



RADIATOR SUCTION NOZZLE

(Connection Ø 36 mm)

For cleaning radiators and blinds. Crevice nozzle with special brush

For SE 33-SE 133 ME

Order number 4901 500 2610

DUSTING BRUSH

(Connection Ø 36 mm)

Width 70 mm. E.g. for computer keyboards. Rotating, with nylon bristles.

For SE 33-SE 133 ME

Order number 4901 502 2900



UNIVERSAL SUCTION NOZZLE

(Connection Ø 36 mm)

Width 115 mm. Plastic, with lint brush e.g. for car seats.

For SE 33-SE 133 ME Order number 4901 502 2300









BRUSH NOZZLE

(Connection Ø 36 mm)

delicate surfaces.

For SE 33-SE 133 ME

(Connection Ø 36 mm)

Length 230 mm. For cleaning delicate objects, e.g. upholstered furniture.

ANGLED RUBBER NOZZLE

Length 185 mm. For vacuuming

Order number 4901 502 2400



For SE 33-SE 133 ME Order number 4901 502 2600

WET VACUUMING NOZZLE

(Connection Ø 36 mm)

Width 300 mm. For wet vacuuming.

For SE 33-SE 133 ME

Order number 4901 500 7200

CREVICE NOZZLE

(Connection Ø 36 mm)

Length 920 mm. For cleaning boilers or ovens. Made from metal.

For SE 33-SE 133 ME

Order number 4901 502 2201

NOZZLE FOR FLOOR CLEANING

(Connection Ø 36 mm)

Width 400 mm. Universal floor nozzle for wet and dry vacuuming Height-adjustable.

For SE 33-SE 133 ME Order number 4901 500 2705



COMBINATION FLOOR NOZZLE

(Connection Ø 36 mm)

Width 280 mm. With foot-operated switch for smooth surfaces and carpets.

For SE 33-SE 122 E

Order number 4901 500 2503











(Connection Ø 36 mm)

Width 330 mm. For dry vacuuming. Removable brush insert.

For SE 62 - SE 133 ME

(Connection Ø 36 mm)

Order number 4901 500 2700



VACUUM HOSES

Ø 36 mm x 3.0 m, for SE 122-SE 133 ME Order number 4901 500 0504

With adapter for power tools.



Ø 27 mm x 3.5 m, for SE 33-SE 62 E Order number 4901 500 0520



Ø 27 mm x 3.5 m, for SE 122 - SE 133 ME Order number 4901 500 0503



Width 450 mm. For large areas.

LARGE AREA FLOOR NOZZLE

Aluminium, adjustable height, with replaceable insert.

With brush insert for SE 62 - SE 133 ME Order number 4901 500 2710

With rubber lip insert for wet vacuuming for SE 62-SE 133 ME Order number 4901 500 2711

CAR SET

For cleaning different surfaces inside cars. Crevice nozzle (300 mm), dusting brush, brush nozzle and upholstery nozzle.

For SE 33-SE 133 ME

Order number 4901 500 9500

WET VACUUMING SET

For cleaning up liquids. Wet vacuum floor nozzle, angled rubber nozzle, stainless steel filter element.

For SE 62-SE 122 E

Order number 4901 500 9400



COARSE DIRT SET

For cleaning up coarse dirt and debris. Coarse dirt nozzle, extension hoses (2 × 500 mm), connectors (2 ×), vacuum hose 1.75 m long, Ø 50 mm.

For SE 122-SE 133 ME

Order number 4901 500 9300



EXTENSION HOSES



Chrome-plated, telescopic, for SE 33-SE 133 ME Order number 4901 503 1602



1 unit is 500 mm in length. Stainless steel, for SE 62-SE 133 ME Order number 4786 503 1600

2 unit is 500 mm in length. Aluminium, for SE 33-SE 133 ME Order number 4901 503 1610

ADAPTER FOR POWER TOOLS

(Connection Ø 36 mm)

For directly connecting electric power tools with vacuum capability to the vacuum hose. Quick-release coupling.

For SE 122-SE 133 ME

Order number 4901 500 7301

	Order number	Max. power consumption Pma	Max. vacuum (mbar)	Volume flow (I/min)	Weight (kg)	Sound pressure level $^{\odot}$ (dB(A)	Mains voltage (V / phases / Hz	Rated voltage (V)	Container volume (I)	Suction hose length (m)	Internal hose diameter (mm)	ı	Power cable length (m)	Ę,	Automatic switch-on function power outlet (E)	Multiple filter system	Filter cleaning, automatic/ma	Pre-filter/paper/fleece filter	Collection container	Paper/fleece filter bag	Handle with quick-release cou	Plastic/stainless steel vacuun	Anti-static equipment	Switchable floor nozzle	Universal nozzle / crevice nozz	Adapter for power tool use	Speed control	Soft start-up	Delayed shutdown
BATTERY HAND V	ACUUM																												
SEA 20	SA03 011 7300	-	80	1,026	1.1 ³	-	-	10.8	0.8	0.5 - 1.5	29		-	-	-	•	-	●/●/-	•	•/-	-	•/-	-	-	•/•	-	-	-	-
SEA 20 SET with AS 2 + AL 1	SA03 011 7310	-	80	1,026	1.3 ^③	-	-	10.8	8.0	0.5 - 1.5	29		-	-	-	•	-	●/●/-	•	•/-	-	•/-	-	-	•/•	-	-	-	-
WET/DRY VACUU	MS																												
SE 33	SE01 012 4400	1.4	210	3,600	5.4 [@]	73.0	220 - 240 / 1~ / 50 - 60	-	12	2.0	32		4.0	•	-	-	-/-	-/-/•	-	•/-	-	•/-	-	•	-/•	-	-	-	-
SE 62	4784 012 4400	1.4	210	3,600	7.5 [@]	70.9	220 - 240 / 1~ / 50 - 60	-	20	2.5	32		5.7	•	-	•	-/•	-/•/-	-	-/•	•	•/-	-	•	•/•	-	-	-	-
SE 62 E	4784 012 4403	1.4	210	3,600	8.0@	70.9	220 - 240 / 1~ / 50 - 60	-	20	3.5	32		5.7	•	•	•	-/•	-/•/-	-	-/•	•	-/•	-	•	•/•	•	-	-	-
SE 122	4774 012 4400	1.5	250	3,600	12.1 [@]	65.1	220 - 240 / 1~ / 50 - 60	-	30	3.0	36		8.2	•	-	•	-/•	-/-/•	-	-/•	•	-/•	•	•	•/•	-	-	-	-
SE 122 E	4774 012 4405	1.5	250	3,600	12.3 [@]	65.1	220 - 240 / 1~ / 50 - 60	-	30	3.0	36		8.2	•	•	•	-/•	-/-/•	-	-/•	•	-/•	•	•	•/•	•	•	•	•
CERTIFIED WET/	DRY VACUUM																												
SE 133 ME	4786 012 4430	1.4	250	4,500	16.0 [@]	68.0	220 - 240 / 1~ / 50 - 60	-	42	5.0	32		8.4	•	•	•	•/-	-/-/•	-	-/•	•	-/•	•	•5	-/•	•	•	•	•

Fitted as standard

 \bigcirc K-factor in accordance with Directive 2006 / 42 / EC = 2.0 dB(A)













E = Automatic switch-on function/socket

M = Dust class

② Weight excluding battery and nozzles $\ensuremath{\mathfrak{I}}$ Weight including battery, excluding charger and nozzles

Weight, ready for operation ⑤ Floor nozzle not switchable

Handle included in delivery



WATER PUMPS IN DETAIL



TECHNOLOGY

- **O1** STIHL EHC ENGINE STIHL water pumps are equipped with powerful and reliable 4-stroke petrol engines.
- **02** LOW OIL-LEVEL PROTECTION SENSOR
 As soon as the oil level falls below what is required for safe operation, the engine switches off automatically.
- **03** ANTI-VIBRATION SYSTEM

 Vibration dampers attached in straight lines on the engine as well as on the flange of the pump housing reduce mechanical tension on the entire power tool and ensure quiet running characteristics, even at high engine speeds.

CONVENIENCE

04 STURDY FRAME

The robust frame ensures good stability on various surfaces and simultaneously protects the engine against damage.

05 COMPACT DESIGN

The compact design enables easy transport and space-saving storage.

06 SIMPLE OPERATION, SIMPLE MAINTENANCE All service-relevant components are easy to access. The air filter can be replaced without the need for tools.

WATER PUMPS

- Ideal for use in agriculture
- For removing water from seas, rivers, ponds, and other reservoirs, simple transport of volumes of water, and pumping out of accumulated water
- Self-priming pumps with 2", 3" or 4" connections for medium to large conveying volumes





WP 230

40.2 cm³ · max. 15 m³/h · 11.3 kg^①

Compact water pump for watering smaller areas. With powerful motor for high vertical and horizontal flow rates of up to 15 m³/h. The robust frame ensures good stability on various surfaces. The integrated strainer protects the engine against small objects and dirt particles.

Order number VB02 011 2000

1) Net weight excluding fuels and lubricants



LOCAL SPECIFICATIONS MUST BE OBSERVED WHEN REMOVING WATER FROM ABOVE-GROUND BODIES OF WATER.

WP 300 212 cm³ · max. 37 m³/h · 26.0 kg^①

Versatile water pump with powerful 4-stroke petrol engine and 2" hose connections for moderate conveying volumes up to 37 m³/h. The integrated suction basket protects the pump against damage caused by dirt particles contained in the water. The robust frame of the water pump ensures good stability on various sub-surfaces, and protects the engine against accidental impact and damage. Suction and pressure hose not included in delivery.

Order number VB03 011 2000



WP 600

212 cm³ · max. 63 m³/h · 29.0 kg^①

Robust and reliable water pump with powerful 4-stroke petrol engine and 3" hose connections for large delivery volumes up to $63 \text{ m}^3/\text{h}$. With integrated suction basket to protect the pump from dirt particles in the water. The robust frame of the water pump ensures good stability on various surfaces and simultaneously protects the engine from damage. Suction and pressure hose not included in delivery.

Tank volume (I)	Hose connection (inches)	Max. flow capacity (m^3/h)	Max. volume flow (I/min)	Max. pressure head (m)	Max. suction head (m)
		Hose connection (inches)	Hose connection (inches) Max. flow capacity (m³/h)	Hose connection (inches) Max. flow capacity (m³/h) Max. volume flow (I/min)	Hose connection (inches) Max. flow capacity (m³/h) Max. volume flow (I/min) Max. pressure head (m)
Weight [©] (kg) Hose connection (inches) Max. flow capacity (m³/h) Max. volume flow (l/min) Max. pressure head (m) Max. suction head (m)	Max. flow capacity (m³/h) Max. volume flow (l/min) Max. pressure head (m) Max. suction head (m)	Max. volume flow (I/min) Max. pressure head (m) Max. suction head (m)	Max. pressure head (m) Max. suction head (m)	Max. suction head (m)	
Weight [©] (kg) Hose connection (inches) Max. flow capacity (m³/h) Max. volume flow (l/min) Max. pressure head (m) Max. auction head (m) Max. delivery pressure (bar)	Max. flow capacity (m³/h) Max. volume flow (l/min) Max. pressure head (m) Max. suction head (m) Max. delivery pressure (bar)	Max. volume flow (I/min) Max. pressure head (m) Max. suction head (m) Max. delivery pressure (bar)	Max. pressure head (m) Max. suction head (m) Max. delivery pressure (bar)	Max. suction head (m) Max. delivery pressure (bar)	Max. delivery pressure (bar)
Weight [©] (kg) Hose connection (inches) Max. flow capacity (m³/h) Max. volume flow (I/min) Max. pressure head (m) Max. suction head (m) Max. delivery pressure (bar) Guaranteed sound power level (dB(A))	Max. flow capacity (m³/h) Max. volume flow (l/min) Max. pressure head (m) Max. suction head (m) Max. delivery pressure (bar) Guaranteed sound power level (dB(A))	Max. volume flow (I/min) Max. pressure head (m) Max. suction head (m) Max. delivery pressure (bar) Guaranteed sound power level (dB(A))	Max. pressure head (m) Max. suction head (m) Max. delivery pressure (bar) Guaranteed sound power level (dB(A))	Max. suction head (m) Max. delivery pressure (bar) Guaranteed sound power level (dB(A))	Max. delivery pressure (bar) Guaranteed sound power level (dB(A))
Weight [©] (kg) Hose connection (inches) Max. flow capacity (m³/h) Max. volume flow (I/min) Max. pressure head (m) Max. suction head (m) Max. delivery pressure (bar) Guaranteed sound pressure level (dB(A)) Measured sound pressure level (dB(A))	Max. flow capacity (m³/h) Max. volume flow (I/min) Max. pressure head (m) Max. suction head (m) Max. delivery pressure (bar) Guaranteed sound power level (dB(A)) Measured sound pressure level (dB(A))	Max. volume flow (I/min) Max. pressure head (m) Max. suction head (m) Max. delivery pressure (bar) Guaranteed sound power level (dB(A)) Measured sound pressure level (dB(A))	Max. pressure head (m) Max. suction head (m) Max. delivery pressure (bar) Guaranteed sound power level (dB(A)) Measured sound pressure level (dB(A))	Max. suction head (m) Max. delivery pressure (bar) Guaranteed sound power level (dB(A)) Measured sound pressure level (dB(A)	Max. delivery pressure (bar) Guaranteed sound power level (dB(A)) Measured sound pressure level (dB(A)

WATER PUMPS																
WP 230	VB02 011 2000	2-stroke-engine	40.2	1.55 /2.1	-	0.81	11.3	1.5	15	250	27	8	-	-	-	-
WP 300	VB03 011 2000	STIHL EHC 605	212	4.4 /6.0	3,600	3.6	26.0	2	37	615	33	7	3	101	86	2
WP 600	VB04 011 2000	STIHL EHC 605	212	4.4 /6.0	3,600	3.6	29.0	3	63	1,050	31	7	3	103	87	3
WP 900	VB05 011 2000	STIHL EHC 705	252	5.2 /7.1	3,400	4.0	38.0	4	94	1,565	34	6.5	3	105	89	3

 $\ensuremath{\textcircled{\scriptsize 1}}$ Net weight excluding fuels and lubricants



WP 900

252 cm³ · max. 94 m³/h · 38.0 kg^①

Very powerful water pump with 4-stroke petrol engine and 4" hose connections for very large delivery volumes up to 94 m³/h. The sturdy frame ensures good water pump stability on various surfaces and simultaneously protects engine against damage. The integrated suction basket protects the pump against contamination by dirt particles contained in the water. Suction and pressure hose not included in delivery.



WATER PUMPS 389

the suitability of dimensionally stable or pressure-stable material when choosing the suction and pressure hose. The interior diameter of the hoses must be appropriate for the water pump connection size (2", 3" or 4"). A suction filter must also be used for the suction hose.





② Uncertainty in accordance with Directive 2006/42/EC



GARDEN SHREDDERS IN DETAIL



TECHNOLOGY

01 BRS TURNING TECHNOLOGY

The direction of the shredder blades can be changed using a dial. When turning clockwise, the tool deals with hard shreddable material such as branches; while the powerful blades that work in the anti-clockwise direction convert soft green waste into compostable matter. Handling different shreddable materials in this way effectively protects the blades.

02 SANDWICH-TYPE BLADE CONSTRUCTION Provides optimum material shredding with low vibration. Additional wing blades and ripping blades further enhance the shredding process.

CONVENIENCE

- **03** NOISE-OPTIMISED FEED HOPPER Minimises working noise while shredding.
- **04** EXTRA-LARGE FILLER OPENING For easy filling of bulky branches and soft material.

GARDEN SHREDDERS FOR EVERY REQUIREMENT

Our clear model recommendations based on drive type, shredded material, and processing quantity will help you find the right garden shredder for your demands. For example, if you would like to shred large quantities of material, and thicker branches in particular, then our powerful petrol-driven garden shredders are the right choice for you. Thanks to the wide product range, our high-throughput electric garden shredders are suitable for a wide range of tasks, from occasional shredding of small quantities of green cuttings to regular shredding of thicker branches. There are also quiet models in the range, for use in noise-sensitive areas.

GARDEN SHREDDER	TYPE OF SHRED	DING MATERIAL	PROCESSING VOLUME
	MIXED	HARD	MIXED HARD
PETROL-DRIVEN SHREE	DDER		
GH 370 S	•	•	
GH 460	•	•	
GH 460 C	•	•	
ELECTRIC SHREDDER			
GHE 135 L	-	•	
GHE 140 L	-	•	
GHE 105	•	•	
GHE 150	•	•	
GHE 250 S	•	•	
GHE 250	•	•	
GHE 260 S	•	•	
GHE 260	•	•	
GHE 355	•	•	
GHE 375	•	•	
GHE 450	•	•	

The S models are particularly well suited to processing branches.

- Mixed shredding material: flower cuttings, leaves, thin twigs, etc.
- Hard shredding material: branches, twigs, woody hedge cuttings, etc.



GARDEN SHREDDERS AND ACCESSORIES

- For applications in domestic gardens and landscape maintenance
- For shredding hard and soft material
- With powerful engines
- Efficient blades and shredding systems
- A wide range of models even including noise-sensitive power tools





GH 370 S¹ **196 cm³ · 3.4 kW** / 4.6 hp

Powerful petrol-driven shredder for a high volume of thicker branches. No power connection required, making it particularly mobile.

Order number 6001 200 0010



GH 460 C

Powerful petrol-driven shredder for a high volume of thick branches and soft material. Does not require a power connection. Ideal for shredding particularly large volumes of material. With a 2-chamber system, sandwich blade unit, and one-click/ one-turn safety switch. Equipped with pneumatic tyres for easy transport.

012 200 0016
012 200 0016

6012 200 0011 GH 460



APPROPRIATE FUELS AND LUBRICANTS

SEE FROM PAGE 404

C = Comfort version

S = Chipping



Compact electric shredder with an effective electric motor for occasional shredding of medium-thickness branches and soft material. With cloverleaf opening.

Order number 6007 011 1175

GHE 140 L²

230 V • 2.5 kW



Compact electric shredder with a powerful electric motor for occasional shredding of medium-thickness branches. With sandwich-type blade unit and cloverleaf opening.

Order number 6008 011 1130



Compact electric shredder with a powerful electric motor for occasional shredding of medium-thickness branches. With cloverleaf opening, integrated shredding container and slow-turning, quiet roller. Folds up for particularly space-saving and easy transport.

Order number	6013 011 1130	
Additional versions:		
CHE 12E I ②	4017 011 1120	



shredding of medium-thickness branches and soft material. Ideal for shredding larger quantities of material. With sandwich-type blade unit.

Order number	6008 011 1030	
Additional versions GHE 250 S (1)	6008 011 1140	
GHE 260	6008 011 1035	
GHE 260 S ^①	6008 011 1150	

② Only suitable for shredding hard material









 $[\]textcircled{1}$ Particularly well-suited to branch material



GHE 375 400 V • 3.0 kW

Electric shredder with a powerful electric motor for regular shredding of medium-thickness branches and soft material. Ideal for shredding larger quantities of material, thanks to the large filler opening. With sandwich-type blade unit and BRS turning technology.

Order number	6011 011 1025
Additional versions:	
GHE 355	6011 011 1020



GHE 450 400 V • 3.8 kW

Electric shredder with a powerful electric motor for regular shredding of thicker branches and soft material. Ideal for shredding large quantities of material. With power connection, 2-chamber system, sandwich-type blade unit, and one-click/one-turn safety switch.

Order number	6012 200 0010	
Additional versions:		
GHE 420	6012 200 0009	

ATZ 150 ANGLED CHUTE

For processing thicker branches. Sound-insulated, including Multi-Cut 150 cutting system.

For GHE 250 and GHE 260 Order number 6903 007 1013



AHB 050 SHREDDING CONTAINER

50 l, freestanding. For collecting shredded material.



For GH 370 S, GHE 105, GHE 150, GHE 250, GHE 250 S, GHE 260, GHE 260 S, GHE 355 and GHE 375

Order number 6903 760 2546

	Order number	Maximum branch thickness (Ø in mm)	ı	Engine type	Displacement (cm³)	Rated output (W)	Rated output (kW /hp)	Working speed (rpm)	Rated voltage	Cutting tool (rated speed)	Weight (kg)	Guaranteed sound power level (dB(A))	Measured sound pressure level (dB(A))	Sound pressure level uncertainty $^{\odot}$ (dB(A)	2-chamber system	Sandwich-type blade unit	Turning technology	Cloverleaf opening	One-click / one-turn safety switch
PETROL-DRIVEN SHREDDER		_	_								_								
GH 370 S ^①	6001 200 0010	45		STIHL EVC 1000	196	-	3.4 / 4.6	2,400	-	Multi-Cut 370	40 [@]	104	94	3	-	•			_
GH 460	6012 200 0011	60		B&S series 850 EXi OHV RS	190	-	3.4 /4.6	2,740	-	Multi-Cut 450	59 [@]	104	96	3	•	•	-	-	•
GH 460 C	6012 200 0016	75		STIHL EVC 2000	352	-	6.5 / 8.8	2,560	-	Multi-Cut 450	76 ⁴	104	94	3	•	•	-	-	•
ELECTRIC SHREDDER																			
GHE 105 [©]	6007 011 1175	35		-	-	2,200	-	-	230 V~	Multi-Cut 103 (2,800 rpm)	19	104	93	3	-	-	-	•	-
GHE 135 L [©]	6013 011 1120	35		-	-	2,300	-	-	230 V~	Cutting roller (40 rpm)	23	94	87	3	-	-	-	•	-
GHE 140 L [©]	6013 011 1130	40		-	-	2,500	-	-	230 V~	Cutting roller (40 rpm)	24	93	85	3	-	-	-	•	-
GHE 150 ¹⁰	6008 011 1130	35		-	-	2,500	-	-	230 V~	Multi-Cut 150 (2,800 rpm)	26	99	89	2	-	•	-	•	-
GHE 250	6008 011 1030	30		-	-	2,500	-	-	230 V~	Multi-Cut 250 (2,800 rpm)	27	103	92	3	-	•	-	-	-
GHE 250 S ^①	6008 011 1140	35		-	-	2,500	-	-	230 V~	Multi-Cut 150 (2,800 rpm)	27	100	90	3	-	•	-	-	-
GHE 260	6008 011 1035	35		-	-	2,900	-	-	400 V 3~	Multi-Cut 250 (2,780 rpm)	27	102	89	3	-	•	-	-	-
GHE 260 S [©]	6008 011 1150	40		-	-	2,900	-	-	400 V 3~	Multi-Cut 150 (2,780 rpm)	27	101	91	3	-	•	-	-	-
GHE 355	6011 011 1020	35		-	-	2,500	-	-	230 V~	Multi-Cut 355 (2,750 rpm)	30	100	94	3	-	•	•	-	_
GHE 375	6011 011 1025	40		-	-	3,000	-	-	400 V 3~	Multi-Cut 355 (2,810 rpm)	30	100	95	3	-	•	•	-	_
GHE 420	6012 200 0009	50		-	-	3,800	-	-	230 V~	Multi-Cut 450 (2,800 rpm)	52	106	98	4	•	•	-	-	•
GHE 450	6012 200 0010	55		-	-	3,800	-	-	400 V 3~	Multi-Cut 450 (2,800 rpm)	52	108	95	4	•	•	_	_	•
										•									



ACCESSORIES











ADVANCE PROCOM

SMART, EFFICIENT, COMFORTABLE COMMUNICATION

With the STIHL ADVANCE ProCOM conference system, you can communicate clearly and efficiently even when working in noisy environments. This ear protection is capable of direct connection with up to 15 additional headsets and a range of up to 600 m. You benefit from extremely high noise protection thanks to efficient filtering which actively dampens machine noise. The Bluetooth® connection makes it possible to use a large number of smartphone functions without needing to take your device out of your pocket. The ADVANCE ProCOM combines innovative technology with very simple operation logic. Find out for yourself!



VERSION:

0000 884 0544









ADVANCE X-Vent ProCOM helmet set Order number 0000 888 0813

Additional information about the variants is available from page 448

SMART FUNCTIONS MADE EASY:

TECHNOLOGY



Using Intercom Mesh technology,up to 16 people can be linked in a network via ADVANCE ProCOM.



Direct connection between headsets over a distance of up 600 m to 600 m. Each headset also acts as an amplifier.



Ambient sound can also be picked up when wearing the headset. Machine sounds are actively dampened using efficient filtering.



For extremely high sound and noise protection.



Thanks to an IP 64 protection rating, sweat, dirt, and rain cannot harm the headset's electronics.

CONVENIENCE



Simple control logic via ergonomic buttons easily distinguishable by touch.



Conduct phone conversations via a smartphone Bluetooth® connection.



Capability to pair hand-held devices via Bluetooth® to extend range, as well as to communicate with users who do not use ADVANCE ProCOM.


ENTERTAINMENT



An integrated FM radio for entertainment while you work, meaning there is no need to use your smartphone.



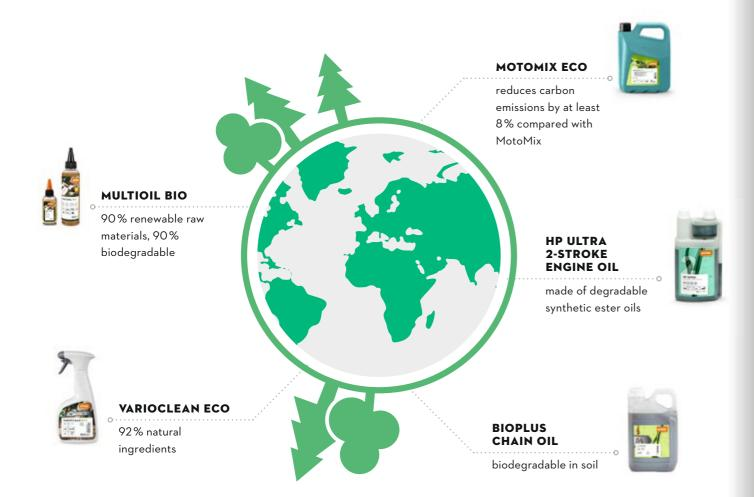
Smartphone voice assistants can be used by pressing a button on the headset.



 $\ensuremath{\textcircled{1}}$ In combination with the ADVANCE GPA 28 and GPC 28 face/ear protectors, the FUNCTION Universal helmet sets and all helmets in the ADVANCE model series ② For explanation of quality marks, see page 491



NATURALLY SUSTAINABLE



FUELS, LUBRICANTS AND CLEANING AGENTS WITH GOOD BIO-COMPATIBILITY Research and development of STIHL fuels & lubricants is constantly working towards an ever-expanding portfolio of sustainable products. As such, three key facets for achieving this are constantly under development: biological ingredients from regenerative sources, biodegradability, and reduced carbon emissions. The products shown above are already showing the first concrete results.

FUELS AND LUBRICANTS FOR STIHL 2-STROKE, 2-MIX AND 4-MIX® **ENGINES**

- High-quality fuels and lubricants for perfect running behaviour
- Optimum lubrication properties
- Low-residue combustion
- High environmental compatibility





MOTOMIX READY-MIXED FUEL

(IEST)(3)

Ready-mixed fuel (1:50) for all STIHL 2-stroke, 2-MIX and 4-MIX® engines; optimum performance, excellent cold start properties, maximum acceleration over the entire speed range, perfect running characteristics even with sudden throttle changes. User-friendly and engine-friendly thanks to fewer emissions (free from ethanol; almost no olefins and aromatic compounds). Can be stored for up to 5 years¹. With STIHL HP ultra premium oil for exceptional engine lubrication and extreme cleanliness, fully synthetic and biodegradable for optimal performance and long service life. Reliable top performance from a single source - STIHL 2-stroke, 2-MIX and 4-MIX® engines are made for STIHL MotoMix; all conceivable applications have been rigorously tested.

Order number Quantity 0781 999 6300 0781 999 6301 0781 999 6004

ACCESSORIES: FILLING SYSTEM FOR FUEL



For easy refuelling of your STIHL power tools. For MotoMix 5 I canisters, STIHL combination canisters and STIHL petrol canisters up to a maximum of 5 l, suitable for all tank openings with a diameter greater than 23.5 mm.

Order number 0000 890 5005

ACCESSORIES: POURING AID FOR 20 L CONTAINER



Tap for easy, clean measuring and filling. High flow rate.

0000 881 8803

① Appropriate storage conditions: In technically approved airtight containers. Store in dry, dark storage conditions where possible, at a maximum room temperature of 20°C

② Additional containers on request $\ensuremath{\mathfrak{G}}$ For explanation of quality marks, see page 491



MOTOMIX ECO READY-MIXED FUEL



Special fuel (ready-mixed, 1:50) for all STIHL 2-stroke, 2-MIX and 4-MIX® engines containing 10% raw materials from regenerative sources^①. Just like the tried-and-tested STIHL MotoMix fuel mixture, this version ensures optimum power delivery, the best cold-start properties, maximum acceleration over the entire engine speed range and flawless running characteristics in petrol-driven power tools - but with 8% lower CO₂ emissions compared to classic STIHL MotoMix. Ethanol-free and almost no olefins and aromatic compounds. Can be stored for up to 5 years $^{\odot}$. With STIHL HP ultra premium oil for exceptional engine lubrication and extreme cleanliness, fully synthetic and biodegradable for optimal performance and service life. STIHL MotoMix Eco is made for STIHL 2-stroke and 2-MIX as well as 4-MIX® engines; all conceivable applications have been put through rigorous testing. MotoMix Eco canister is made from at least 50% recycled material.

Our STIHL MotoMix and MotoMix Eco special fuels

HP Ultra Premium engine oil ensures fantastic engine

lubrication and in this way protects against premature

STIHL MotoMix and MotoMix Eco are particularly

compounds and olefins. This means they are not only

and the environment. Our special fuels can also be

stored for at least 5 years².

excellent for engines but also put less strain on people

have been extensively tested by us and are ideally attuned to our petrol-driven power tools with STIHL

Order number Quantity 0781 999 6303



ALL THIS APPLIES TO THE PACKAGING TOO!

STIHL chooses sustainable components not only for its fuels and cleaning agents, but also for its packaging. For example the MotoMix Eco ready-mixed fuel canister and the new spray bottles for VarioClean Eco special cleaner are both made from at least 50% recycled material. Recycling waste plastics for the production of new plastic helps to protect resources.



HP 2-STROKE ENGINE OIL

Mineral-oil-based engine oil, especially developed for the demanding needs of power tools. Good lubrication and combustion properties, JASO-FB, ISO-L-EGB. oil / fuel ratio 1:50: suitable for all mixed-lubrication STIHL engines.

Quantity	Order number
00 ml (for 5 l)	0781 319 8401
l (for 50 l)	0781 319 8410
I (for 50 I), measuring bottle	0781 319 8411
i (for 250 l)	0781 319 8433
0 I ^③ (for 500 I)	0781 319 8434



HP ULTRA 2-STROKE ENGINE OIL

Fully synthetic oil for long periods of use under the most demanding conditions. Exceptional lubrication properties, low-residue combustion, biodegradable (over 60% in accordance with OECD 301 B), particularly low in sulphur, JASO-FB, ISO-L-EGB, oil/fuel ratio 1:50.

Quantity	Order number
100 ml (for 5 l)	0781 319 8612
1 l (for 50 l), measuring bottle	0781 319 8619
5 l (for 250 l)	0781 319 8624



HP SUPER 2-STROKE ENGINE OIL

Partially synthetic "Low-smoke oil", specially developed for all mixed-l ubrication STIHL engines. Outstanding start capability and clean, lowsmoke burning. JASO-FD, ISO-L-EGD, oil/fuel ratio 1:50.

Quantity	Order number
100 ml (for 5 l)	0781 319 8067
1 l (for 50 l)	0781 319 8071
1 l (for 50 l), measuring bottle	0781 319 8075
5 l (for 250 l)	0781 319 8078
10 I (for 500 I)	0781 319 8056





PROFESSIONAL TIP

Exceptional lubrication and cleanliness are the most important development specifications for all STIHL engine oils. With consistent use of HP Ultra, a piston that has been running for several hundred hours in the STIHL test lab still looks almost new (see image).

Lubrication	Cleanliness	Deposit build-up pro- tection
3	Ö	De

THE ENVIRONMENT

a high proportion of saturated



MACHINE

PEOPLE

Maximum cleanliness due to

compounds and olefins

Note: For our 4-stroke engines, we recommend STIHL Moto4Plus unmixed special fuel. It offers the same advantages for people, machinery and the environment as STIHL MotoMix and MotoMix Eco.

THE ADVANTAGES OF OUR SPECIAL FUELS

2-STROKE ENGINE OILS

НР	+	+	+	+	Yes	Good lubrication and combustion properties	High-quality engine oil
HP SUPER	++	+++	+++	++	Yes	Low-smoke, very good miscibility	Top engine oil for long service life
HP ULTRA	+++	+++	+++	+++	Yes	Biodegradable, ash-free burning	The best STIHL engine oil for cleanliness and long engine service life

- + Suitable
- ++ Very suitable +++ Extremely suitable
- $\ensuremath{\mathfrak{D}}$ The proportion made from regenerative sources is exclusively
- derived from non-edible plant matter.
- ② Appropriate storage conditions: In technically approved airtight containers. In dry, dark storage conditions at a maximum room temperature of 20°C.
- 3 Additional containers on request
- 4 Please observe the power tool's safety instructions 3 For explanation of quality marks, see page 491





Based on high-quality mineral oils.

even during extended downtime.

Reliable lubrication, no resinification,





SYNTHPLUS CHAIN OIL

Semi-synthetic high-performance lubricant prevents wear and resinification during extended downtime. Free-flowing to -25°C, with high-quality fresh oils.







BIOPLUS CHAIN OIL

TEST Collabel 7

Particularly eco-friendly plant-based oil, with superior lubricating and adhesive properties. More rapidly biodegradable in soil, awarded the European Ecolabel among others, tested in accordance with OECD 301 B. The BioPlus canister is made up of at least 25% recycled material.

Quantity	Order number
11	0781 516 300
31	0781 516 300
51	0781 516 300
20 I ^①	0781 516 300



BIO SAW CHAIN OIL: SUSTAINABLE FORESTRY WORK

In Germany, around ³/₄ of all forest areas are certified^③. That means there are strict guidelines in place for sustainable management of our forests. All certified forest areas are governed by the specifications^⑤ - regardless of whether they are managed privately or commercially.

For example, only biodegradable chain lubricant may be used. BioPlus chain oil from STIHL fulfils all the current requirements, offers excellent lubrication and adhesion properties with a plant base, and is very environmentally friendly.



STIHL CHAIN OIL: FOR SMOOTH WORKING

All STIHL chain oils are subject to extensive internal and external checks for ideal compatibility with our chainsaws and cutting attachments. This means that they are ideally attuned to the tools and you benefit from:

- Optimum lubrication for minimum wear of the saw chain and guide bar
- Protection against corrosion of the cutting attachment
- Protection against adhesion or gumming of the cutting attachment during storage
- A cooling effect to protect against the saw chain overheating
- Longer-lasting adhesion to the saw chain and bar

	Base oils	Lubrication	Special features	Service life (years) [©] Free-flowing in cold conditions down to
IAIN OILS				

CHAIN OILS					
FORESTPLUS	Mineral	good	-	3	-15
SYNTHPLUS	Synthetic and mineral	very good	High- performance oil	7	-25
BIOPLUS	Plant- based oil	good	Environmentally friendly, biodegradable	4	-20



POURING AIDS FOR CHAIN OIL

For easy, clean dosing and refilling.

rder number	0000 881 8802		
-------------	---------------	--	--

0000 881 0119



SUPERLUB

Order number

High-performance gear lubricant for all STIHL brushcutters, clearing saws and pole pruners.

Tube, 40 g Order number	0781 120 1022	
Tube, 80 g Order number	0781 516 1102	
Tube, 225 g Order number	0781 516 1104	



0781 120 1109

MULTIPURPOSE GREASE

Multi-purpose grease for all STIHL

Order number	0,011201107	
Tube, 225 g		
Order number	0781 120 1110	



MULTIOIL BIO

Multi-functional oil with a diverse range of uses. Can be used as a lubricant (for example with GTA 26), cleaner, corrosion protection, rust protection, and penetrating oil. Cannot be used as a chain lubricant for MS. The oil has an eco-friendly composition, as it is 90% produced from renewable raw materials and is 90% biodegradable. Natural oil base, does not resinify.

782 516 8500

150 ml

Order number 0782 516 8504



For very precise lubrication.

Order number 1108 890 2500



© Cannot be used for ForestPlus 1 I chain oil
 Tor explanation of quality marks, see page 491



ast! ① Additional containers on request

② By means of the PEFC (Programme for the Endorsement of Forest Certification Schemes) or the FSC (Forest Stewardship Council)

area is certified, or go directly to the certifying body.

① Verified in accordance with OECD 301 B, awarded the European Eco-Label

3 You can ask your forest ranger whether your forest

FUELS AND LUBRICANTS 413

FUELS AND LUBRICANTS FOR 4-STROKE ENGINES

- Smooth power tool operation
- Ideal lubrication of all components with low consumption
- High environmental compatibility





MOTO4PLUS

Power tool petrol developed specifically for STIHL small 4-stroke engines. User-friendly and engine-friendly thanks to fewer emissions (free of ethanol; almost no olefins and aromatic compounds). Can be stored for up to five years. Reliable top performance - STIHL small 4-stroke engines and STIHL Moto4Plus are made for each other; all conceivable applications have been rigorously tested.

Quantity	Order number					
11	0781 989 7303					
5 l	0781 989 7300					
20 I	0781 989 7301					



SAE 30

High-performance engine oil for all use conditions for garden power tools with 4-stroke engines, containing high-quality base oils and additives for ideal lubrication and low consumption, API SJ/CF.

Quantity	Order number
500 ml	0781 309 2001
600 ml	0781 309 2002
1.4	0781 309 2003



10 W-30

High-quality engine oil for a wide range of usage conditions, developed especially for the requirements of 4-stroke engines. Outstanding lubrication and combustion properties, can be used year-round down to -30°C.

Quantity	Order number
500 ml	0781 309 100
600 ml	0781 309 100
1.4	0781 309 1003

CLEANING AGENTS

- Formulations coordinated to suit every cleaning task
- Optimum protection against corrosion
- Effective lubricants for various areas of use



SUPERCLEAN

Spray with dual function: Removes resin and dirt, while providing lubrication and corrosion protection. For cutting attachments, hedge trimmer blades and chainsaws.

Can, 50 ml	
Order number	0782 516 8102

Can, 300 ml Order number 0782 516 8104



MULTISPRAY

Multi-functional oil for lubrication and removing dirt and stubborn parts, as well as corrosion protection, contact spray and penetrating oil.

Can, 50 ml		
Order number	0782 516 8510	
Can, 400 ml		
Order number	0782 516 8506	



MULTICLEAN

Universal cleaning agent for plastic, metal, rubber and painted surfaces. Thoroughly and gently removes even stubborn dirt. High material compatibility

Spray bottle, 50	O ml
Order number	0782 516 8200

VARIOCLEAN

Special cleaner for loosening and cleaning plant-based oil residues on STIHL power tools and cutting attachments (STIHL HD2, wire and PA filter).

Spray bottle, 50	O ml
Order number	0782 516 8008

Canister, 5 I

Order number 0000 881 9409







VARIOCLEAN ECO

Versatile and material-friendly special cleaner, 92% composed of ingredients of natural origin. For loosening and cleaning surface dirt on STIHL power tools and cutting attachments, for instance from oils, greases, resin, plant residue and grass stains, as well as for cleaning air filters on chainsaws and wet/ dry vacuums (HD2, wire, PA, PET and PTFE filters). Pleasant odour. Spray bottles made from at least 50% recycled material.

Spray bottle, 150 ml

Order number **0782 516 8003**

Spray bottle, 500 ml

Order number 0782 516 8004



STIHL VarioClean ECO has been certified as an ecological cleaning agent by the ECOCERT Greenlife independent international certification body.^①

Contact spray Penetrating oil Corrosion protection Lubricant Oil Plant-based oil Resin Adhesive residue Rust Dirt

CLEANING AC	GENTS								
SUPERCLEAN	Cutting attachments, hedge trimmer blades and chainsaws		• •		•	- • -	- • -		Spray into cutting tools after each use. Briefly run the hedge trimmer blade after spraying.
MULTISPRAY	Tools and machines		• • • •			• • •		USE	Spray tools and wipe with a cloth.
MULTICLEAN	Plastic, metal, rubber and painted surfaces	FECT		40VED			- • •	NO NOIL	Spray MultiClean onto a microfibre cloth, for example, and wipe the surface with it.
VARIOCLEAN	Air filters, cutting attachments, blades, circular saw blades, and machine housing	H		REA			- • •	INFORMA	Spray tools and power tools, wash off with water after 3 – 5 minutes of exposure time, and dry with a cloth. Then protect cutting attachments and tools against corrosion using MultiSpray.
VARIOCLEAN ECO	Air filters, cutting attachments, blades, circular saw blades, and machine housing				• • •		- • •		Spray tools and power tools, wash off with water after 3 – 5 minutes of exposure time, and dry with a cloth. Then protect cutting attachments and tools against corrosion using MultiSpray.



Suitable



IMOW® & LAWN MOWER CARE & CLEAN KIT

Cleaning and maintenance kit for iMOW® and lawn mower. For effective cleaning of the housing, mower unit, and iMOW® docking station.

Standard pack

- 1 × MultiClean, 500 ml
- 1 × Cleaning brush scraper
- 1 × Microfibre cloth (grey)

0782 516 8600

Special value pack

- 1 × MultiClean, 500 ml
- 1 × Cleaning brush scraper
- 2 × Microfibre cloth (grey, orange)
- 1 × Carry bag

Order number 0782 516 8605





MS CARE & CLEAN KIT

Cleaning and maintenance kit for STIHL chainsaws. For effective and gentle cleaning of surfaces, sprocket covers, cylinder fins, guide bars, oil holes, and HD2 air filters.

Sample pack

- 1 × VarioClean Eco, 150 ml
- 1 × Cleaning brush with groove cleaner

Special value pack

- 1 × VarioClean Eco, 500 ml
- 1 × Cleaning brush with groove cleaner
- 1 × Microfibre washbag for HD2 filter

Order number 0782 516 8606

Order number 0782 516 8607



HS CARE & CLEAN KIT

For the maintenance and care of STIHL long-reach hedge trimmers and hedge trimmers

Sample pack

- 1 × SuperClean, 50 ml
- 1 × Multipurpose grease, 40 g

Special value pack

- 1 × SuperClean, 300 ml
- 1 × Multipurpose grease, 80 g

Order number 0782 516 8603 Order number 0782 516 8604





FS CARE & CLEAN KIT

For the maintenance and care of STIHL brushcutters and clearing saws.

Sample pack

1 × MultiSpray, 50 ml

1 × SuperLub, 40 g

1 × SuperLub, 80 g 1 × VarioClean, 500 ml

Order number 0782 516 8601

Order number 0782 516 8602

Special value pack 1 × MultiSpray, 400 ml









ACCESSORIES FOR FUELS AND LUBRICANTS

- Fuel and lubricant transport made easier
- No mess when filling up power tools
- Reliable equipment for domestic as well as professional users



FUEL CANISTER

Containers available in different sizes and colours. UN-approved.

3 I, transparent

Order number 0000 881 0204

5 l, transparent

Order number 5 I, orange

0000 881 0202

0000 881 0200

0000 881 0212

Order number

10 I, transparent Order number

20 I, transparent Order number 0000 881 0209

ACCESSORIES: OUTLET PIPE (SEE IMAGE ABOVE)

Order number 0000 881 0217

MIXING BOTTLE

For easy mixing and filling of smaller fuel amounts up to 1 l. Narrow outlet spout, large filler opening, scales on the bottle and on the lid, can be closed.

Order number 0000 881 9411

MEASURING JUG

For preparing fuel mixtures.



For mixing up to 5 l Order number 0000 881 0186

For mixing up to 25 l

Order number 0000 881 0182

COMBINATION CANISTER

Standard

Twin canister for 5 I fuel and 3 I chain oil. UN-approved.

Orange

0000 881 0111 Order number

Transparent

0000 881 0120 Order number

Professional

Professional version with two holders for carrying tools and filling system (tools and filling system not included).



Orange Order number

0000 881 0113

Transparent

Order number 0000 881 0123

Small

Small twin canister for 3 I fuel and 1.5 I chain oil. UN-approved, includes spouts, canister suitable for STIHL filling systems.

Order number 0000 881 0124

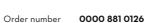
ACCESSORIES: SPOUT

Black, with cap.

Order number 0000 881 0128

HOLDERS

For convenient storage of the filling system. For standard combination canisters and smaller 3 I/1.5 I versions.



For convenient storage of attachments. For standard combination

canisters.

Order number 0000 881 0127



To easily refuel the tool without it overflowing. Suitable for all tank openings with a diameter greater than 23.5 mm.

FILLING SYSTEM FOR CHAIN OIL



Order number 0000 890 5004

FILLING SYSTEM FOR FUEL

For easy refuelling of your STIHL power tools. For MotoMix 5 l canisters, STIHL combination canisters and STIHL petrol canisters up to a maximum of 5 l, suitable for all tank openings with a diameter greater than 23.5 mm.



Order number 0000 890 5005

ACCESSORIES: SPACER

For MS 200 chainsaw series.



Order number 0000 894 6301

METAL CANISTER

20 I container with UN approval.



Order number 0000 881 0205

ACCESSORIES: FLEXIBLE SPOUT PORT (NOT PICTURED)

Order number 0000 881 0211

SG 11 PLUS

Hand sprayer with adjustable nozzle for distributing cleaning agents and solvents, for example CP 200 or VarioClean. Filling volume 1.5 l, maximum pressure 3 bar, EPDM seals for cleaning agents and solvents in the 7-14 pH range. The pump is fitted with a special protective element that ensures a long service life.



Order number 4255 019 4912













① Chain speeds in test conditions cannot be applied exactly in practice. (The maximum chain speed of a chainsaw cannot be used as a basis here.) ② Additional explanations relating to cut protection areas for cut protection clothing are available on page 488

PERSONAL PROTECTIVE EQUIPMENT IN DETAIL



TECHNOLOGY

01 PREMIUM HIGH-TECH FIBRES Materials developed in-house for a high level of protection against thorns, water, wind and cold, without compromising breathability and comfort.

02 SOPHISTICATED DESIGN Functional clothing with clever answers to users' requirements - e.g. individually adjustable ventilation openings and specially reinforced fabric in areas subject to particular stress, such as knees and elbows.

CONVENIENCE

- **03** SIMPLE MAINTENANCE AND WEARING COMFORT STIHL cut protection clothing can even be washed at 60°C and spun at 400 revolutions per minute (max.), making it possible to remove oil and resin more successfully. The materials used dry quickly and their elastic fibres mean they are very comfortable to wear. OEKO-TEX® Standard 100 certification confirms that the materials are kind to skin.
- **04** AN EXTENSIVE SIZING RANGE FROM STIHL Trousers are also available in short and long sizes and made to measure. There are comfortable and form-fitting cuts available to choose from. Our ADVANCE model series outfits are also perfect for women.

SAFETY

05 CUT PROTECTION AND HIGH-VISIBILITY COLOURS Exclusively developed cut protection inserts offer good protection, even in very lightweight clothing. They are monitored by means of extensive internal specifications and regular testing by the most stringent European certifying institutions. Standards are further reinforced through close coordination with our long-standing suppliers and regular on-site audits. The use of large areas of fluorescent orange material and reflective elements ensure that you are always visible, even in poor lighting conditions. The outer fabrics provide a very high level of UV protection.



	Cut g	Leat) (dep.	Rubb (dep	Cut _I	Cut _P
CUT PROTECTION CLASSES ACCORDING TO EN	I ISO 11393				
CUT PROTECTION CLASS / CLASS 0 (\triangleq 16 m/s $^{\circlearrowleft}$)	-	-	-	-	•
CUT PROTECTION CLASS / CLASS 1 (\$ 20 m/s ⁰)	•	•	•	•	•
CUT PROTECTION CLASS / CLASS 2 (\$ 24 m/s ⁰)	•	•	-	-	-
CUT PROTECTION CLASS / CLASS 3 (\$ 28 m/s ¹)	_	_	•	_	_



NOTE

No personal protective equipment can provide absolute protection from injury. Nor is it a substitute for safe working practices. It is therefore essential to follow the safety instructions in the user manuals for both personal protective equipment and power tools, as well as any applicable accident prevention guidelines.

The KWF recommends cut protection class 1 for forestry work performed by trained persons. This also includes those who collect firewood themselves having successfully completed a chainsaw operator course. [®]

WORK CLOTHING FOR WEARING WHEN USING A **CHAINSAW**

- For professional applications in the forest and tree maintenance
- For working in the forest and on plots as well as for licensed harvesting of firewood
- Verified protection
- Comfortable to wear thanks to innovative materials and meticulous workmanship



FUNCTION SERIES

The FUNCTION series forestry protective clothing has been specially developed for entry-level work with a chainsaw as well as occasional use. It offers verified cut protection and various practical solutions such as various pockets and comfortable ventilation openings.



FUNCTION UNIVERSAL JACKET



Features large areas of high-visibility orange for improved safety, breathable material that is very comfortable to wear, available in anthracite, black and high-visibility orange. Two side pockets and a zip pocket at chest height to enable a smartphone or first-aid kit to be stored safely. Freedom of movement at the shoulders and back, robust material on the shoulders and elbows. Ventilation inserts, large STIHL logo

S-XXL 0088 335 07..

.. The final number based on your size can be found in the physical dimensions table on page 442





FUNCTION UNIVERSAL TROUSERS/OVERALLS



Breathable material that is very comfortable to wear, available in anthracite, black and high-visibility orange. Freedom of movement in the seat and crotch, kidney protection, thorn protection on both the front and rear part of the leg area. Ventilation material on the back of the thighs.



Trousers, cut protection class 1, design A (EN ISO 11393) XS-3XL, S-6-XL-6, M+6-XL+6

0088 342 15..

Overalls, cut protection class 1, design A (EN ISO 11393) XS-3XL, S-6-XXL-6

0088 388 06..

① Also available made-to-measure, order number: ..99

② For explanation of quality marks, see page 491



FUNCTION ERGO JACKET



Made of hard-wearing material for lasting durability. Modern and attractive design. Olive green, high-visibility orange and black, elasticated inserts, with ventilation panels, first aid pocket, two zipped breast pockets, reinforced elbows, reflective strips and large areas of high-visibility colour, large STIHL logo on the back.

XS - XXL Sizes 0088 335 06.. Order number



FUNCTION ERGO TROUSERS/OVERALLS



Made of hard-wearing material for lasting durability. Modern and attractive design. Olive-green, high-visibility orange and black, elasticated inserts, ventilation zips, reinforced knees, reflective strips for good visibility, versatile pockets, two zipped front slit pockets.



Trousers, cut protection class 1, design A (EN ISO 11393)

XS-3XL, M-6-XL-6, M+6-XL+6



Overalls, cut protection class 1, design A (EN ISO 11393)

S-3XL, M-6-XL-6, M+6-XL+6 0088 388 04..^①















DYNAMIC SERIES

The DYNAMIC forestry protective clothing range offers professional users a long service life and full ease of movement. This is made possible by the combination of tear-resistant materials, certified cut protection and elasticated inserts.



PERFECTLY SUITED TO SUMMER USE



DYNAMIC VENT JACKET



Very light, breathable jacket for the summer. Orange, black and khaki colour, ventilation openings, stretch inserts, reinforced elbows, reflective areas, four zip pockets, inner smartphone pocket, large STIHL logo on the back.

PERFECTLY SUITED TO SUMMER USE



DYNAMIC VENT TROUSERS



Very light, breathable trousers for the summer. Orange, black and khaki, zipped ventilation openings on the back of the thighs, elasticated trouser back, reflective areas, stretch inserts, reinforced knees, two front zipped slit pockets, phone pocket with zip on the thigh, thorn and water protection in the lower leg area

XS - XXL 0088 335 05..

.. The final number based on your size can be found in the physical dimensions table on page 442

Trousers, cut protection class 1, design A (EN ISO 11393) XS-XXL, M-6-XL-6 0088 342 22..^①

① Also available made-to-measure, order number: ..99 ② For explanation of quality marks, see page 491



DYNAMIC JACKET



With large areas of high-visibility orange. Anthracite and high-visibility orange, soft-shell inner collar, comfortable stretch insert on the back, reinforced and preformed elbows, elasticated cuffs, good breathability with ventilation zips under the arms, four practical pockets.

XS-3XL 0088 335 09..^①



DYNAMIC TROUSERS/OVERALLS



Beaver Extreme makes the front exceptionally hard-wearing and resistant. Anthracite and high-visibility orange, preformed and double-reinforced knees, breathable and thorn-resistant material.

Trousers, cut protection class 1, design A (EN ISO 11393) S-XXL

0088 342 24.. Order number

Trousers, cut protection class 2, design A (EN ISO 11393) XS-3XL Order number 0088 342 17..

Overalls, cut protection class 1, design A (EN ISO 11393) XS-3XL, M-6-XL-6, M+6-XL+6 0088 388 11..^①

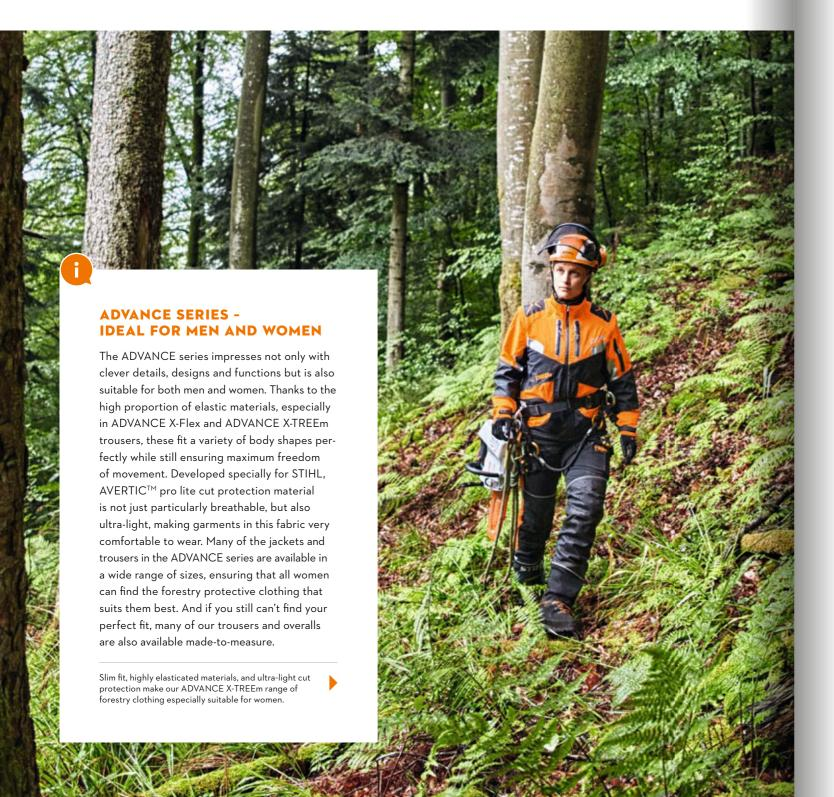
Overalls, cut protection class 1, design C (EN ISO 11393)

0088 388 10..^①



ADVANCE SERIES

Forestry protective clothing in the ADVANCE series with verified cut protection is made from particularly lightweight high-tech fibres, which ensure low weight, good breathability, and outstanding protection against wet and cold. Practical ventilation openings and clever pocket solutions offer additional comfort. Trousers and jackets in the ADVANCE series can be flexibly combined with one another.



PERFECTLY SUITED TO SUMMER USE



ADVANCE X-VENT JACKET



Light and highly breathable protective jacket, especially suited for summer temperatures or intense physical activity. High-visibility orange and black, silver mesh lining to the back, under arms and pockets for optimal ventilation, water- and dirt-resistant, large areas of high-visibility orange, reflective areas, one back pocket, sleeve pocket and inside pocket and two breast pockets, abrasion protection on the shoulders, large STIHL logo on the back.





Made from ultra-light, extremely breathable AVERTIC™ pro lite cut protection material, developed exclusively for STIHL. This six-layer material is approximately 20% lighter than the previous six-layer cut protection inserts version. Black, specialised ventilation fabric on the back of the leg makes this clothing perfect for hot days, fully elasticated crotch with ProElast, closable pockets, long zip makes the overalls easy to put on and take off, reflective areas for better visibility.

Trousers, cut protection class 1, design A (EN ISO 11393)
Sizes S-3XL, S-6-XL-6
Order number 0088 342 14...

Overalls, cut protection class 1, design A (EN ISO 11393)
Sizes S-3XL
Order number 0088 388 05...

The final number based on your size can be found in the physical dimensions table on page 442

① Also available made-to-measure, order number: ...99② For explanation of quality marks, see page 491



Highly elastic, fast-drying and warm. Black areas are water-resistant and breathable, coloured zones are waterproof and breathable. Breast pocket, inner pocket and abrasion protection on the shoulders. Peat, with two side pockets. Perfect in combination with MultiProtect HS and Protect FS protective trousers. High-visibility orange: with sleeve pocket, reflective piping and large STIHL logo on the back.







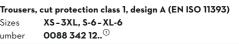


ADVANCE X-FLEX TROUSERS



Made from ultra-light, extremely breathable AVERTIC™ pro lite cut protection material, developed exclusively for STIHL. This six-layer material is approximately 20% lighter than the previous six-layer cut protection inserts version. Black and high-visibility orange, special crotch construction for ease of movement, extraordinarily hard-wearing outer fabric, elastic and breathable, elasticated and waterproof knee protection, thorn and water protection in the lower leg area, dirt-resistant, long ventilation zips on the back of the legs.























ADVANCE X-TREEm JACKET



Includes many useful details: highly elastic ProElast material inserts for superb ease of movement and breathability. Available in black and high-visibility orange with reflective elements. Removable sleeves, spacer material on the shoulders and adjustable ventilation openings for comfortable regulation of body temperature. Ceramic dots on the elbows offer abrasion protection. Outer shoulder zone has dot grip abrasion protection. Large areas of high-visibility orange for excellent visibility. Two chest pockets, one inside pocket and one sleeve pocket.

XS - XXL 0088 335 08..







ADVANCE X-TREE TROUSERS m



With an extremely high level of comfort in cut protection trousers: highly elastic ProElast reduces fatigue. Perfect for climbing and professional use under extreme conditions. Available in black and high-visibility orange with reflective elements. Soft and quick-drying inner lining. Hard-wearing, dirt- and water-resistant materials on the front of the leg and seat area make these trousers ideal for forestry work. Highly breathable gaiters that can be attached to shoes offer protection from ticks. Ceramic-coated trimmings provide abrasion protection. Lightweight and highly breathable AVERTIC™ pro lite cut protection material. Flat pockets with zips on the hip, seat and thigh areas. Ventilation openings with zips to regulate body temperature. Braces are included.

Trousers, cut protection class 1, design A (EN ISO 11393) XS-3XL

0088 342 16..^①

THE PERFECT COMBINATION FOR **ANY SITUATION**

The ADVANCE product range offers a harmonious system of jackets and trousers. The designs and functions it offers are flexible and can be easily combined. Weather conditions and type of application are key when choosing clothing. The ADVANCE X-TREEm suit best displays its strengths when used together as a single unit, as it is designed for the specific requirements faced in tree maintenance.

ADVANCE **X-SHELL**

ADVANCE

X-FLEX

Elasticated protective

components for greater

ease of movement and

robust thorn protection



Fast-drying and insulating materials for use on cold days



(X)

ADVANCE X-VENT



Highly breathable materials for a comfortable temperature in hotter weather.













Ultra-light cut protection trousers for particularly comfortable wear

ADVANCE X-TREEm

Extraordinarily comfortable to wear, with functional details developed specially for tree maintenance



^{..} The final number based on your size can be found in the physical dimensions table on page 442

① Also available made-to-measure, order number: ..99

CHAPS 270° FRONT LEG PROTECTION

Outer fabric: 65 % polyester, 35 % cotton Lining: 100% polyester

For occasional chainsaw use - simply pull on over your work trousers, do them up and get going. Available in anthracite and high-visibility orange with a denim look. More comfort thanks to elastic belts, lightweight and breathable, reflective STIHL logo on the right side, extended cut protection area.



Cut prote	ection class 1, design E	3 (EN ISO 11393)	
Length	85 cm ^①	Length	$100~\mathrm{cm}^{\odot}$
Order number	0088 521 0301	Order number	0088 521 0304
Length	90 cm ^①	Length	105 cm ¹
Order number	0088 521 0302	Order number	0088 521 0305
Length	95 cm ¹		
Order number	0088 521 0303		

IDEAL FOR OCCASIONAL USE



360° CHAPS ALL-ROUND LEG PROTECTION

Reinforcements: 65 % polyester, 35 % cotton; Outer fabric and lining: 100 % polyester



For occasional chainsaw use or where there are multiple users. Ventilation material on the back of the thighs, zip that closes at the top, and smooth lining to make the chaps quick to put on and close. In anthracite.

Cut protection class 1, design C (EN ISO 11393)

L-XXL, 100 cm¹ XS-M, 90 cm^① Sizes / length Sizes / length Order number 0088 508 0100 Order number 0088 508 0101

CHAPS 270°

Cut protection class 1

design B, EN ISO 11393)

NEW - FUNCTION MS KIT



FUNCTION SLIM SAFETY GLASSES





TIMBERSPORTS® EDITION **EAR PROTECTORS**

Basic equipment³ for simple domestic chainsaw work, e.g. cutting firewood. Easily pulls over any trousers with no need to remove shoes. One size fits all - ideal for multiple users in one household. See leaflet for boot

0000 885 9000





360° PROTECT MS ALL-ROUND LEG PROTECTION

Reinforcements: 85 % polyester, 15 % cotton Outer fabric and lining: 100% polyester

For occasional chainsaw use or where there are multiple users. Ventilation material on the back of the thigh, zip that closes at the top and smooth lining to make the chaps quick to put on and close, preformed knees for more comfortable wear. High-visibility orange.

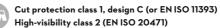
ALSO IDEAL FOR GARDENING



X-CLIMB **CLIMBING TROUSERS**

Outer fabric: 89 % polyester, 11 % elastane Lining: 100 % polyester

Hard-wearing climbing trousers without cut protection. Peat colour, highly elastic and breathable, waterproof at the knee, thorn- and water-protected lower leg area, dirt-resistant, ventilation openings with zips at the back, kidney protection, hooks to attach to shoelaces, closable pockets, reflective details.



XS - M, 90 cm^① Size, length

Order number

0088 508 0000

Size, length Order number

L - XXL, 100 cm¹ 0088 508 0001

Sizes Order number

XS -XXL 0088 494 00..



PROTECT MS ARM GUARD

100% polyester

All-round arm protection for working with chainsaws. High-visibility orange. Very comfortable to wear, breathable due to inserts made from special ventilation material. Comfortable waistband, integrated thumbhole for a more secure fit. Delivery unit: 1 pair.

Cut protection class 1 (based on EN ISO 11393)^② Order number 0088 544 0010



FS BRACES

82 % polyester, 18 % elastodiene (natural rubber), loops and back section: leather

Elasticated braces with elasticated Velcro, prevents chafing from the harness, suitable for all sizes. Orange.

110 cm Lenath Width 5 cm Order number 0000 884 1593

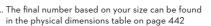


FS LEG PROTECTION

65% polyester, 35% cotton

Black. Breathable shin and knee protection. To protect against whirledup particles during extreme work with clearing saws. For insertion into the interior leg pocket.

50 cm Order number 0000 885 1801



- ① Measured from waistband to trouser hem
- \odot Fulfils the basic health and safety requirements in accordance with Regulation (EU) 2016 / 425
- 3 Depending on the intended purpose, additional personal protective equipment may be needed

















		Order number	Sizes (99 = made-to-measure)	Colour	Cut protection design / cut protection class	Number of layers	۱	Approx. weight (kg) for size M Cut protection developed	exclusively for STIHL Elastic waistband	Ventilation openings / ventilat zips / special ventilation mate	Buttons for braces $^{\odot}$ / loops f	Slim fit /regular fit	Elastic outer fabric / elastic inserts / inserts made of ProE	Durability of outer fabric	Resistance to dirt and water	Breathability	Low temperature protection	UV protection factor EN 1375 UV standard 801	Quality mark [©]	Materia	
FUNCTION SERIES							_				,										
	FUNCTION UNIVERSAL JACKET	0088 335 07	S – XXL	• • •				0.6		-/-/•	-/-	_								Anthracite, high-visibility orange:	
	FUNCTION UNIVERSAL TROUSERS	0088 342 15	XS - 3XL, S-6 - XL-6, M+6 - XL+6	• • •	A/1	9		1.25	•	-/-/•	•/-	-/•	•/-/-	++	-	++	+	-/60	k.f	100 % polyester Black: 65 % polyester, 35 % cotton Lining: 100 % polyester	
	FUNCTION UNIVERSAL OVERALLS	0088 388 06	XS - 3XL, S-6 - XXL-6	• • •	A/1	9		1.3	- •	-/-/•	-/-										
	FUNCTION ERGO JACKET	0088 335 06	XS - XXL	• • •	-	-		0.7		-/-/•	-/-										
	FUNCTION ERGO TROUSERS	0088 342 10	XS - 3XL, M-6 - XL-6, M+6 - XL+6, 99	• • •	A/1	8		1.4	• •	-/•/-	•/-	-/•	• -/•/- ++		-	++	+	-/60	e f	Outer fabric: 65 % polyester, 35 % cotton High-visibility orange: 70 % polyester, 30 % cotton	
	FUNCTION ERGO OVERALLS	0088 388 04	S - 3XL, M-6 - XL-6,	• • •	A/1	8		1.5		-/•/-	-/-	-								Lining: 100 % polyester	
DYNAMIC SERIES			M+6 - XL + 6, 99				-			, ,	,										
	DYNAMIC VENT JACKET	0088 335 05	XS - XXL	•••	-	-		0.6		•/-/-	-/-	/•	-/•/-	++		+++	_	-/40	♣)∑t	Outer fabric 1: 100 % polyester High-visibility orange: 70 % polyester, 30 % cotton	
	DYNAMIC VENT TROUSERS	0088 342 22	XS - XXL, M-6 - XL-6, 99	•••	A/1	7		1.1	•	-/•/-	•/-	, -	, ,					7 % Outer fabric 2: 93 % polyamic 7 % polyurethane Lining: 100 % polyester			
	DYNAMIC JACKET	0088 335 09	XS - 3XL, 99	• •	-			0.7		-/•/-	-/-	_									
<u> </u>	DYNAMIC TROUSERS	0088 342 24	S – XXL	• •	A/1	7		1.4	•	-/•/-	•/-	_								Outer fabric 1:50 % polyamide, 50 % cotton High-visibility orange: 70 % polyester,	
		0088 342 17	XS - 3XL	• •	A/2	8		1.5	- •	-/-/-	•/-	-/•	-/•/-	+++	++	++	++	-/80	⊕ f	30 % cotton Outer fabric 2: 93 % polyamide, 7 % polyurethane Lining: 100 % polyester	
	DYNAMIC OVERALLS	0088 388 11	XS - 3XL, M-6 - XL-6, M+6 - XL+6, 99	• •	A/1	7		1.5		-/-/-	•/-										
		0088 388 10	S - 3XL, 99	• •	C/1	9		1.9		-/-/-	•/-										
ADVANCE SERIES	ADVANCE X-YENT JACKET	0088 335 10	S - XXL	• •	-	-	•	0.45		-/-/•	-/-	•/-	•/-/-	++	+	+++	-	40+/-	♣ k√f	ADVANCE X-YENT Outer fabric: 100 % polyester	
	ADVANCE V CHELL HOVETC	0088 335 12	XS - XXL	• •							,	,	, ,					10 /	⊕ k∴f	ADYANCE X-SHELL Outer fabric: 100 % polyester	
	ADVANCE X-SHELL JACKETS	0088 335 11	S – XXL	• •	-	-		0.7		-/-/-	-/-	•/-	•/-/-	+++	+++	++	+++	40+/-	(Isi) kf	Membrane: polyurethane	
	ADVANCE X-LIGHT TROUSERS	0088 342 14	S - 3XL, S-6 - XL-6, 99	•	A/1	6		0.99	•	-/-/•	•/-	•/-	•/-/•②	+	++	+++	-	40+/-	♣	ADVANCE X-LIGHT Outer fabric: 75 % polyester 20 % polyamide, 5 % polyurethane	
	ADVANCE X-LIGHT OVERALLS	0088 388 05	S - 3XL, 99	•	A/1	6		1.2	•	-/-/•	-/-	•/-	•/-/•②	+	++	+++	-	40+/-	€ f	Lining: 100 % polyester ADVANCE X-FLEX	
	ADVANCE X-FLEX TROUSERS	0088 342 12	XS - 3XL, S-6 - XL-6, 99	• •	A/1	6		1.3	•	-/•/-	•/-	•/-	•/-/•②	+++	+++	+++	-	40+/-	≜ k√f	Outer fabric: 89 % polyester, 11 % elastane Lining: 100 % polyester	
	ADVANCE X-TREEm JACKET	0088 335 08	XS - XXL	• •	-	-		0.65		-/•/-	-/-	- •/-	•/-/•	++	+++	+++	+	40+/-		ADVANCE X-TREEm Outer fabric: 80 % polyester, 15 % polyamide,	
	ADVANCE X-TREE TROUSERS m	0088 342 16	XS - 3XL, 99	• •	A/1	6		1.2	•	-/•/-	-/•	-/•		, k		PWT	4 % elastane, 1 % ceramic Lining: 66 % polypropylene, 34 % polyester				
Available + Good Not available ++ Very good +++ Excellent	The final number based on your size can be in the physical dimensions table on page 4-	42 ② Only ir	use braces with clips for mod the crotch planation of quality marks, see		tons																



Not available

⁺⁺ Very good +++ Excellent in the physical dimensions table on page 442

³ For explanation of quality marks, see page 491

WORK **CLOTHING FOR WEARING WHEN USING POWER TOOLS**

- For optimum protection when maintaining green areas
- Great user comfort
- High-quality design packed with extra features





PROTECT FS CLEARING SAW PROTECTIVE TROUSERS

Outer fabric: 65 % polyester, 35 % cotton, Lining: 100% polyester

With breathable impact protection. Green, long ventilation openings at the rear, loops for FS braces, many practical pockets. Also available in high-visibility orange. See Protect FS, high-visibility orange on page 437.

XS - 3XL 0088 458 00.. Order number

COMBINES VERY WELL WITH THE ADVANCE X-SHELL PEAT JACKET



X-CLIMB CLIMBING TROUSERS

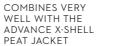
Outer fabric: 89 % polyester, 11 % elastane Lining: 100% polyester

Hard-wearing climbing trousers without cut protection. Peat colour, highly elastic and breathable, waterproof at the knee, thorn- and water-protected lower leg area, dirt-resistant, ventilation openings with zips at the back, kidney protection, hooks to attach to shoelaces, closable pockets, reflective details.

XS - XXL 0088 494 00..

Compatible accessories: FS braces FS shin guard

. The final number based on your size can be found in the physical dimensions table on page 442





TRIPROTECT FS CLEARING SAW PROTECTIVE TROUSERS

Outer fabric: 65 % recycled polyester, 35 % organic cotton, Lining: 100 % polyester

Triple-function trousers: impact protection, and thorn and water resistance. Peat colour, excellent breathability, ventilation zips on the back of the thighs, two hip pockets with zips, back pocket and tape measure pocket on the right, thigh pocket with integrated phone pocket on the left.

XS - 3XL 0088 458 01.. Order number

Compatible accessories: FS braces FS shin guard

COMBINES VERY WELL WITH THE ADVANCE X-SHELL PEAT JACKET



MULTIPROTECT HS PROTECTIVE TROUSERS FOR HEDGE TRIMMING

Outer fabric: 65% polyester, 35% cotton, Lining: 100 % polyester

Ideal for hedge trimming work. Peat, stretch material ensures superb freedom of movement, waterproof knee and hem areas, washed-out effect outer fabric, long ventilation zips on the back, trouser legs can be zipped off to 3/4-length trousers, kidney protection. When combined with HS 2-in-1 leg protection (inserted), the trousers also offer highly effective protection against cutting and pinching injuries from hedge trimmers.

XS - 3XL 0088 459 01..

Compatible accessories: FS braces HS 2-in-1 leg protection FS shin guard



FS BRACES

82% polyester, 18% elastodiene (natural rubber), loops and back section: leather

Orange, elasticated braces with elasticated Velcro, prevents chafing from the harness, suitable for all sizes.

Order number Lenath 110 cm 0000 884 1593



FS LEG PROTECTION

65% polyester, 35% cotton

Black. Breathable shin and knee protection. To protect against whirledup particles during extreme work with clearing saws. For insertion into the interior leg pocket.

Order number 0000 885 1801



HS 2-IN-1 LEG PROTECTION

100 % polyester

Black. Highly effective protection against cutting and pinching injuries from hedge trimmers. Must only be used in conjunction with MultiProtect HS protective trousers for hedge trimming.

Length Order number 0000 885 2200





BRACES

 $82\,\%$ polyester, $18\,\%$ elastodiene (natural rubber), loops and back section:

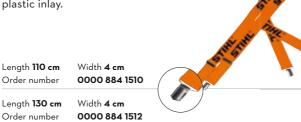
Orange. With buttons.



Length 120 cm Width 4 cm

82% polyester, 18% elastodiene (natural rubber)

Orange. With metal clips with plastic inlay.



82% polyester, 18% elastodiene (natural rubber), loops: leather

Black. With buttons.



Length 110 cm Width 5 cm Order number 0000 884 1579

82% polyester, 18% elastodiene (natural rubber)

Black. With metal clips without plastic inlay, for an even better



Length 130 cm Width 5 cm Order number

0000 884 1576

. The final number based on your size can be found in the physical dimensions table on page 442

HIGH-VISIBILITY CLOTHING

- High-visibility cut protection jackets for chainsaw work above belt height
- High-visibility clothing for good visibility when working on roads or train tracks, or in poor weather conditions
- High-visibility clothing for optimal protection in any weather
- High-visibility clothing for working with clearing saws or chainsaws



PERFECTLY SUITED TO SUMMER USE



VENT HIGH-VISIBILITY JACKET

Outer fabric: 100 % polyester

Lightweight, elastic and breathable high-visibility jacket for summer temperatures and intense physical activity. Highvisibility orange made of Mag Cool functional material, black with light thorn and abrasion protection, two breast pockets, elasticated waist for a good fit, reflective strips for good visibility.

High-visibility class 2 (EN ISO 20471) XS-3XL 0088 326 01..



PROTECT FS CLEARING SAW AND **HIGH-VISIBILITY TROUSERS**

Outer fabric: 70 % polyester, 30 % cotton, Lining: 100 % polyester



For working on train tracks and streets. High-visibility orange, hard-wearing outer fabric, breathable impact protection, reflective strips and long ventilation openings at the rear, loops for FS braces. The FS additional leg protection for extreme work conditions can be inserted inside the leg pockets.

Trousers, high-visibility class 2 (EN ISO 20471)

XS - XXL 0088 534 00.. Order number

Compatible accessories: FS braces FS leg protection

(Page 408-409)







PROTECT MS CUT PROTECTION AND HIGH-VISIBILITY JACKET

Outer fabric and lining: 100 % polyester







Lightweight and breathable protective jacket with good freedom of movement. Colour: high-visibility orange, high-visibility yellow, and black. Thorn-protected areas on the elbows and shoulders. Ventilation material on the arms. Two chest pockets with zip closure, outlet opening for harness on the back with breathable ADVANCE cut protection in the chest, shoulder, arm and stomach area.



Cut protection class 1, design B (or EN ISO 11393) High-visibility class 2 (EN ISO 20471)

XS-3XI

0088 326 04..^①

IDEAL FOR OCCASIONAL USE



360° PROTECT MS ALL-ROUND LEG PROTECTION

Reinforcements: 85 % polyester, 15 % cotton, Outer fabric and lining: 100 % polyester





For occasional chainsaw use or where there are multiple users. Ventilation material on the back of the thigh, zip that closes at the top and smooth lining to make the chaps quick to put on and close, preformed knees for more comfortable wear. High-visibility orange.



Cut protection class 1, design C (or EN ISO 11393) High-visibility class 2 (EN ISO 20471)

XS - M, 90 cm² Size, length Order number **0088 508 0000** Order number

L - XXL, 100 cm $^{\odot}$ 0088 508 0001



PROTECT MS CUT PROTECTION AND HIGH-VISIBILITY TROUSERS

Outer fabric and lining: 100 % polyester, Robust material: 65% polyester and 35% cotton





Sturdy protective trousers made from a functional fabric blend. Colour: high-visibility orange, high-visibility yellow, and black. Ventilation material on the back of the thigh, sturdy material at the knee and lower leg. Two side pockets, one back pocket, one tape measure pocket, kidney protection, buttonable bib with bib pocket and cut high at the rear to protect against hypothermia.



Trousers, cut protection class 1, design A (EN ISO 11393) high-visibility class 2 (EN ISO 20471)

S-3XL. S-6-XL-6. S+6-XL+6 0088 399 01..^①

COMPATIBLE ACCESSORIES: BIB

Outer fabric and lining: 100 % polyester

Buttonable bib with chest pocket and pulled-up kidney protection for Protect MS trousers. Colour: high-visibility orange, high-visibility yellow, and black.



Order number

0088 522 0010









- .. The final number based on your size can be found in the physical dimensions table on page 442
- ① Also available made-to-measure, order number: ..99
- ② Measured from waistband to trouser hem
- 3 For explanation of quality marks, see page 491

WEATHERPROOF CLOTHING AND FUNCTIONAL CLOTHING

- Breathable, functional clothing, ideal for physically demanding work
- Protection against rain, wind and snow
- Wicks moisture from the inside to the outside

3 3

RAINTEC WEATHERPROOF CLOTHING



With welded seams and water-repellent zips. Black and high-visibility orange, reflective piping, EN 343 class 3 for breathability: RET \leq 25 m² PA/W, water column: ≥ 1,325 mm.



Jacket Outer fabric: 75 % polyester, 25% polyurethane, membrane: 100 % polyurethane, lining: 100 % polyester

Long ventilation openings under the arms, large areas of high-visibility orange, large, reflective STIHL logo on the back, adjustable soft-shell collar, foldaway hood with brim.

S-XXL Order number 0088 554 01..



Trousers Outer fabric: 70 % polyester, 30 % polyamide, membrane: 100% polyurethane

Ventilation zips on the thighs, side zip makes the trousers easier to put on, ventilation openings at the hip provide access to work trousers, proven thorn-resistance with ACTION ARCTIC material in vulnerable areas, practical thigh pocket.

S-XXL Order number 0088 352 00..

DUROFLEX WEATHERPROOF JACKET





Made from waterproof, elastic and durable material. High-visibility orange. Predominantly in high-visibility orange. Water column: ≥ 2,000 mm.



Outer fabric: 100% polyester, coating: 100% polyurethane

Breathable due to ventilation openings on the sleeve, as well as on the front and rear sections. Hood that can be stored in the collar.

S-XXL Order number 0088 554 02..



DYNAMIC FLEECE JACKET

Outer fabric: 97 % polyester, 3 % polyamide



Soft, high-stretch microfleece jacket. High-visibility orange with black, breathable and quick-drying, perfect as an intermediate layer, light thorn and abrasion protection, breast pocket with zip, thumb loops, reflective chainsaw motif.

S-XXL 0088 353 00..



DYNAMIC MAG COOL **FUNCTIONAL T-SHIRT**

Outer fabric: 100 % polyester



With chainsaw graphic print. Extremely functional, wicks moisture away from the body, breathable, quick-drying, odour-neutral.

Black, graphic in silver

S-XXL 0088 302 00.. Order number

M.f High-visibility orange, graphic in black S-XXL 0088 302 01..



ADVANCE FUNCTIONAL CLOTHING

Outer fabric: 60 % polyester, 34 % polyamide, 6 % elastane

Ideal body temperature regulation, fast-drying because moisture is drawn away from the body, seamlessly woven functional zones and anti-odour, anti-bacterial properties thanks to silver ions[©]. The close-fitting design prevents ticks from getting inside. With knitted chainsaw motif. UV protection, EN 13758-1: 50+.



Short-sleeved functional shirt



With round neck.

S-XXL Order number 0088 585 00..



Long-sleeved functional shirt



With zip closure and thumb loop.

S-XXL Order number 0000 888 60..



Functional trousers, long




Thermal functional zones on the backs of the legs and the seat.

S-XXL Order number 0000 888 59..

.. The final number based on your size can be found in the physical dimensions table on page 442

1) Biocidal product

2 For explanation of quality marks, see page 491





INTERNATIONAL NORMAL SIZES										
CHAPS 270°	Size (order number)	01	02	03	04	05				
*	Length from waist to sole in cm 1	85	90	95	100	105				
	Waist circumference in cm 3	65 - 92	70 - 102	75 - 112	81 - 124	87 - 135				
	Jeans size in inch waist/approx. length	25 - 36 / 33	27 - 40/35	29 - 44/37	31 - 49 / 39	34 - 53 / 41				

NTERNATIONAL NORMAL SIZES									
CHAPS 360°/ PROTECT MS 360°	Size (order number)	XS-M (00)	L-XXL (01)						
	Length from waist to sole in cm 1	90	100						
	Waist circumference in cm 3	75 - 120	80 - 130						
	Jeans size in inch waist / approx. length	29 - 47 / 35	31 - 51/39						



HOW TO PLACE AN ORDER

- 1. Choose your preferred item of forestry protective clothing.
- 2. Find the appropriate size using the tables. For jackets: Selection based on chest circumference or international size. For trousers: Selection based on jeans size¹ or international
- 3. Complete the order number (...) with the number corresponding to your international size:

Normal sizes

XS=..02, S=..03, M=..04, L=..05, XL=..06, XXL=..07, 3XL=..08 **Short sizes** (6 cm shorter legs)

S-6=..13, M-6=..14, L-6=..15, XL-6=..16, XXL-6=..17

Long sizes (6 cm longer legs) S+6=..23, M+6=..24, L+6=..25, XL+6=..26

4. Note: The stated measurements are body dimensions. Body dimensions differ from clothing measurements.

Women's sizes are measured based on the seat circumference and inseam or jeans length. The international sizes are based on men's sizes; women should generally select one size smaller than their usual size.

CUSTOM CLOTHING

Stand upright, with a relaxed posture. Ask a second person to measure you. You will need all the following measurements to order made-to-measure clothing. It is helpful to indicate the size you normally wear. For added precision, you should also add, e.g.: "The same as size M but with 8 cm shorter legs or a 5 cm narrower waist circumference."

Prices and terms of delivery for custom sizes are available from your STIHL dealer.

- 1 Height from top of head to sole of foot
- 2 Chest circumference measured horizontally around the body at the widest point of the chest
- 3 Waist circumference

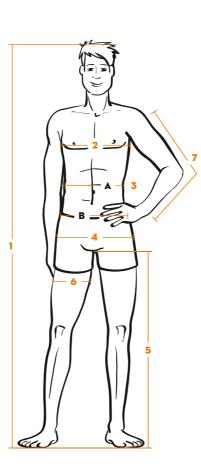
measured without pulling the tape tight A For overalls and jackets: stomach

- circumference (at navel)
- **B** For trousers and chaps: waistband circumference (at trouser waist)
- 4 Seat circumference

at the widest point of the seat

- 5 Inseam measured from the crotch to the ground
- 6 Thigh circumference at the widest point of the thigh
- **7** Arm length from the shoulder edge to the knuckle via the elbow, measured with the arm bent

Jacket length from the collar seam to the hem (measured from a well-fitting jacket)





Protective clothing Size (order number)	XS (02)	s (03)	м (04)	L (05)	XL (06)	XXL (07)	3XL (08)
Functional clothing Size (order number)	XS (44)	S (48)	м (52)	L (56)	XL (60)	XXL (64)	3XL (68)
Body height in cm 1	170 - 176	172 - 178	174 - 180	176 - 182	178 - 184	180 - 186	182 - 188
Chest circumference in cm 2	76 - 84	84 - 92	92 - 100	100 - 108	108 - 116	116 - 124	124 - 132
Waist circumference in cm 3	62 - 70	70 - 78	78 - 86	86 - 96	96 - 106	106 - 116	116 - 126
Seat circumference in cm 4	76 - 82	82 - 88	88 - 104	104 - 110	110 - 116	116 - 122	122 - 128
Inseam in cm 5	79	80	81	82	83	84	85
Jeans size in inch waist/length	25 - 28/31	28 - 31/31.5	31 - 34/32	34 - 38 / 32.5	38 - 42/33	42 - 46 / 33.5	46 - 50 / 34
INTERNATIONAL SHOR	T SIZES						
Protective clothing Size (order number)		S-6 (13)	м-6 (14)	L-6 (15)	XL-6 (16)	XXL-6 (17)	
Body height in cm 1		166 - 170	168 - 174	170 - 176	172 - 178	174 - 180	
Chest circumference in cm 2		84 - 92	92 - 100	100 - 108	108 - 116	116 - 124	
Waist circumference in cm 3		74 - 82	82 - 90	90 - 100	100 - 110	110 - 120	
Seat circumference in cm 4		82 - 88	88 - 104	104 - 110	110 - 116	116 - 122	
Inseam in cm 5		74	75	76	77	78	
Jeans size in inch waist / length		29 - 32 / 29	32 - 35 / 29.5	35 - 39 / 30	39 - 43 / 30.5	43 - 47 / 31	
Protective clothing Size (Order Number)	SIZES	S+6 (23)	M+6 (24)	L+6 (25)	XL+6 (26)		
Body height in cm 1		178 - 184	180 - 186	182 - 188	184 - 190		
Chest circumference in cm 2		84 - 92	92 - 100	100 - 108	108 - 116		
Waist circumference in cm 3		68 - 76	76 - 84	84 - 94	94 - 104		
Seat circumference in cm 4		80 - 86	86 - 102	102 - 108	108 - 114		
Inseam in cm 5		86	87	88	89		
Jeans size in inch waist / length		27 - 30 / 34	30 - 33 / 34.5	33 - 37 / 35	37 - 41 / 35.5		

SAFETY BOOTS WITHOUT CUT PROTECTION

- For a sturdy grip and great protection with non-slip-tread sole and steel toe cap
- For working outdoors or in the workshop
- Very comfortable and protects against injury





WORKER S2 MID-HEIGHT SAFETY SHOES

High-quality, ultra-breathable nubuck leather upper and textile lining. Very comfortable to wear thanks to padded bootlegs, cushioned PU midsole and ergonomic, replaceable insole, low weight. All-around reflective materials in orange. Non-slip, self-cleaning, oil- and fuel-resistant treaded soles in accordance with EN ISO 20345 S2.

39-48 0088 530 02..



WORKER S3 LACED SAFETY BOOTS


High-quality, ultra-breathable nubuck leather upper and textile lining. Very comfortable to wear thanks to padded bootlegs, cushioned PU midsole and plush, replaceable insole, protection against perforation and low weight. All-around reflective materials in orange and self-cleaning, oil- and fuel-resistant treaded soles in accordance with EN ISO 20345 S3.

39-48 0088 489 01..

The final digits (..) of the order number used constitute binding size information in your order: 36/37/38/39/40/41/42/43/44/45/46/47/48/49/50

CHAINSAW BOOTS WITH CUT PROTECTION

- For the right protection when using a chainsaw
- With a steel toe cap and cut protection padding
- So you get a good grip on the floor and are firm on your feet





FUNCTION LEATHER CHAINSAW BOOTS



Outer material made of water-resistant cowskin leather. Very comfortable thanks to breathable textile lining with padded bootlegs, durable lacing section with deep lacing hooks, excellent protection against wear and abrasions, cushioning PU midsole, excellent grip thanks to the non-slip tread design of the soles.

Order number 0088 532 04..



ONLY WHILE STOCKS LAST!

DYNAMIC RANGER LEATHER CHAINSAW BOOTS



Outer material made of high-quality, water-resistant cowskin leather. Superb flexing comfort, breathable textile lining with padded boot legs, excellent protection against wear and abrasions, durable lacing section, cushioning PU midsole, excellent grip thanks to the non-slip treaded soles.

36-50 0088 532 05..































DYNAMIC S3 LEATHER CHAINSAW BOOTS



Un_{ty} ① Outer material made of high-quality, especially water-resistant and sustainably tanned nubuck leather. All-purpose - including on construction sites, as a result of S3 protection against perforation Highly breathable lining for good moisture-wicking, padded boot legs, durable lacing section with deep lacing hooks, easy-threading eyelets, removable ergonomic insoles, steel midsole to protect against perforation, excellent protection against wear and abrasion, cushioning PU midsole, excellent grip thanks to the non-slip tread design of the soles.

38-48 0088 532 01.. Order number



ADVANCE GTX CHAINSAW TREKKING BOOTS



Outer material of exceptionally water-resistant, high-quality suede from mountain cattle, for professional chainsaw jobs on hillsides and for tree maintenance. Durable lacing section with deep lacing hooks, easy-threading eyelets, waterproof and especially breathable GORE-TEX® membrane. Highquality, particularly absorbent, ergonomic removable insoles, additional water and wear protection provided by high-rise rubber edge, cushioning PU midsole, excellent grip thanks to the special non-slip-tread soles.

37-49 0088 532 03..



ONLY WHILE STOCKS LAST!


DYNAMIC GTX LEATHER CHAINSAW BOOTS



Outer material of water-resistant leather, combined with waterproof and breathable GORE-TEX® Extended Comfort membrane. Very comfortable to wear due to soft ergonomic insole, easy-threading lace eyelets, protection against wear and abrasions, excellent grip thanks to non-slip tread design of the soles, reflective strips for enhanced safety.

0088 532 02. Order number

GORETE THE TOTAL THE TOTAL





FUNCTION RUBBER CHAINSAW BOOTS



Handmade chainsaw rubber boots made from natural rubber. Self-cleaning, non-slip rubber lug soles. Adjustable textile shaft collar with drawstring, also suitable for larger calves, lightweight due to low leg height, treaded mid-sole, excellent grip thanks to the non-slip tread design of the soles.

SAFETY BOOTS WITHOUT CUT PROTECTION

39 - 47 0088 493 01..



SPECIAL **RUBBER CHAINSAW BOOTS**





Handmade chainsaw rubber boots made from natural rubber. Self-cleaning, non-slip rubber lug soles. Rubber boots with a laced shaft, reflective strips, treaded mid-sole, excellent grip thanks to the non-slip tread design of the soles.

Sizes	36-50
Order number	0088 493 00

0088 530 02..

0088 493 00..

•/-/S2 1.0

LACED SAFETY BOOT WORKER S3	0088 489 01	-	•/-/S3	1.3	-	-	-	•	•	•	•	•	-	-	-	-
CHAINSAW BOOTS WITH CUT	PROTECTION															
FUNCTION LEATHER CHAINSAW BOOTS	0088 532 04	20	•/•/S2	1.9	1	•	-	•	•	•	-	•	•	-	-	•
DYNAMIC RANGER LEATHER CHAINSAW BOOTS	0088 532 05	20	•/•/S2	1.9	1	•	-	•	•	•	-	•	•	-	-	•
DYNAMIC S3 LEATHER CHAINSAW BOOTS	0088 532 01	20	•/•/S3	2.0	1	•	-	•	•	•	•	•	•	-	-	•
DYNAMIC GTX LEATHER CHAINSAW BOOTS	0088 532 02	20	•/•/S2	2.2	1	•	•	•	•	•	-	•	•	-	-	•
ADVANCE GTX CHAINSAW TREKKING BOOTS	0088 532 03	20	•/•/S2	2.5	2	•	•	•	•	•	-	•	•	-	•	•
FUNCTION RUBBER CHAINSAW BOOTS	0088 493 01	32	•/•/S2	2.9	1	-	•	•	-	•	-	•	-	•	-	-

• Fitted as standard Not available

SPECIAL RUBBER

CHAINSAW BOOTS

WORKER S2

MID-HEIGHT SAFETY SHOES

Only while stocks last!

EAR PROTECTION

FACE, EAR AND **HEAD PROTECTION,** SAFETY GLASSES, **AND WORK GLOVES**

- Protects the head, ears and face from engine noise, wood chips and pebbles
- Individually-adjustable combined face and ear protection
- The appropriate ear, eye and hand protection for your individual needs

		GSS	
Ear protection (noise protection values)		SNR 34 (H: 33; M: 31; L: 28)	
Features and equipment	EAR PLUGS	Made from cone-shaped polyurethane foam with very good noise protection Soft material for comfortable wear Two pairs in the Multibox	EAR PROTECTORS
Bluetooth®		-	ш
Order number		0000 886 0411	





ALL STIHL EAR PROTECTORS FULFIL THE SAFETY REQUIREMENTS DEFINED IN EN 352.

ADVANCE PROCOM

SMART, EFFICIENT, COMFORTABLE COMMUNICATION

ADVANCE ProCOM acts as both ear protection and an innovative communications solution, specifically tailored to needs in forestry and tree maintenance. Its technology allows up to 16 people to be connected within a network, so users can stay in direct contact across distances of up to 600 m. Each headset also acts as a signal repeater, meaning that wider areas can be covered by larger teams. Efficient sound insulation in which machine sounds are actively dampened by filtering, as well as very good voice quality enable concentrated work as well as clear, comfortable communication even in loud environments. Smartphone functions can be used via Bluetooth® connection, as well as the integration of classic radio devices into communication using the ADVANCE ProCOM.

SNR 32 (H: 35; M: 29; L: 23)^①























SERIES	FUNCTION			DYNAMIC				ADVANCE	
	FUNCTION GSS PC	FUNCTION GSS PA	FUNCTION GPA	DYNAMIC GPC	DYNAMIC GPA	DYNAMIC SOUND PC	DYNAMIC SOUND PA	ADVANCE GPC 28	ADVANCE GPA 28
Ear protection (noise protection values)	SNR 34 (H: 33; M: 31; L: 28) ^①	SNR 34 (H: 33; M: 31; L: 28) ^①	SNR 25 (H: 27; M: 22; L: 16) ^①	SNR 31 (H: 35; M: 29; L: 19) [©]	SNR 31 (H: 35; M: 29; L: 19) [©]	SNR 29 (H: 33; M: 26; L: 18) ^①	SNR 29 (H: 33; M: 26; L: 18) [©]	SNR 28 (H: 32; M: 26; L: 16) ^①	SNR 28 (H: 32; M: 26; L: 16) ^①
Certification / Standard	EN 166, EN 352	EN 1731, EN 352	EN 1731, EN 352	EN 166, EN 352	EN 1731, EN 352	EN 166, EN 352	EN 1731, EN 352	EN 166, EN 352	EN 1731, EN 352
Features and equipment	Face protection with plastic shield (polycarbonate PC) 100 % UV protection Double headband Includes four ear plugs	Face protection with nylon mesh (polyamide PA) Double headband Includes four ear plugs	Very lightweight face protection with nylon mesh (polyamide PA) Adjustable head strap Ear defenders with good noise protection	Face protection with plastic shield (polycarbonate PC) 100 % UV protection Enlarged visor with anti-fog coating Additional forehead protection Ear defenders with good noise protection	Face protection with nylon mesh (polyamide PA) Soft padding on the head strap Enlarged visor Additional forehead protection Ear defenders with good noise protection	Face protection with plastic shield (polycarbonate PC) Ear defenders with Bluetooth® for use of smartphone functions	Face protection with nylon mesh (polyamide PA) Ear defenders with Bluetooth® for use of smartphone functions	For professional applications Face protection with plastic shield (polycarbonate PC) 100 % UV protection Visor with anti-fog coating Adjustable straps with ratchet adjustment Forehead protection with ventilation slits Circumferential holding system for maximum comfort and optimum weight distribution	For professional applications Face protection with nylon mesh (polyamide PA) Adjustable straps with ratchet adjustment Forehead protection with entilation slits Circumferential holding system for maximum comfort and optimum weight distribution
Quality mark ³	-	-	-	-	-	-	-	₽	₽
Bluetooth®	-	-	-	-	-	8	*	-	-
Order number	0000 884 0255	0000 884 0252	0000 884 0251	0000 884 0253	0000 884 0254	0000 884 0538	0000 884 0537	0000 884 0256	0000 884 0231

Not available

① When working with brushcutters, edge trimmers, clearing saws, blowers/mistblowers and cut-off saws, eye protection (EN 166-compliant safety glasses) must always be worn! ② Supports the back of the head, prevents slipping, fit can be individually adapted

③ For explanation of quality marks, see page 491













SERIES	FUNCTION		DYNAMIC		
	FUNCTION BASIC	FUNCTION UNIVERSAL	NEW DYNAMIC LIGHT	DYNAMIC ERGO	DYNAMIC X-ERGO
Helmet: head circumference (cm), interior	53 - 66, 6-point	54 - 62, 4-point	53 - 62, 4-point	52 – 61, 6-point	52 - 61, 6-point
Weight (g)	695	580	671	762	840
Ear protection (noise protection values)	SNR 27 (H: 29; M: 26; L: 19)	SNR 26 (H: 33; M: 24; L: 14)	SNR 28 (H: 32; M: 26; L: 16)	SNR 27 (H: 34; M: 25; L: 18)	SNR 30 (H: 35; M: 27; L: 20)
Face protection / light transmission	Nylon mesh, 55 %	Nylon mesh, 55 %	Nylon mesh, 55 %	Nylon mesh, 45 %	Metal mesh, 60 %
Certification / Standard	EN 352, EN 397, EN 1731				
Balance	+	+	++	++	++
Functionality	+	++	++	++	+++
Quality mark [®]	<u></u>	₽	₽	₽	₽
Bluetooth®	-	0	0	-	-

- For occasional applications and domestic use
- Enlarged visor with additional forehead protection and rain channel Sweatband made of

functional material

0000 888 0810

- For occasional applications and domestic use
- Adjustable headband • Sweatband made of synthetic leather

0000 888 0809

- For domestic and professional use
- Headband with adjustable ratchet
- Sweatband made of synthetic leather

0000 888 0825

- For domestic and • For domestic and professional use professional use Headband with
- Headband with adjustable ratchet adjustable ratchet Adjustable slits
- Adjustable slits • Sweatband made of • Sweatband made of synthetic leather functional material • Ear protection with good
 - 8080 888 0000 0000 888 0807

noise dampening

ACCESSORIES [®]					
Internal rain protection attachment	0	0	0	0	0
Integrated safety glasses	-	-		-	03
Visor extension	-	-		-	-
Chin strap	-	-	0	0	0
DYNAMIC Sound ear defenders set	-	-		-	-
Ear defender set ADVANCE ProCOM	-	0	0	-	-

Features and equipment

Order number

Optional

⁻ Not available

⁺ Normal

⁺⁺ Good +++ Very good

Only while stocks last!

① For explanation of quality marks, see page 491

You can find further information on accessories for helmet sets from page 456
 With clip attachment for DYNAMIC Light Plus safety glasses (see page 458) on helmet







ADVANCE X-VENT

53 - 64,

6-point

845

SNR 30

(H: 34; M: 27; L: 19)

Spring steel mesh,

EN 352, EN 397,

EN 1731

+++

+++

⊕ k∵f

0



ADVANCE X-CLIMB

50 - 63,

6-point

849

SNR 28

(H: 32; M: 26; L:16)

Nylon mesh,

EN 12492, EN 397,

EN 352, EN 1731

+++

⊕ k∵f

0

professional applications in

trees and on the ground

• Headband with adjustable





ADVANCE X-VENT SOUND

53 - 64,

6-point

935

SNR 27

(H: 31; M: 24; L: 18)

Spring steel mesh,

EN 352, EN 397,

EN 1731

+++

+++

⊕ k⊷f

*



NEW ADVANCE X-YENT PROCOM

53 - 64,

6-point

879

SNR 31

(H: 36; M: 29; L: 21)

Spring steel mesh,

EN 352, EN 397,

EN 1731

+++

+++

⊕ kwf

*







ADVANCE VENT

53 - 64,

861

SNR 28

ADVANCE





ADVANCE X-CLIMB ME

50 - 63,

6-point

844

SNR 28

(H: 32; M: 26; L:16)

Spring steel mesh,

EN 12492, EN 397,

EN 352, EN 1731

+++

+++

⊕ k√f

professional applications in

trees and on the ground

• Headband with adjustable



Ear protection (noise protection values)		SNR 28 (H: 30; M: 26; L: 19)
Face protection/ light transmission		Metal mesh, 70 %
Certification / Standard		EN 352, EN 397, EN 1731
Balance		+++
Functionality		+++
Quality mark ^①		₽
Bluetooth®	SETS	0
	HELMET S	For professional application the forest Headband with adjustabiratchet and ventilation

SERIES

interior Weight (g)

Helmet: head

circumference (cm),

Features and equipment

adband with adjustable chet and ventilation openings

 Optimum weight distribution • Reflective stickers for increased safety

0000 888 0801

0

0

0

0

0

03

r professional applications • For professional applications • Universal climbing helmet for • Universal climbing helmet for in the forest

• Headband with adjustable ratchet and ventilation • Reflective stickers for

0000 888 0802

0

0

0

0

0

03

openinas increased safety

• Chinstrap with magnetic closure

increased safety

ratchet and ventilation

• Reflective stickers for

0000 888 0812

0

•

0

ratchet and ventilation openinas Chinstrap with magnetic

closure • Reflective stickers for

0000 888 0814

0

•

0

increased safety

For professional

applications in the forest Headband with adjustable ratchet and ventilation

openings
• Reflective stickers for increased safety

0000 888 0806

0

0

0

0

0

• For professional applications in the forest

 Headband with adjustable ratchet and ventilation

openings
• Reflective stickers for increased safety

0000 888 0813	뿦	0000 889 9045
0		0
0		-
0		-
0		•
0		0@
•		0

Chin strap

ADVANCE ProCOM

Visor extension

Integrated safety glasses

Order number

attachment

ACCESSORIES^② Internal rain protection

DYNAMIC Sound ear defenders set Ear defender set





 Fitted as standard Optional - Not available

+ Normal ++ Good +++ Very good ① For explanation of quality marks, see page 491

³ ProCOM ear defender set must be mounted on existing helmet attachment. (The helmet adapters included with the ear defender set are only suitable for FUNCTION Universal, ADVANCE X-Climb & ME helmets as a direct "plug & play" option)

① The adapter for the DYNAMIC Sound ear defender set (0000 889 8013) is required for use with the Helmet ADVANCE X-Climb (without visor or ear protection), see page 457



ACCESSORIES FOR HELMET SETS

DYNAMIC SOUND EAR DEFENDERS SET

Smartphone functions such as making phone calls and listening to music can be used by means of a Bluetooth® connection. The adapter for the DYNAMIC Sound ear defender set is required for use with the Helmet ADVANCE X-Climb (without visor or ear protection).

EN 352, SNR 27 (H: 31; M: 24; L: 18)

For ADVANCE Vent, X-Vent and X-Vent ProCOM helmet sets and Helm X-Climb helmet (without visor or ear protection)

Order number 0000 889 9043



ADVANCE PROCOM EAR DEFENDERS SET

ADVANCE ProCOM acts as both ear protection and an innovative communications solution, specifically tailored to needs in forestry and tree maintenance. Its technology allows up to 16 people to be connected within a network, so users can stay in direct contact across distances of up to 600 m. Each headset also acts as a signal repeater, meaning that wider areas can be covered by larger teams. Efficient sound insulation in which machine sounds are actively dampened by filtering, as well as very good voice quality enable concentrated work as well as clear, comfortable communication even in loud environments. Smartphone functions can be used via Bluetooth® connection, as well as the integration of classic radio devices into communication using the ADVANCE ProCOM. The integrated FM radio also provides entertainment as you work.

EN 352, SNR 31 (H: 36; M: 29; L: 21)

For FUNCTION Universal helmet set, helmet DYNAMIC light as well as all helmets in the ADVANCE series

Order number

0000 889 8011

→ ADVANCE X-Vent ProCOM helmet set see from page 453





INTERNAL RAIN PROTECTION ATTACHMENT

Reliably prevents the ingress of rain, snow or small pieces of dirt from above.

For the FUNCTION Basic helmet set Order number 0000 889 8004

For FUNCTION Universal, DYNAMIC Light and ADVANCE X-Climb helmet sets

Order number 0000 884 0435

For DYNAMIC series helmet sets Order number 0000 889 8009

For ADVANCE Vent, X-Vent, X-Vent Sound and X-Vent ProCOM helmet sets

Order number 0000 889 8006



INTEGRATED SAFETY GLASSES

Safety glasses without temples for direct integration into a helmet using a holder. Can be pushed up underneath the helmet shell if required.

For ADVANCE Vent, X-Vent, X-Vent Sound and X-Vent ProCOM helmet sets

Order number 0000 894 9402



ADAPTER FOR DYNAMIC SOUND EAR DEFENDERS SET

For fitting Dynamic Sound ear defenders to the ADVANCE X-CLIMB helmet (without visor or ear protection).

Order number 0000 889 8013



VISOR EXTENSION

To protect the throat area against pieces of flying debris, e.g. wood chips.

For ADVANCE series helmet sets Order number 0000 889 8008



For fastening the helmet set securely on the head. Prevents helmet slippage when bending down or working in areas of dense growth.

For FUNCTION Universal and DYNAMIC Light helmet sets

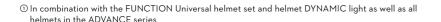
0000 884 0133 Order number

For ADVANCE Vent and X-Vent helmet sets Order number 0000 889 8007









PERSONAL PROTECTIVE EQUIPMENT PERSONAL PROTECTIVE EQUIPMENT 459

SAFETY GLASSES





SERIES	FUNCTION	FUNCTION			DYNAMIC								
		FUNCTION LIGHT		FUNCTI	ON SLIM			DYNAMIC	CONTRAST			YNAMIC LIGHT PLU	S
Glass colour	•		\circ	•	0		•	•		\circ	•		\circ
Application	High contrast enhancement	ldeal in bright sunlight	Ideal in low-light situations	ldeal in bright sunlight	Ideal in low-light situations		Very high contrast enhancement	High contrast enhancement	ldeal in bright sunlight	Ideal in low-light situations	Very high contrast enhancement	ldeal in bright sunlight	Ideal in low-light situations
Certification / Standard	EN 166, EN 170	EN 166, EN 172	EN 166, EN 170	EN 166, EN 172	EN 166, EN 170		EN 166, EN 170	EN 166, EN 170	EN 166, EN 172	EN 166, EN 170	EN 166, EN 170	EN 166, EN 172	EN 166, EN 170
Ballistic protection class		F (45 m/s)		F (45	m/s)			F (45	5 m/s)			F (45 m/s)	
Side protection		•		•	•		•				•		
Scratch-resistant		•		•	•		•				•		
Non-fogging		-		-				•	•			•	
100% UV protection		•		•				•	•		•		
Order number	0000 884 0360	0000 884 0362	0000 884 0361	0000 884 0378	0000 884 0377		0000 884 0363	0000 884 0364	0000 884 0365	0000 884 0366	0000 884 0372	0000 884 0371	0000 884 0370









SERIES	ADVANCE			_	TIMBERSPORTS®			SAFETY GLASSES FOR GLASSES	WEARERS
		ADVANCI	SUPER FIT		NEW	TIMBERSPORTS® EDI	TION	SUPER OTG	ULTRASONIC
Glass colour	•	•	0	•	•	0	0	0	0
Application	High contrast enhancement	Ideal in bright sunlight	Ideal in low-light situations	ldeal for use with the Laser 2-in-1. High contrast enhancement	Ideal in bright sunlight	Ideal in bright sunlight, contemporary mirror coating	Ideal in low-light situations	For general use, ideal in low-light situations	Emergency services saw, cut-off machine, ideal in low-light or dusty situations
Certification / Standard	EN 166, EN 170	EN 166, EN 172	EN 166, EN 170	EN 166, EN 170	EN 166, EN 172	EN 166, EN 172	EN 166, EN 170	EN 166, EN 170	EN 166, EN 170
Ballistic protection class		F (45 m/s)				F (45 m/s)		F (45 m/s)	B (120 m/s)
Adjustable frame/arms		-				-			•
Side protection			•			•			•
Scratch-resistant			•			•		•	•
Non-fogging			•			•		•	•
100% UV protection			•			•		•	•
Order number	0000 884 0373	0000 884 0374	0000 884 0375	0000 884 0345	0000 884 0380	0000 884 0381	0000 884 0379	0000 884 0358	0000 884 0359

TIMBERSPORTS® EDITION SAFETY GLASSES

These modern safety glasses with discreet TIMBERSPORTS® details on the temples are ideal for all work with STIHL devices and can also be used for leisure wear, e.g. when playing sports. They sit comfortably, even on damp skin, and feature anti-fog lenses and an additional lip in the forehead area to protect against dust and sweat. The glasses also come with a non-scratch coating as well as UV protection. The slim, flexible temples ensure that the glasses are comfortable to wear under ear protection. The TIMBERSPORTS® edition safety glasses are available in transparent, tinted and silver-mirrored versions, and come with an exclusive microfibre dust pouch for storage, transport and also for cleaning the lenses.



⁻ Not available



WORK GLOVES



























SERIES	FUNCTION					DYNAM	IC					ADVANCE		
	FUNCTION SENSOTOUCH	FUNCTION UNIVERSAL	DUROGRIP FUNCTION	THERMOGRIP FUNCTION	PROTECT MS FUNCTION		NAMIC DURO	DYNAMIC SENSOLIGHT	DYNAMIC VENT	DYNAMIC THERMOVENT	DYNAMIC PROTECT MS	ADVANCE DURO	ADVANCE ERGO	ADVANCE ERGO MS
Material	Knitted with nitrile dipping	Cowhide leather/ canvas back	Knit with latex dipping	Knit with latex dipping	Cowhide leather/ textile back		owskin eather	Sheepskin leather/ textile back	Synthetic leather / textile back	Goatskin leather / textile back	Cowhide leather / textile back	Cowhide leather / textile back	Goatskin leather / textile back	Cowhide leather / textile back
Certification / Standard	EN 388, EN ISO 21420	EN 388, EN ISO 21420	EN 388, EN ISO 21420	EN 388, EN ISO 21420, EN 511	EN 388, EN ISO 21420, EN ISO 11393		88, EN ISO 21420	EN 388, EN ISO 21420	EN 388, EN ISO 21420	EN 388, EN ISO 21420, EN 511	EN 388, EN ISO 21420, EN ISO 11393	EN 388, EN ISO 21420	EN 388, EN ISO 21420	EN 388, EN ISO 21420
Performance levels according to EN 388: Abrasion/cut/tear/perforation/Cut ISO	4/1/2/1/X	2/1/3/3/X	1/2/2/2/X	2/2/4/1/X	2/1/3/2/X	2/1	/3/2/X	1/1/1/2/X	2/1/2/1/X	2/1/2/2/X	3/1/2/2/X	3/1/3/3/X	2/0/2/2/X	2/1/3/1/X
Performance levels according to EN 511: Convective / contact / watertight	-	-	-	1/2/X	-		-	-	– س	1/1/X	- n	-	-	-
Fit / cut	**++	+	++	++	+	VES	++	++	++	+++	++	*+	+++	+++
Sensitivity	015 +++	+	+	Z +	+	GLO,	+	+++	++ 7	+++	5 Z ++	3FO	+++	+++
Durability	¥ +	++	+++	Ž +++	+++	ш	+++	++	-	++	+++	¥ +++	++	++
Low temperature protection	-	-	++	E	++	FCT	-	-	- 5	++	++	† †	-	-
Cuff	Elastic	Open cuff	Elastic	Elastic	Elastic	ot O	pen cuff	Elasticated, Velcro	Elasticated, Velcro	Elastic	Elastic	Elastic	Elasticated, Velcro	Elasticated, Velcro
Special features	Suitable for operating touchscreens	Long cuff	Good (wet) grip, good water protection	Good (wet) grip, good water protection	Cut protection class 0; Cut protection design A	All-rot	und leather	Lightweight, reflective strips	Suitable for operating touch- screens, light- weight, breathable	Breathable, water-repellent	Protection class 1; Cut pro- tection design A	Pulse protection	Breathable, elastic	Breathable, reflective strips
	M = 9 0088 611 1509	Universal size 0088 611 1410	S = 8 0088 611 1008	S = 8 0088 611 1208	S = 8 0088 610 0408		S = 8 611 1308	S = 8 0088 611 0808	S = 8 0088 611 1708	S = 8 0088 611 0508	S = 8 0088 610 0308	M = 9 0088 611 0609	M = 9 0088 611 0409	S = 8 0088 611 1608
	L = 10 0088 611 1510		M = 9 0088 611 1009	M = 9 0088 611 1209	M = 9 0088 610 0409		M = 9 611 1309	M = 9 0088 611 0809	M = 9 0088 611 1709	M = 9 0088 611 0509	M = 9 0088 610 0309	L = 10 0088 611 0610	L = 10 0088 611 0410	M = 9 0088 611 1609
Order number	XL = 11 0088 611 1511		L = 10 0088 611 1010	L = 10 0088 611 1210	L = 10 0088 610 0410		L = 10 611 1310	L = 10 0088 611 0810	L = 10 0088 611 1710	L = 10 0088 611 0510	L = 10 0088 610 0310	XL = 11 0088 611 0611	XL = 11 0088 611 0411	L = 10 0088 611 1610
			XL = 11 0088 611 1011	XL = 11 0088 611 1211	XL = 11 0088 610 0411		L = 11 611 1311	XL = 11 0088 611 0811	XL = 11 0088 611 1711	XL = 11 0088 611 0511	XL = 11 0088 610 0311			XL = 11 0088 611 1611
			0300 011 1011	3000 011 1211	00000100411	0000		00000110011	00000111711	33000110311	XXL = 12 0088 610 0312			XXL = 12 0088 611 1612

++ Very good +++ Excellent - Not available



Battery garden pruner with a wide range of uses. For pruning

trees and shrubs, cutting up garden waste, and building with

wood. With a 1/4"-PM3 saw chain for high cutting power and

performance. Non-slip control handle for outstanding ergo-

nomics. Tool-free chain replacement and flexible protective

hood for safe work, with charge-level indicator. The GTA 26

is available in a set or as a standalone tool.



CUT KIT 1

With the STIHL Cut Kit 1, you can proactively ensure that your STIHL GTA 26 battery garden pruner delivers a consistently high cutting performance.

Included in the set:

- $1 \times AS 2$ lithium-ion battery, 28 Wh, 10.8 V
- 1 × AL 1 standard charger
- 1 × Light guide bar, 10 cm
- 1 × 1/4"-PM3 saw chain, 10 cm
- 1 × Multioil Bio. 50 ml

1 × black / orange carry bag with eyelets for wall mounting

GTA 26 excluding battery, charger and carry bag, including Multioil Bio, 50 ml Bar length 10 cm

Order number GA01 011 6900

GTA 26 set with AS 2 and AL 1 Bar length 10 cm Order number GA01 011 6910



EXTENSION

Extends reach by 150 cm, ergonomic handle arrangement and stable guidance of the GTA 26. With integrated branch hook that can be fitted to the GTA 26 without the use of tools, made from aluminium. Weight: 1.3 kg.

For GTA 26

GTA 26

GTA 26 SET

with AS 2 + AL 1

Order number GA01 820 5000

BATTERY GARDEN PRUNER



Enables you to carry the GTA 26 on your belt for quick access to the tool when working. The adjustable leg strap secures the holster on your thigh for more comfortable wear. The additional flap holds the GTA 26 securely in the holster.



For GTA 26

Order number GA01 490 1700

77.0

77.0

GA01 011 6900

GA01 011 6910

10.8

86.0

2.9 / 2.8

86.0 2.9 / 2.8

SECATEURS

GTA 26

10.8 V • 1.2 kg^①















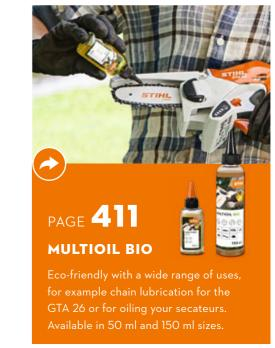


(1		
1	8		
l	ı		

1.2^①

1.45[@]

SERIES	BYPASS [®]					-				ANVIL®
	PG 10	PG 20	PG 30	FELCO F 6	FELCO F 8		FELCO F 9 (for left-handed use)	FELCO F 2	FELCO F 7	PG 25
Length (cm)	22	22	22	20	21		21	22	21	20
Weight (g)	230	240	255	210	245		245	240	290	260
Branch diameter up to (mm)	20	25	25	20	25		25	25	25	15
Viticulture [©]	+	++	+++	+++	+++		+++	++	+++	+
Orchards [®]	+	++	+++	++	+++		+++	++	+++	+++
Horticulture [®]	++	++	++	+++	++		++	++	++	+
Garden and park maintenance®	+	+++	+++	++	+++		+++	+++	+++	++
Equipment	Wire-cutting notch, single-hand closure	Wire-cutting notch, single-hand closure	Wire-cutting notch, single-hand closure, sap groove	Wire-cutting notch, single-hand closure, sap groove	Wire-cutting notch, single-hand closure, sap groove		Wire-cutting notch, single-hand closure, sap groove	Wire-cutting notch, single-hand closure, sap groove	Wire-cutting notch, single-hand closure, sap groove, revolving handle	Single-hand clasp
Quality mark [®]	-	₩.f	₩ ₩	-	-		-	-	-	₩f
Order number	0000 881 3604	0000 881 3637	0000 881 3638	0000 881 8501	0000 881 8503		0000 881 8504	0000 881 8500	0000 881 8502	0000 881 3639



suitable









⁺ Suitable ++ Very suitable +++ Extremely

① Weight excluding battery, including cutting attachment ② K-factor in accordance with Directive 2006 / 42 / EC = 2.0 dB(A)

³ K-factor in accordance with Directive 2006 / 42 / EC = 2.0 m/s²

Weight including battery and cutting attachment, but excluding charger ⑤ For explanation of symbols, see page 482

 $[\]ensuremath{\mathfrak{G}}$ For additional information on bypass and anvil cutting, see page 488

② Cutting work on vines

[®] Pruning, rejuvenating and harvesting cuts

Cutting and rejuvenating work (plants and flowers) @ Cutting and rejuvenating work (shrubs and hedges)

⁽¹⁾ For explanation of quality marks, see page 491

PRUNING SHEARS











SERIES	BYPASS ¹				ANVIL [®]	
	PB 10	PB 11	PB 20	PB 30	PB 25	PB 35
Length (cm)	60	75	80	83	80	80
Weight (g)	1,000	1,150	1,125	1,695	1,245	1,460
Branch diameter up to (mm)	35	35	42	50	40	48
Viticulture ^③	+++	+++	++	+++	-	-
Orchards ^③	+++	+++	++	+++	++	+++
Horticulture [@]	++	++	++	++	-	-
Garden and park maintenance ^⑤	++	++	++	+++	++	+++
Equipment	Full-to-cut cutting head, damper to protect the joints, holding grooves on the anvil	Full-to-cut cutting head, damper to protect the joints, holding grooves on the anvil	Full-to-cut cutting head, damper to protect the joints	Full-to-cut cutting head, damper to protect the joints, holding grooves on the anvil	Low-impact damper	Low-impact damper
Quality mark®	₽	₽	€	₽	in the second se	₽
Order number	0000 881 3669	0000 881 3670	0000 881 3664	0000 881 6500	0000 881 3653	0000 881 3665





HOLSTER

For STIHL PG 10, PG 20, PG 30 and PG 25 secateurs. Extremely hard-wearing cowhide leather, black.

0000 881 3644



PH 10 HEDGE TRIMMER

54 cm, 1,050 g. For soft to very tough hedges and shrubs. Specially coated and corrosion-resistant serrated blades with sap grooves, tool-free adjustment of the blade connection, beechwood handle, impact absorber.

Order number 0000 881 3671



3-IN-I SHARPENING TOOL

Can be used for pruning shears and secateurs, axes and hatchets, as well as blades and household shears. Ergonomic design for ease of use and a professional sharpening result.

Order number 0000 881 9801



SHARPENING STONE AND WHETSTONE

For pruning shears, secateurs and hedge trimmers as well as precision grinding of bush hooks, debarking irons and axes. Two-sided with coarse and fine grain, for use with oil or water.

0000 881 6001

+ Suitable

 $\ensuremath{\mathfrak{D}}$ For additional information on bypass and anvil cutting, see page 488

++ Very suitable ② Cutting work on vines

+++ Extremely 3 Pruning, rejuvenating and harvesting cuts suitable

4 Cutting and rejuvenating work (plants and flowers)

⑤ Cutting and rejuvenating work (shrubs and hedges)

⑤ For explanation of quality marks, see page 491



40 cm, approx. 520 g. Professional saw for use with telescopic shaft, with hard chrome-plated carbon steel edge that

stays sharp for a long time, high-performance cutting edge with clearing slots to prevent jamming. Bark cutter prevents tearing of bark, the hook keeps the saw in the cut. With cover for safe storage.

0000 881 4141

TELESCOPIC SHAFT FOR PR 40 CT



184 - 456 cm. High-strength, oval-shaped aluminium rod with clamp lever and lock for infinitely variable length adjustment. Heavy load position. Long rubber insulation on handle for a secure grip.

Order number 0000 881 4113





40 cm, approx. 400 g. High-quality pruning saw. Hard chrome-plated saw blade with clearing slots, hooks, bark blade for cutting bark.

0000 881 3672

TELESCOPIC SHAFT FOR PR 38 CT



175 - 320 cm, infinitely variable adjustment. For cutting at heights up to 5 m. Two-part, sturdy aluminium tube Ø 30 mm/27 mm. Extremely robust, easy-to-tighten clamping fixture made of steel, rubberised grips.

Order number 0000 881 6101







ADVANCE X-FLEX MODULAR HARNESS SYSTEM



Professionals in forestry or at public authorities, and those in horticulture and landscaping, can work more effectively with the ADVANCE X-Flex modular harness system. Thanks to practical pockets and holders as well as additional accessories that can be easily and quickly attached to harnesses, many helpful items and tools are always within reach.



AVAILABLE FROM SPRING 2024

ADVANCE X-FLEX HIP BELT

Padded hip harness with suspension eyelets for shoulder harness and FS harness. With an attachment bar for securing pockets and holders using the STIHL clip system. Robust clasp housing made from aluminium. Stomach padding as an accessory for even more comfortable wear.

Waist circumference Order number

0000 710 9102 78 - 127 cm 89 - 143 cm 0000 710 9103 0000 710 9104 98 - 177 cm



ADVANCE X-FLEX HARNESS

Slimline harness for carrying lighter loads and use in high temperatures. With suspension eyelets for the shoulder harness and attachment bar for securing pockets and holders using the STIHL clip system.

Waist circumference

0000 798 2400 78 - 127 cm 89 - 143 cm 0000 798 2401 0000 798 2402 98 - 177 cm



ADVANCE X-FLEX SHOULDER HARNESS

Complements the hip harness and belt for heavy loads. Very comfortable wear thanks to padding and adjustable harness length. It is easy to attach pockets and holders using the clip system. Large areas of high-visibility orange for good visibility.

Order number

0000 790 5801



ADVANCE X-FLEX POCKETS AND HOLDERS

NEW UNIVERSAL POCKET

For replacement chains, marker spray, replacement chalk, a multitool, drinks and other useful items.

0000 882 6100



Secures chalk during transport and offers great freedom of movement while marking.

Order number

0000 881 1603



MEASURING **TAPE HOLDER**

Secures the measuring tape during transport and offers great unrestricted movement while measuring.

Order number

0000 881 0702



NEW HOOKAROON

Makes it easy to suspend tools by means of a snap closure.

Order number

0000 882 6300



CALLIPER HOLDER

Good freedom of movement thanks to angled securing, even with long callipers.

0000 882 6400



RADIO POCKET

Adjustable to different radios. Radio can also be operated in the pocket.

Order number

0000 882 6600



STOMACH PADDING

Can be attached to the hip harness. For even more comfortable wear.

Order numbe



NEW SECURING CLIPS

For attachment to pockets and holders.

2 units

Order numbe

0000 740 8800

NEW SMARTPHONE POCKET

Suitable for many different smartphones. Easy removal thanks to an integrated loop.

Order number

0000 882 6700



INNOVATIVE STIHL CLIP SYSTEM

0000 490 1800

All pockets and holders in the ADVANCE X-Flex modular harness system can be easily and quickly attached to the harnesses thanks to the innovative STIHL-developed clip system, which uses metal clips. The pockets and holders come with the clips already equipped, though they can also be bought individually online. So you can even equip them to other pockets you already have, and clip them onto a harness or belt.



For two wedges of different sizes. Can each be removed independently.

Order number

0000 882 6200

HOLDER

Order number







PRUNING SAWS

For quick and precise sawing. Three-sided Japanese toothing, impulse hardened, chrome-plated steel, conical blade shape, ergonomic softgrip handle, corrosion-resistant, with holster that can be attached on either side of the belt; can be used comfortably with either the left or right hand.

With straight saw blade for all-purpose use in horticulture and landscaping.



PR 24, 24 cm saw blade, 305 g, branch Ø up to 100 mn

0000 881 8701 Order number

PR 33, 33 cm saw blade, 370 g, branch Ø up to 150 mm

Order number 0000 881 8702

With a curved saw blade for pressure-free sawing, including in tree maintenance work.



PR 27 C, 27 cm saw blade, 358 g, branch Ø up to 120 mm Order number 0000 881 8703

0000 881 8704

PR 33 C, 33 cm saw blade, 391 g, branch Ø up to 150 mm



Order number

Made from tempered anticorrosion carbon steel for very quick sawing, with smooth cut surfaces. Clustered teeth with clearing slots, curved beech handle.



PR 32 CW, 32 cm saw blade, 230 g, branch Ø up to 150 mm

0000 881 4111 Order number

PR 16 FOLDING SAW

For quick and precise sawing. Three-sided Japanese toothing, impulse hardened, chrome-plated steel, conical blade shape, ergonomic soft handle, folding saw blade, corrosion-resistant.



16 cm saw blade, 160 g, branch Ø up to 65 mm Order number 0000 881 8700



FOR FURTHER ACCESSORIES SUCH AS **SHARPENING SETS AND FILES FOR SAW** CHAINS.

SEE FROM PAGE 140

PLASTIC FELLING AND **CUTTING WEDGES**



Impact-resistant even at low temperatures. Polyamide, textured surface prevents the wedge from slipping out, in three lengths for medium and thick wood, enlarged wedge

19 cm Order number 0000 881 2212

23 cm 0000 881 2213 Order number

25 cm

0000 881 2214 Order number

ALUMINIUM FELLING AND CLEAVING WEDGES



With narrow blades to effectively penetrate wood. Three versions for small, medium and large trunk diameters, serrated edge, milled groove, smooth wedge side for easy positioning of a second wedge in the felling cut, high-quality aluminium

22 cm, 600 g 0000 881 2222 Order number

24 cm, 800 g Order number 0000 881 2223

26 cm, 1,000 g

0000 881 2224 Order number

ALUMINIUM FELLING WEDGE



With toothing for an optimum grip on the wood.

12×4 cm, 190 g 0000 881 2201 Order number

ALUMINIUM CHAINSAW WEDGE

0000 890 9200



980 a

Order number

Forged, with wood and ring.

ALUMINIUM TWISTED SPLITTING WEDGE



Highly effective splitting action due to twist. Milled groove and retaining teeth for particularly good grip on frozen wood, forged for excellent stability combined with a very low weight, round striking surface.

22 cm, 920 g

Order number 0000 881 2221

HAND HOOKAROON



For picking up and stacking firewood, small logs, and wood slices. Ash handle, German design.

35 cm, 500 g

0000 881 2800 Order number





Enables ergonomic movement that's easy on your back when tackling small tree trunks and pieces of wood. High-quality aluminium alloy with a plastic handle. Additional hook at the end of the handle ensures a good grip.

70 cm, 580 a

0000 881 2805

SWISS BUSH HOOK

Suitable for managing young growth and clearing low growth. Forged high-quality steel, with genuine leather handle.

Total length 44 cm, blade length 32 cm, 650 g Order number 0000 881 3400



FELLING LEVERS



For tipping the tree over the felling hinge in the intended direction. With a cant hook for turning logs. Made from a special steel alloy.

76 cm, approx. 1,800 g

Order number 0000 881 2701

130 cm, approx. 3,400 g Order number 0000 881 2700

FP 10 PULP HOOK



For lifting, transporting and piling up plywood. Comfort handle.



Order number 0000 881 4401

FZ 10 DRAG HOOK



For dragging logs, with a ground tip for hooking into logs more easily. High-quality, hardened steel comfort handle.



Order number 0000 881 2907

FP 20 HAND LIFTING TONGS



For moving wood, with an angled comfort handle. Hardened tips.



Opens to 20 cm Order number

0000 881 3005







	Order number	Length (cm)	Head weight (g)	Axe handle material	Quality mark [©]	Delimbing	Felling with an axe	Lighter/mid-range cleaving (kindling, 30 cm long, diameter up to 30 cm)	Mid-range/heavier cleaving work (35 cm long, Ø up to 50 cm)	Cleaving metre-length logs and heavy wood (with cleaving wedges if necessary)	Felling with a wedge
AX 6 FORESTRY HATCHET	0000 881 1969	40	600	Ash	-	+	-	+	-	-	-
AX 10 FORESTRY AXE	0000 881 1971	60	1,000	Ash	-	++	+	+	-	-	+
AX 16 S FORESTRY AXE	0000 881 1957	70	1,550 [©]	Hickory	≜ k∴f	++	++	++	+	-	+
CLEAVING AXES Optimum cleaving results with minimum effort	thanks to wedge-shape	d head									
AX 13 C CLEAVING HATCHET	0000 881 1914	50	1,250 [®]	Ash		+	-	++	-	-	+
AX 28 CS CLEAVING AXE	0000 881 2014	80	2,800 [©]	Hickory	≜ k√f	+	-	+++	+++	-	+
CLEAVING HAMMERS Forged hammerhead with reversible tip. Extra	large striking surface fo	r safer l	handling wh	en driving in a	luminiu	m and n	lastic we	odnes			
AX 30 C CLEAVING HAMMER	0000 881 2009	85	3,000	Ash	-	-	-	++	+++	+++	+-
AX 33 CS CLEAVING HAMMER	0000 881 2011	90	3,300 [©]	Hickory		-	-	++	+++	+++	++
AX 6 P FORESTRY HATCHET®	0000 881 6801	37	640	Polyamide		++	-	+	-	-	-
AX 15 P FORESTRY AXE	0000 881 6701	73	1,450	Polyamide		++	++	++	+	-	
AX 20 PC CLEAVING AXE	0000 881 6602	75	1,950	Polyamide		+	+	+++	++	-	+
	_										

+ Suitable ++ Very suitable

FOREST TAPE MEASURES



Automatically self-retracting, metal casing.

Length Order number	15 m 0000 881 0800	
Length Order number	20 m 0000 881 0804	
Length Order number	25 m 0000 881 0801	



To determine the diameter of tree trunks. Robust design, calibrated.

Measuring length 60 cm Order number 0000 881 0917



LEATHER TOOL BELT

Extremely hard-wearing and long-lasting cowhide leather with approx. thickness of 3 mm. Double prong buckle.

Width 4 cm	Length 125 cm
Colour	Order number
	0000 881 0602
	0000 881 0600

ECO MARKER SPRAYS



High-quality, frost-resistant and environmentally-friendly long-lasting marking colour with an intensive, luminous pigment and opacity. The binding agent is 100% biodegradable, enduringly visible even on damp or frozen surfaces, practically odourless and extremely effective.

Spray can, 500 ml

0000 881 7004



PRO MARKER

Marking chalk for dry and wet wood. Strong pigmentation, weather- and light-resistant, highly break-resistant.

Length 12 cm, 12 units per pack

Colour	Order number
	0000 881 1500
	0000 881 1501
	0000 881 1502
	0000 881 1503
	0000 881 1504



CHALK HOLDER



Highly visible colour. Metal chalk clamp, impact-resistant and very sturdy plastic housing (ABS), for chalks 11-12 mm in diameter. Can be used with the holster for chalk holder in the ADVANCE X-Flex modular harness system

Order number 0000 881 1602



⁺⁺⁺ Extremely suitable Not recommended

 $[\]textcircled{1}$ Includes 300 g impact protection sleeve $\ensuremath{\mathfrak{D}}$ A retrofittable replacement handle kit with impact protection sleeve is available for these hand tools contact your STIHL dealer

³ With nail puller

④ For explanation of quality marks, see page 491



SMALL PROFESSIONALS

WOODEN **CHILDREN'S WORKBENCH WITH WOODEN** TOY

FSC-certified pine and MDF, Accessories included (Wooden tools, screws, etc.)



Dimensions approx. 59,5 x 29,5 x 94 cm (L × T × H)

Order number 0421 600 0144

TOY BLOWER WITH BATTERY



Order number 0420 460 0016

TOY HELMET



Order number 0420 460 0001

TOY **BRUSHCUTTER WITH BATTERY**



Order number 0420 460 0015

CHILDREN'S **WORK GLOVES**



Black / Orange

Order number S (5 - 7 years) 0421 500 0804 M (7 - 10 years) 0421 500 0805 L (ab 10 years) 0421 500 0806

TOY HIGH-PRESSURE CLEANER WITH BATTERY



Order number 0421 600 0145

GARDENING SET »KIDS«

Varnished pine, coated metal

TOY CHAINSAW WITH BATTERIES



Order number 0421 600 0053

approx. 70 cm, ca. 21 cm Order number 0421 600 0172

NEW TOY CHAINSAW SPARE PART SET

Polyvinyl chloride (PVC), metal



Order number 0421 600 0207

NEW REPLACEMENT BATTERY FOR STIHL TOYS



Screws, ABS plastic Order number 0421 600 0195





SWEATSHIRT »CONTRA«

MEN

55 % polyester, 45 % cotton

S – XXXL Order number 0421 300 74...

HOODIE **»COLORBLOCK SLEEVE**«

XS - XXXL

UNISEX

100 % cotton

Green Size

NEU T-SHIRT»OVERSIZED«

MEN

Grey: 70 % organic cotton, 30 % recycled polyester; Orange: 100 % organic cotton

Orange

Size S – XXXL S-XXX Size Order number 0421 300 85... Order number 0421 300 86..

NEW CAP "TIMBERSPORTS" LOGO« UNISEX

100 % cotton

Black

Size

One size 0421 600 0213

NEW HOODIE »WOVEN HOOD« UNISEX

Outer material: 100 % cotton; hood: 100 % polyester

XS - XXXL Order number 0421 400 26..



482 TECHNOLOGY HIGHLIGHTS IN DETAIL TECHNOLOGY HIGHLIGHTS IN DETAIL 483

TECHNOLOGY HIGHLIGHTS IN DETAIL

BATTERY POWER TOOLS

Battery models

STIHL power tools that feature innovative battery technology are indicated by a battery symbol. By means of the added battery type designation, this symbol illustrates which of the various STIHL battery power systems each product belongs to. All batteries contain only selected lithium cells. The batteries can be fully recharged up to 2,500 times (applies to AP 500 S) with only a slight loss of capacity. The precise designation is based on the battery type and area of application as well as the type of battery build and performance.

Power tools in the Al-Line feature a built-in lithium-ion battery and are charged using mains voltage. For added convenience, the charge status can be displayed by means of several LEDs.

For models in the AS-System, a type AS lithium-ion battery is used across all power tools. For added convenience, at the push of a button the charge status is displayed by means of multiple LEDs on the power tool.

For devices in the AK-System, a replaceable AK lithium-ion battery can be interchangeably used in all power tools across the range. For added convenience, the charge status can be displayed by means of several LEDs

The AP-System comprises very high-performance battery power tools for daily professional use, such as those used in landscaping, garden maintenance, and tree care. AP and AR L batteries, which are compatible with AP-System power tools, deliver additional power and long battery life. An overview of the batteries recommended for AP-System power tools can be found on pages 46-49.

Battery quick-charge system

The charging process used in our quick chargers shortens the total charging time needed by up to 30% compared with a standard charger using the same charging current. The process also guarantees gentle charging without overloading the battery.

Activation key



It is only possible to commission devices that have an integrated battery if you have an activation key. Removing the key shuts off the power supply to the power

tool. The power tools can be cleaned, stored and transported in this state

STIHL EC technology



The brushless electric motor (EC) from STIHL is energy-efficient and almost wear-free thanks to features including

the upstream STIHL EC electronics. As an intelligent switching centre, it detects the battery plugged into the tool at any point in time, and supplies the EC engine with the right power output for the battery. This ensures that the tool always has the optimum power output available - and does so consistently throughout the battery draining process.

Use in the rain



All battery power tools from the STIHL AP-System have been designed for professionals and daily use, including in

adverse weather conditions. All products bearing this symbol can therefore also be used in rain. Splashproof qualities are verified in complex and demanding internal testing.



STIHL battery power tools with this symbol are also additionally certified in accordance with the IPX4 protection

IPX4 class. The standard confirms that the products are resistant to water splashing from any direction, as already certified by internal testing.

Keep the batteries out of salty environments and away from contaminated liquids. Dry the battery and tool after use. In general, chargers should only be used in dry areas.

Use without ear protection



Battery technology makes these tools ideal for noise-sensitive areas such as hospital gardens, parks and residential

areas. Please note the information in the user manual

Æ CHAINSAWS AND POLE **PRUNERS**

PETROL-DRIVEN CHAINSAWS

Master control lever

All functions, such as start, run and stop, can be operated with just one hand.

Electrically heated handles



Electrically heated handles keep your hands warm, which means better grip and greater ease of use in winter. No-maintenance. wear-free heating strips in the

front and rear handle can be activated via a switch as required to keep the handles warm and dry.

Electric carburettor heating



The electrically heated carburettor with temperaturedependent on and off control prevents the carburettor from icing up in winter mode.

Ergonomic handle design

Allows easy handling of the saw in any working

Felling guide

Raised lines that act as a felling guide have been integrated into the chainsaw design for better directional control during felling.

HD2 filter



The HD2 filter is made from polyethylene filter material with pores up to 70 % finer than those in fleece and polyamide filters. As a result, it even traps very

fine dust. It is also oil- and water-repellent. The PET-covered round filter cartridge with quickrelease lock enables the filter to be assembled and disassembled in next to no time, and without needing to use tools.

Rear hand quard

Protects the user's rear hand from branches or saw chain parts in the event of breakage.

Compensator

This keeps the fuel-air mix constant even when the air filter becomes increasingly dirty.

Long-life air filter system

A STIHL chainsaw with long-life air filter system features both routing and an HD2 air filter. This arrangement means a significantly longer filter service life than in traditional filter systems. A long-life air filter system ensures a long service life for the engine and prevents premature wear to the pistons and cylinder, as well as protecting against contamination of the combustion air drawn in

Magnesium piston

In a world first, STIHL has built a magnesium piston into the MS 400 C-M. It weighs 20 g less than a comparable aluminium piston corresponding to a weight reduction of 25% from this central component alone. The use of this lightweight material along with weightminimised construction throughout means the MS 400 C-M has an engine weight of just 5.8 kilograms, resulting in a remarkable power-toweight ratio of less than 1.5 kilograms per kilowatt. At the same time, the new component also gives the machine an extraordinarily high maximum speed, helping you make quick progress in your work, particularly when delimbing.

Manual fuel pump



STIHL chainsaws and pole pruners with manual fuel pump feature an improved start-up sequence and require a reduced number of starting pulls.

Pressing the primer fills the carburettor control chamber with fuel. This ensures that there is sufficient fuel present to create an ignitable air-fuel mix on starting, requiring significantly fewer starting pulls.

Controlled-delivery oil pump

Different bar lengths, wood types and work techniques require different amounts of oil. The controlled-delivery oil pump allows adjustment of the amount of oil based on exactly what is needed

Side-mounted chain tensioning



makes it easy to tension the

Plunge guid



For better directional control during plunge cutting jobs, raised lines that act as plunge guides have been integrated into the start-up mechanism

STIHL 2-MIX engine



The STIHL 2-MIX engine is both powerful and economical. Separating the exhaust emissions from the unburnt gas minimises flushing losses, thereby

increasing power output while reducing consumption.

STIHL anti-vibration system



Precisely calculated buffer zones minimise the transfer of engine and saw chain vibrations to the front and rear handles. This causes the chainsaw to run

significantly more quietly and enables strengthconserving, less fatiguing work.

STIHL ElastoStart



Due to the compression pressure, jerky load peaks occur when starting combustion engines. The damping element in the STIHL ElastoStart special

shock absorber grip alternately absorbs and releases force according to the compression pattern. The result is a smoother start.


STIHL ErgoStart



A smooth pull on the starter cord tensions the spring against the compression pressure. Stresses caused by jerky movements are avoided. The spring delivers the

stored energy to the crankshaft once the maximum compression pressure has been exceeded and the piston moves downwards again. The engine starts first time, allowing the starter cord to be pulled around two-thirds slower

STIHL Injection



Injection technology enables very easy

STIHL Quick Chain Tensioning

with a compact design.



The saw chain can be tensioned quickly and easily simply by turning the adjusting wheel without the need for tools. Turn the adjusting wheel to the left to

loosen the saw chain, turn it to the right to tighten the saw chain. The guide bar is automatically secured in place when the sprocket cover is re-tightened.

STIHL M-Tronic



Fully electronic engine management regulates the ignition timing and fuel dosing in all operating states, taking into account external conditions such

consistently ensures optimum engine performance, constant maximum engine speed and very good acceleration. No manual carburettor adjustment is necessary with M-Tronic. For a cold start STIHL M-Tronic only needs one start position on the combi-lever. After starting, you can immediately power up to full speed. The amount of fuel required is precisely calculated by the system and supplied as needed. Otherwise you start as usual in position I. M-Tronic also remembers the settings from the last time the tool was used. So when external conditions are the same, full engine performance is available immediately after you restart.

Stop button function



After the machine is turned off. the control lever immediately moves back into its operating position. This allows a warm machine to be started again

Transparent fuel tank

The transparent fuel tank enables you to check the fuel level quickly and easily without needing to open the tank lid to do so.



Routing in STIHL chainsaws serves to pre-clean the air, thereby taking a significant strain off downstream filter systems. The intake air is first set into

rotation by the fan. the larger and heavier particles that have also been picked up are propelled outwards in this process. The pre-cleaned air is then conveyed behind the fan wheel via the routing channel to the air filter i.e. the HD2 air filter in the chainsaw. The routing process is easy to maintain and user-friendly, with no special care required.

Tool-free fuel caps

Special caps allow you to open and close the tank caps quickly, easily and without tools.

ELECTRIC CHAINSAWS

Overload protection



In case of overload, the electric motor switches off automatically to protect against damage from overheating. On the MSE 141 to MSE 210 tools, an overload

button is activated. If the knob is pressed after a short period of waiting, the machine can be restarted. The MSE 230 and MSE 250 have electronic monitoring for the engine temperature. If this temperature is too high, a red LED lights up, indicating the corresponding status. After approximately one minute, the engine has cooled again and the LED goes out. The chainsaw can be restarted.

CUTTING ATTACHMENTS

SAW CHAINS



Every rivet in a STIHL saw chain is induction-hardened, a process that alters the properties of the metal. The rivets therefore become harder and more

resistant to wear.

Smooth joint borings

A special stamping technique is used to give STIHL link openings a mirror-smooth finish. This improves the running properties of the chain and increases service life.



All STIHL chainsaw teeth are made of special steel. A chrome coating is galvanised onto the cutter top plates for high resistance against wear. This

means the teeth stay sharp for longer.

484 TECHNOLOGY HIGHLIGHTS IN DETAIL

The final production step for every STIHL saw chain involves exposure to a high and constant tensile load. This "stretching" process minimises any subsequent elongation of the chain during first use, as well as increasing its durability and minimising wear and

STIHL Oilomatic lubrication system



Narrow oil channels in the saw chain links funnel chain lubricant directly into the wearing joints of the chain.

Recesses in which chain lubricant can collect are stamped into both ends of the drive links. This allows better distribution of the oil over the sliding surfaces of the guide bars and improves lubrication by 10% as compared to tools without recesses on both sides.

GUIDE BARS

Replaceable bar nose

Should the bar nose wear out, it can be easily replaced entirely including the roller bearings (on Rollomatic ES and Rollomatic ES Light guide bars)

Lightweight guide bars



STIHL Light PO4 and Rollomatic ES Light lightweight guide bars each use a different construction



The Light PO4 guide bars are made of electrically welded steel

plates, extensively hollowed out and filled with fibreglass-reinforced polyamide. This makes the bars particularly light. In Rollomatic ES Light bars, the spaces are cut out and then welded using a special laser process. This produces an extremely stable hollow body with a rigid outer structure and substructure. Both designs offer appreciable savings in weight and improved chainsaw balance. Your chainsaw's centre of gravity shifts towards your body, noticeably reducing the load on your

Bar length

The actual cutting length is shorter than the specified bar length and varies depending on the chainsaw model.

STIHL Ematic System



Compared to conventional cutting attachments without Ematic, the STIHL Ematic system reduces the consumption of chain lubricant by up to 50%,

depending on the type of wood and the cutting attachment used. The system comprises a STIHL Ematic or Ematic S guide bar, a STIHL Oilomatic saw chain and a variable-flow or reduced-flow oil pump in the chainsaw. It results in virtually every drop of chain lubricant being delivered to precisely where it's needed.

Sprocket nose with sealed roller bearings



The sealed bearings keep out dirt and grime. Less maintenance is required because the included lubrication lasts for the entire service life of the guide bar. This

increases the service life of the bearings by up to 80% as compared to open bearings with an oil hole. The sprocket nose is replaceable.

→ HEDGE TRIMMERS AND LONG-REACH HEDGE **TRIMMERS**

Screw-on tip protector



This T-shaped component made from sheet steel is attached to the end of the cutter bar with two screws. It protects the blade from contact with the ground or

wall and can be replaced easily if it becomes worn.

Lightweight gear system

Magnesium is an important material in STIHL chainsaws. It is around a third lighter than aluminium and features high strength in relation to its weight. Compared to other metals, magnesium lends itself particularly well to highly precise die-casting, for use in engine casings, for example. This makes it just the right material from which to design and manufacture a lightweight yet robust transmission unit. It can also be recycled - wornout parts can be melted down and reused with no loss of quality.

Manual fuel pump



STIHL petrol hedge trimmers and long-reach hedge trimmers with manual fuel pumps are easier to start, as they require fewer pulls on the starter cord.

Pressing the primer fills the carburettor control chamber with fuel. This ensures that there is sufficient fuel present to create an ignitable air-fuel mix on starting, requiring far fewer starting pulls.

STIHL ErgoStart



A smooth pull on the starter cord tensions the spring against the compression pressure. Stresses caused by jerky movements are avoided. The spring automatically

releases the stored energy to the crankshaft, starts it moving and ensures that the engine will start reliably. This allows the starter cord to be pulled two-thirds slower.

Tool-free fuel caps

Special caps allow you to open and close the tank caps quickly, easily and without tools.

HEDGE TRIMMERS

Rotating multi-function handle



The rotating control handle allows an optimum grip position for every job - for simple and reliable operation.

Pruning version (R), HS 82 R and HSA 130 R



For extensive pruning or clearing of large, thick hedges:

- · Wide tooth spacing
- · Large teeth
- · Gear ratio coordinated for high cutting power

Trimming version (T), HS 82 T and HSA 130 T



For perfect trimming and · Narrow tooth spacing



 Gear ratio tailored for a high stroke rate

LONG-REACH HEDGE TRIMMERS

Shaft lengths as needed

Long-reach hedge trimmers with long shafts are primarily used for high and wide hedges. The shorter K versions with extended shaft handle are handy tools for working on hedges that are low to the ground.

STIHL ECOSPEED

With the STIHL ECOSPEED function, you can use your long-reach hedge trimmer in a more economical operating mode. Simply turn the wheel to the minus position to reduce the maximum engine speed. This keeps your long-reach hedge trimmer running at part throttle: however, despite this limited setting. you can shift to full throttle when necessary by pressing the throttle lever. Operating at part throttle reduces fuel/energy consumption and means you can work for much longer on one tank of fuel or a single battery charge.

Quick-release cutter bar adjustment system



The cutter bar can be adjusted in two directions by up to 130° (HL 91), up to 145° (HL 94, HLA 135), up to 115° (HLA 66. HLA 86), up to 135° (HLA 56),

up to 125° (HLE 71), and can also be folded and locked parallel to the shaft for transport.

Loop handle

The compact loop handle is made from durable black plastic. The nearly 180° curve makes it possible for the handle to be adjusted to different positions, particularly when working in areas where space is limited

KOMBISYSTEM AND MULTISYSTEM

Automatic decompression

The decompression system reduces the compression pressure and thereby also the effort required to pull the starter cord, so the engine can be started more easily.

Loop handle (R) with barrier bar



The barrier bar on the loop handle prevents feet and legs from coming too close to the moving blades or mowing heads.

Quick-release coupling with tommy screw



The innovative quick-release coupling feature enables all KombiEngines and KombiTools to be quickly separated and reassembled - no tools required.

CONCRETE CUTTERS AND **CUT-OFF MACHINES**

STIHL 2-MIX engine



The STIHL 2-MIX engine is both powerful and economical. Separating the exhaust emissions from the unburnt gas minimises flushing losses, thereby

increasing power output while reducing consumption.

STIHL ElastoStart

Due to the compression pressure, jerky load peaks occur when starting combustion engines. The damping element in the ElastoStart special shock absorber grip alternately absorbs and releases force according to the compression pattern. The result is a smoother start.

CONCRETE CUTTERS

Rubber guard

When cutting walls, this large rubber guard protects the engine casing when the guide bar is fully submerged.

CUT-OFF MACHINES

Electronic water control



The user can activate the electronic water control system by pressing a button while the engine is running. The water switches itself on and off as you

cut, on a speed-controlled basis. The water volume can be regulated by simply pressing the plus/minus buttons. The result: perfect dust suppression at the push of a button. The memory function ensures that after the engine is restarted. the same amount of water is automatically supplied as was set for your most recent application. Users can restart work immediately without having to apply any settings, even after long breaks.

Semi-automatic belt tensioning

Gentle, consistent re-tensioning increases the service life of the belts and bearings.

Long-life air filter system with cyclone air routing



The innovative cyclone routing system means no more daily filter cleaning and an extremely long filter service life. It ensures that, even during the first filtering

stage, approximately 80% of dust particles in the air are removed. Unlike conventional systems, these particles do not collect in the foam filter. but are separated by the cyclone routing system and vented back into the outside air.

Quick-mounting system

This system allows for quick and easy mounting and dismounting of the cut-off machine on the STIHL cart. No tools are required.

Protection segments in abrasive cutting wheels

When cutting asphalt, the protection segment protects the other segments from excess wear affecting the laser weld that joins the segments to the steel blade. In addition, the protection segments prevent uneven wear to the left and right of the seaments, meaning that the cutting wheel is prevented from jamming when cutting.

STIHL Injection

Injection technology enables very easy operation. The combi-lever is no longer required - all the user needs to switch off the tool is a stop button. Fully electronic engine management with sensor-supported characteristic mapping guarantees outstanding engine performance and excellent acceleration in all usage conditions. The control unit uses real-time measurement to calculate the precise fuel quantity and ideal ignition timing. Fuel is injected directly into the crankcase by the injection valve. The unique combination of lightweight engineering and cutting-edge engine technology delivers the best power-to-weight ratio on the market, combined with a compact design.

Tool-free fuel cap

The fuel cap is easy to open with a press and turn motion even when wearing gloves. Thanks to its design and the double seal, the fuel cap cannot be opened accidentally and dirt particles cannot get into the fuel tank.

STIHL QuickStop cutting wheel brake

If the operator uses enhanced guard adjustment during cutting, the cutting wheel can be accessed at the top. In this working method, the user is supported by the STIHL QuickStop cutting wheel brake. If sufficient resistance results in kickback. the cutting wheel is stopped in a fraction of a second, triggered by a sensor.

Cutting depth adjuster

This allows for precise adjustment of the cutting depth from the upper handlebar.



PUSH MOWERS

Blade-brake coupling

Blade-brake coupling is used in the top-of-therange petrol-driven lawn mower models. It uncouples the blade from the engine in such a way that the lawn mower drive can be used without the blade operating. The grass catcher box can also be emptied without the engine needing to be restarted. In addition, bladebrake coupling guarantees effective crankshaft protection.

Comfort handlebar



Comfort handlebars can be adapted to different user heights with no need to use tools, enabling ergonomic working. The foldable stem of the handlebar

means that lawn mowers with this feature can be transported more easily and take up less space for storage. This special design also makes it easy to remove the grass catcher box.

Multi-blade

The shape of the multi-blade enables cuttings to be simultaneously caught, ejected, or mulched - meaning it's no longer necessary to change the blade. The blade shreds the grass and passes it on in an air stream or - for mulching - distributes it evenly over the green area.

Fill-level display

The airflow generated by the blade raises the fill-level display. If the basket is full, the airflow stops. If there is too little airflow, the fill-level indicator returns to an idle state, indicating that the collection box needs to be emptied. The fill-level indicator will only work without restriction if there is optimum airflow. External influences such as wet, dense or tall grass, low cutting levels, dirt or similar may restrict the airflow and prevent the fill-level display from functioning properly.

Super-soft handle

With its pleasant feel, the ergonomic super-soft handle ensures a comfortable mowing experience, while also preventing signs of fatigue.

Vario wheel drive



The speed of the wheel drive can be adjusted regardless of the engine speed, meaning that the cutting and catching performance remain constant. The

drive features infinitely variable adjustment, controlled via a lever on the bar or on the comfort

Torsional vibration dampener

The torsional vibration dampener reduces the level of vibration that occurs - not only on the seat but also on the steering wheel and the footboard



Automatic decompression

The decompression system reduces the compression pressure and thereby also the effort required to pull the starter cord, so the engine can be started more easily

STIHL ECOSPEED

With the STIHL ECOSPEED function, you can use your clearing saw in a more economical operating mode. Simply turn the wheel to the minus position to reduce the maximum engine speed. This keeps your clearing saw running at part throttle; however, even from this limited setting you can shift to full capacity when necessary by pressing the throttle lever. Operating at part throttle reduces fuel/energy consumption and means you can work for much longer on one tank of fuel or a single battery charge. The centrifugal force is also noticeably lower when running at part throttle compared to full throttle, making the power tool easier to control.

Ergonomic bike handle (mowing handle)



The hike handle enables a natural sweeping movement when mowing and is always the best choice for mowing larger areas. When combined with the

ADVANCE PLUS universal harness, ADVANCE PLUS forestry harness or the ADVANCE X-FLEX modular harness system (page 272) and the appropriate tool, moving becomes even easier.

Mowing lines



Mowing lines are available in different shapes and strengths for different applications. Some of our mowing lines feature a spiral groove which makes them

quieter than conventional round moving lines. The indentations in the surface of the line interrupt the otherwise uniform air stream. This generates turbulence, so the whistling effect is reduced and mowing becomes considerably quieter.

Bike handle adjustment



The central clamp facilitates easy, tool-free adjustment of the ergonomic bike handle to the user's height. The handle can be rotated by 90°, making it more

compact for transport and storage.

STIHL 2-MIX engine



The STIHL 2-MIX engine is both powerful and economical. Separating the exhaust emissions from the unburnt gas minimises flushing losses, thereby

increasing power output while reducing consumption

STIHL 4-MIX® engine

The STIHL 4-MIX® engine uses the standard petrol-oil fuel mixture ratio (50:1). The petrol-oil mix is distributed throughout the engine via a bypass channel in the cylinder head, ensuring comprehensive lubrication. This mix-lubricated system avoids the need for components such as an oil pump, sump and oil tank.

STIHL ElectroStart

Enables users to restart the power tool quickly and easily while wearing on their back, with the push of a button at temperatures above 0°C.

STIHL M-Tronic



Fully electronic engine management regulates the ignition timing and fuel dosing in all operating states, taking into account external conditions

such as temperature, altitude and fuel quality. It consistently ensures optimum engine performance, constant maximum engine speed and very good acceleration. No manual carburettor adjustment is necessary with M-Tronic. For a cold start STIHL M-Tronic only needs one start position on the combi-lever. After starting, you can immediately power up to full speed. The amount of fuel required is precisely calculated by the system and supplied as needed. Otherwise you start as usual in position I. M-Tronic also remembers the settings from the last time the tool was used. So when external conditions are the same, full engine performance is available immediately after you restart.



POWER TILLERS

Anti-vibration system

The anti-vibration system is integrated into the bar fixing. It reduces vibrations on the bar, which also means that less effort is required when guiding the tool.

Shredder blades

The shredder blades have a specially developed shape and dig over the ground as efficiently as possible in an optimised engagement sequence.

EARTH AUGER

Multi-function handle



The ergonomically shaped multi-function handle is built into the handle frame on the earth auger. The stop button, idle and throttle cable can be operated

QuickStop drill brake



If the drill jams in the ground, the QuickStop drill brake is engaged by the user's thigh and stops the drilling tool immediately. It also acts as a reverse rotation lock. A

jammed drill can be easily removed from the drill hole by turning it in a counter-clockwise direction.

STIHL 4-MIX® engine

The STIHL 4-MIX® engine uses the standard petrol-oil fuel mixture ratio (50:1). The petrol-oil mix is distributed throughout the engine via a bypass channel in the cylinder head, ensuring comprehensive lubrication. This mix-lubricated system avoids the need for components such as an oil pump, sump and oil tank.

MISTBLOWERS AND **SPRAYERS**



- Shields the spray jet from wind and prevents drift (e.g. into neighbouring crops)
- · Specially for targeted spraying in densely planted vegetation
- · Strain on the user is also reduced
- The spray jet is shaped the same as without a spray guard
- \cdot Spray angle of 80°

Dual nozzle



- · Efficient spraying of larger areas
- · Two nozzles that can be individually adjusted
- Makes simultaneous treatment of two rows with plant protection agents possible
- Spray angle of 85° attainable

Wide brass spray bars



- Use on large areas
- ・Get your work done more quickly with a larger working width.
- · With three brass fan jet nozzles
- Each nozzle discharges at a spray angle of 80°, for even and comprehensive distribution of plant protection agents / fertilisers
- Width of 100 cm



- For spraying large areas and rows Suitable for flowerbeds as well as fruit and vegetable growing in greenhouses and gardens
- Ideal for spraying large areas with insecticides. herbicides and fungicides

Hollow cone nozzle



- For spraying bushes, trees and individual plants
- · Perfect for applying insecticides, herbicides and fungicides to individual garden plants
- The nozzle allows you to spray plants and leaves from above or below

Adjustable nozzle



- · Can be adapted to changing conditions and different applications
- The spray angle can be variably adjusted for an optimum spraying pattern, from full jet (0°) to hollow cone (90°)

Full cone nozzle



- For treating individual plants · Ideal for fine dosing e.g. of wild animal bite deterrents or herbicides
- · Suitable for applying release agents in the construction industry

STIHL anti-vibration system

The STIHL anti-vibration system reduces the amount of engine vibrations transmitted to the harness. This reduces the strain on the user's back

→ CLEANING SYSTEMS

BLOWERS

Catalytic converter

Significantly reduces the amount of pollutants in the exhaust emissions.

Manual fuel pump

STIHL blowers with manual fuel pumps allow improved starting with a reduced number of starting pulls. Pressing the primer fills the carburettor control chamber with fuel. This ensures that there is sufficient fuel present to create an ignitable air-fuel mix on starting, requiring far fewer starting pulls.

STIHL ElastoStart

Due to the compression pressure, jerky load peaks occur when starting combustion engines. The damping element in the STIHL ElastoStart special shock absorber grip alternately absorbs and releases force according to the compression pattern. The result is smooth, even starting.

STIHL ElectroStart

Enables users to restart the power tool quickly and easily while wearing on their back, with the push of a button at temperatures above 0°C.

VACUUM SHREDDER

Star-shaped shredder



The star-shaped shredder made of high-quality steel ensures reliable shredding of cuttings in the SH 56, SH 86 and SHA 56.

SWEEPING MACHINES

The STIHL MultiClean represents a clever sweeping system.

The circular brushes brush up debris in front of the sweeping machine before it can get caught underneath.

HIGH-PRESSURE CLEANER

Aluminium telescopic handle



The aluminium telescopic handle can be retracted for easy transportation and to save storage space.

Anti-twist coupling

Prevents the high-pressure hose from twisting. This means its full length can always be used.

Double lance holder

For easy storage of both spray lances with fan jet nozzle and rotary nozzle on the tool.

Fold-out front cover



The integrated nozzle holders under the front cover provide a dirt-free storage place for rotary and fan iet nozzles. This also ensures quick access to both

nozzles when needed

Pressure gauge



With the pressure gauge, you can always see the current operating pressure.

PLUS models



Design variants with "PLUS" in the model name have an integrated hose reel for convenient and safe storage of the high-pressure hose. The

crank handle can be folded in for transport and storage.

Detergent measuring system

The measuring system allows you to conveniently add the correct quantity of cleaning agent to the water. This is both eco-friendly and very economical. All models with a detergent tank can also be connected to external detergent tanks for the supply of detergent.

Safety shutdown

If a high-pressure cleaner is switched on but has not been used for 30 minutes, the safety shutdown feature automatically disconnects it from the power supply.

Flat textile hose with holder



Lighter and more flexible low-pressure hose for connecting the high-pressure cleaner to a tap. Using the holder supplied, the flat textile hose can be easily

rolled and unrolled and compactly stored directly on the machine. This means the high-pressure cleaner is quickly ready for use.

WET/DRY VACUUMS

Adapter for power tool use



This adapter allows the electric power tool to be directly connected to the vacuum hose. Dust and dirt is then vacuumed up immediately while sawing or

arindina.

Stainless steel handle with quick-release coupling

The standard quick-release coupling makes it possible to quickly and easily attach the suction hose to the handle.

Multiple filter system

An even higher degree of filtration is achieved by combining the filter bag and filter element.

Delayed shutdown

If the vacuum is switched on via the automatic switch-on function, it will continue running for a brief period after the electric power tool has been turned off. This ensures that any remaining grit and shavings are removed from the hose.

Soft start-up

The soft start-up limits the initial current when the vacuum is switched on, which increases the engine's service life.



WATER PUMPS

STIHL EHC engine

STIHL water pumps are equipped with powerful and reliable STIHL EHC 4-stroke petrol engines.

Oil shortage protection sensor

As soon as the oil level falls below what is required for safe operation, the engine switches off automatically.

Anti-vibration system

Vibration dampers attached in straight lines on the engine as well as on the flange of the pump housing reduce mechanical tension on the entire power tool and ensure quiet running characteristics, even at high engine speeds.



GARDEN SHREDDERS

BRS turning technology

The rotational direction of the shredder blades can be changed using a dial. When turning clockwise, the tool deals with hard shreddable material such as branches; while the powerful blades that work in the anti-clockwise direction convert soft green waste into compostable matter. Handling different shreddable materials in this way effectively protects the blades.



PERSONAL PROTECTIVE **EQUIPMENT (PPE)**

Regulation (EU) 2016 / 425 safe personal protective equipment

to health

marking)

STIHL PPE products fulfil the health and safety requirements of Regulation (EC) 2016 / 425. PPE products are divided into 3 risk categories:

Category 1: PPE for protection against minimal

Category 2: PPE for protection against risks that are not covered by category 1 or 3 Category 3: PPE for protection against risks that may cause very serious consequences

such as death or irreversible damage

Category 3 PPE products, which include ear protection as well as products with cut protection, are subject to annual monitoring by the notified body (the identification number follows the CE

TECHNOLOGY HIGHLIGHTS IN DETAIL

EN ISO 11393 Cut protection



STIHL cut protection clothing is mostly made from cut protection materials developed exclusively for STIHL. STIHL cut protection clothing is tested by the very

prestigious European SMP or KWF testing institutes. The cut protection material is light, breathable and features several layers. If the saw chain penetrates the top layer, bundles of fibres are ripped out and will block the sprocket. This stops the chain and dramatically reduces the risk of injury. STIHL cut protection products are identified in this catalogue by the following icons:



tested in accordance with EN ISO 11393



tested based on EN ISO 11393

Important note:

Personal protective equipment cannot provide absolute protection from injury. Nor is it a substitute for safe working practices. It is therefore essential to follow the instructions in the user manuals for both personal protective equipment and the relevant power tool, as well as the applicable national accident prevention

Cut protection areas on cut protection clothing The cut protection areas on cut protection clothing

are represented by the following icons in accordance with EN ISO 11393. There are a number of different cut protection classes (the specified chain speed is only one parameter involved in testing in accordance with EN ISO 11393 and does not necessarily correlate with a hand-held chainsaw operated at the same chain speed): Cut protection class 0 (16 m/s) Cut protection class 1 (20 m/s) Cut protection class 2 (24 m/s) Cut protection class 3 (28 m/s). The KWF recommends cut protection class 1 for forestry work performed by trained individuals. This also includes those who collect firewood themselves having successfully completed a

An overview of the key product features can be found on page 432.

chainsaw operator course.







Design C



Complete front section with cut protection, back section arm only and up to the shoulder

Cut protection areas on chainsaw boots



Cut protection areas on cut protection gloves EN ISO 11393

Type 1: cut protection material in the left and right glove to protect against cuts with a chainsaw

Type 2: cut protection material in the left glove to protect against cuts with a chainsaw; no cut protection material in the right glove



M Shape / design A: see figure



Shape / design B: see figure

EN ISO 20471 High-visibility clothing

This standard specifies the minimum surface area for high-visibility colour (for visibility during the day) and retro-reflective strips (for visibility at night) and categorises these into three classes. where class 3 represents the highest visibility. Wearing a jacket and trousers together raises the class by increasing the amount of high-visibility colour and reflective strips. Example:



2 = High visibility colour and retroreflective material: here EN ISO 20471 class 2

EN 343 rain protection

STIHL outdoor wear provides protection against rain and wind when working outdoors, and is comfortable to wear because the material allows evaporated sweat to pass through it. EN 343 specifies two parameters: water resistance (top number) and water vapour permeability (bottom number). Both are assessed into 4 levels, where class 4 is the most waterproof. The seams are watertight. Example:



X = water resistance X = water vapour resistance

UV protection



UV protection factor (UPF) indicates how much longer a user wearing the rated sun protection textiles or UV protection clothing can stay out in the sun without risking skin damage. The UPF is comparable to the sun protection factor (SPF) used

in the classification of sunscreen. For example, a person with skin type 1 wearing UPF 20 fabric clothing can stay exposed to the highest possible intensity of sunlight for 20 times as long, without experiencing skin damage. The scale used by the EN 13758-2 standard has a maximum protection level of UPF 40. However this is exceeded by the UV Standard 801 scale.

Single Number Rating describes the protective effect of ear protection products This is a number rating determined across all relevant frequencies. The higher the SNR value, the better the noise reduction. The Minoise reduction value is crucial. for STIHL power tools.



> HAND TOOLS AND **FORESTRY ACCESSORIES**

Anvil cut



The cutting blade makes direct contact with the wide counterblade. The wide counterblade is therefore called the

"anvil". Lateral forces are barely utilised, meaning that straight, dead and hard wood can be very easily cut through. With soft, fresh cuttings, the underside of the bark can be pulled out before

Bypass cut



With this principle, the blade and anvil pass flush against each other during cutting. The cut created in this way is consistently flat, without crushing the cuttings. The bypass cut should generally be preferred for green cuttings. Due to the comparatively high level of force required for cutting, trimmers with an anvil cut should be used when working for extended periods with harder wood.

Impact protection sleeve and bolted safety plate



The handle and head form an inseparable unit thanks to the combination of the long steel handle protection sleeve, ring wedge, safety plate and safety

screw. The result is an extremely stable join with excellent advantages

- · Long tool service life which means excellent value for money
- · Outstanding work safety

EXPERIENCE STIHL QUALITY -ONLINE



THE STIHL APP

Mobile, interactive and up-to-date: the free STIHL app is a universal tool for when you're out and about. Benefit from valuable expertise and services relating to the STIHL product range. Practical tools such as an interactive user manual for your new STIHL product, mixture calculator for determining the perfect mixing ratio of petrol to oil, and even an intuitive dealer search are mobile assistants that will make your day-today life easier.

THE STIHL NEWSLETTER

Subscribe to the STIHL newsletter. We will provide you with detailed information on new STIHL products, tips and tricks for using our products, offers on our power tools, inspiration for your outdoor work, and much more.



STIHL ON SOCIAL MEDIA

Visit us on Facebook Discover our STIHL YouTube channel

Information and fascinating articles can be found at stihl.com

Follow us on Twitter, Instagram, and Pinterest















490 STIHL QUALITY

STIHL IN-STORE

Whether for sawing, mowing, trimming, cleaning or cutting - all kinds of users appreciate the uncompromising quality and reliability of STIHL products. And to make sure STIHL continues to deliver complete satisfaction, our products are only available in our online shop at **stihl.com**, as well as from your local STIHL dealer.

Your STIHL dealer

Whether advice, instruction or service, you're always in good hands with your STIHL dealer. Qualified employees will be happy to advise you in selecting the power tool that is ideal for your needs, give you valuable tips for proper use. and offer professional service, ensuring your STIHL power tool remains a pleasure to use.

Genuine parts from STIHL

Maximum reliability, even in extreme conditions, is a hallmark of STIHL power tools. If anything should ever go wrong with your power tool, STIHL customer service has the genuine STIHL spare parts on hand that will significantly enhance the performance, safety, and service life of your STIHL power tool. STIHL stocks original spare parts for at least 10 years after a chainsaw or power tool has

been discontinued. So buying STIHL is always a great long-term investment. Original spare parts can be identified by the STIHL logo or the stylised "S" parts symbol.

STIHL quality control

Stringent quality requirements are applied in all areas of the company to ensure the high standards of STIHL power tools. STIHL complies with the globally applicable ISO 9001 and ISO 14001 standards for comprehensive quality and environmental management. We are constantly developing and enhancing our entire range, which is why the design, technology and features of our products are subject to change.

For your safety

If not used in the approved manner, all our products can cause harm to the user or other people, animals and objects in the immediate vicinity. It is therefore essential to carefully read the entire user manual before starting and / or using a product for the first time, and to follow the safety instructions.

Brand protection

Delivering quality and safety for our customers is of the utmost importance to us. Our products are therefore protected by the following registered trademarks of ANDREAS STIHL AG & Co. KG-

STIHL logo

STIHL

STIHL spare parts logo

S.

The orange/grey



STIHL PRODUCTS ARE REGULARLY TESTED BY GERMAN AND INTERNATIONAL INSTITUTIONS.

We undertake these examinations because we view them as the logical continuation of our own testing programme. Assessments by these third parties are of huge importance to us - not least because they give our customers real peace of mind. The institutions confirm the high quality standards and exemplary technologies of STIHL products by awarding us quality marks. More comprehensive information regarding our compliance with Dir. 2002/44/EC (Vibration) is available at www.stihl.com/vib.

EXPLANATION OF QUALITY MARKS

The test conditions for the quality marks can be viewed on the web pages indicated:



We voluntarily submit our products to recognised testing authorities for safety testing. The GS mark confirms which authority carried out the inspection, such as TÜV. For more information visit www.tuv.com/as-zeichen.



DLG certification involves a comprehensive Utility Value test being conducted by the DLG, based on independent and recognised assessment criteria for agricultural products. A machine or system that is DLG-certified in its entirety has been assessed as neutral in terms of its key characteristics. For more information, visit www.dlg.org.



The Board of Trustees for Forestry Work and Technology (Kuratorium für Waldarbeit und Forsttechnik e. V.) awards the "KWF Pro" mark (previously "KWF Utility Value test mark") to technical forestry equipment that meets the high standards required for professional forestry applications in relation to efficiency, safety, ergonomics and environmental sustainability. The "KWF standard" certification mark is used for products that are not suitable for forestry use, e.g. in agriculture, landscaping or for those who collect their own firewood. Products with specific technical features that have been successfully tested receive the blue "KWF test" mark. For more information, visit www.kwf-online.de.



PEFC ("Programme for the Endorsement of Forest Certification Schemes") is a transparent and independent system for ensuring sustainable forest management. When a product made from wood bears the PEFC label, it means that the entire production process for that item - from the raw material to the ready-to-use end product - is certified, and checked by independent experts. For more information, visit www.pefc.de.



The European Eco-Label was introduced in 1992 and is recognised by the European Commission, all member states of the European Union and the European Economic Area. For European consumers, the "flower" symbol indicates a high-quality, environmentally-friendly product that has been tested by independent national institutes in each of the member states. For more information, visit www.eu-ecolabel.de.



ECOCERT Greenlife certifies ecological washing and cleaning agents in accordance with the ECOCERT "Natural detergents" standard. For more information, visit www.ecocert.



All GORE-TEX® shoes and clothing bear the Guaranteed to Keep You Dry™ promise, which means they are guaranteed to remain waterproof, windproof and breathable throughout the life of the product. For more information, visit www.gore-tex.de.



Products with the OEKO-TEX® label are made exclusively from textiles which have been tested and certified in accordance with OEKO-TEX® Standard 100. OEKO-TEX® Standard 100 is a worldwide testing and certification system for textiles, and it can be applied to raw materials, intermediate products and end products. The toxicity tests check for prohibited and regulated substances, as well as chemicals that are potentially hazardous to health. For more information, visit www.oeko-tex.com.



This symbol appears on certified cut protection clothing as well as gloves and shoes for users of hand-guided chainsaws in accordance with EN ISO 11393 and EN ISO 17249.




This indicates high-visibility clothing tested in accordance with EN ISO 20471.

GENERAL INFORMATION

- 1. This catalogue is valid as of 1 January 2024.
- 2. This catalogue supersedes all previous catalogues.
- 3. Some products especially accessories are not available in all countries or are only available on request.
- 4. Data and illustrations contained in this catalogue are without obligation.
- 5. We reserve the right to make changes in technology, form and equipment.

STIHL warns about imitations: www.stihl.com/piracy

www.stihl.com



FOR FURTHER INFORMATION AND ADVICE:

