

WEBSITE WWW.CCMHOCKEY.COM



FIND US ON **SOCIAL MEDIA**









HEAD OFFICE LOCATIONS

NORTH America CCM HOCKEY 3400, RAYMOND-LASNIER, MONTRÉAL, QUÉBEC H4R 3L3 CANADA

TEL.: (800) 636-5895 FAX: (800) 636-5751

EUROPE

CCM HOCKEY AB GÅRDSVÄGEN 13 SE 16970 SOLNA SWEDEN

TEL.: + 46 (0) 8 522 352 00 FAX: + 46 (0) 8 522 352 10 © 2017 REEBOK INTERNATIONAL ITD. ALL RIGHTS RESERVED. REEBOK AND THE VECTOR LOGO ARE REGISTERED TRADEMARKS OF REEBOK INTERNATIONAL "MEANS A TRADEMARK OF REEBOK-CCM HOCKEY AB. "" MEANS A TRADEMARK OF SPORT MASKA INC. CCM" IS A REGISTERED TRADEMARK OF SPORT MASKA INC. INC. AND IS USED UNDER LICENCE BY REEBOK-CCM HOCKEY AB. "" MEANS A REGISTERED TRADEMARK OF SPORT MASKA INC. INC. AND IS USED UNDER LICENCE BY REEBOK-CCM HOCKEY US, INC." WEANS A REGISTERED TRADEMARK OF SPORT MASKA INC. INTERNACIAL INC. HOLD ARE REGISTERED TRADEMARKS OF THE NATIONAL HOCKEY LEAGUE. ALL NHL LOGOS AND MARKS AND TEAM LOGOS AND MARKS AND SEAM CANDED AND MASK OF THE NATIONAL HOCKEY LEAGUE. ALL NHL LOGOS AND MASK OF THE NATIONAL HOCKEY LEAGUE PLAYERS' ASSOCIATION, BE A PLAYER AND LOGOS OF THE NHLPA AND BE A PLAYER ARE TRADEMARKS OF THE NHLPA; CENTER ICE. ® PHOTOS, GETTY IMAGES.

*: THIS CATALOG MAY REFER TO THE FOLLOWING TRADEMARKS WHICH ARE OWNED BY THE COMPANIES WHOSE NAMES APPEAR AFTER THE TRADEMARK: AHL - - AMERICAN HOCKEY LEAGUE; LICARINO - - HURRARY CO. LTD.; CHL - - CANADIAN HOCKEY LEAGUE; LYCRA, SPANDEX AND SURLYN - - E.I. DUPONT DE NEMOURS AND COMPANY; DOBBY CORD - - REEBOK INTERNATIONAL LTD; DURATEX AND MICROTEX - - TIETEX INTERNATIONAL, ITD.; ECHL - - ECHL INC.; IMEVA - - REEBOK INTERNATIONAL ITD; CONTITE - LOCTITE CORPORATION; PITTARDS - PITTARDS PLC; PLAYDRY - - REEBOK INTERNATIONAL LTD; SMARTMOUTH, PROPLUSGEL AND SMOOTH AIR - - SIGNATURE MOUTHGUARDS PTY LIMITED; TACTEL - - INVISTA; ULTRA FRESH - - KROY INTERNATIONAL INC; VELCRO - - VELCRO INDUSTRIES BV.; CAMBRELLE - - CAMTEX FABRICS LTD.; CLARINO - - HURARAY CO. LTD.; COOLMAX, DUPONT, LYCRA AND SURLYN - - E.I. DUPONT DE NEMOURS AND COMPANY; COOLPLUS - - CHUNG SHING TEXTILE CO., LTD; EASTON SPORTS INC; LOCTITE - - LOCTITE CORPORATION, NYLEX - - NYLEX CORPORATION PTY LTD; RINK RAT, RINK RAT ICON, HOT SHOT, HORNET, VITS3, VITS33, MBBIG MTECH - - MEARTHANE PRODUCTS CORPORATION; SONAFLASH - - SONAFLEX INC.; THINSULATE IS A TRADEMARK OF 3M, USED UNDER LICENSE IN CANADA; TUUK LS2 - - NIKE INC; ULTRA-FRESH - - KROY INTERNATIONAL INC; VELCRO - - VELCRO INDUSTRIES BV. - - 030%; LAB

WARNING: HOCKEY IS A DANGEROUS COLLISION SPORT. WE RECOMMEND THAT PROTECTIVE EQUIPMENT AND A CERTIFIED HELMET BE WORN AT ALL TIMES.

SPORT MASKA INC. RESERVES THE RIGHT TO CHANGE ALL PRODUCT SPECIFICATIONS AND/OR CUSTOM PROGRAMS. WHILE THE INFORMATION SHOWN IN THIS PUBLICATION WAS CORRECT AT THE TIME OF PRINTING, WE RESERVE THE RIGHT TO DISCONTINUE THE SALE OF PRODUCT OR CHANGE SPECIFICATIONS OR DESIGNS WITHOUT NOTICE OR OBLIGATION. COPYRIGHT © SPORT MASKA INC. 2017. ALL RIGHTS RESERVED. PRINTED IN CANADA.

At CCM, hockey is in our blood. For more than a century we've been bringing innovation to hockey and continually reinventing ourselves to help players reach their goals. We push the limits so that players have what they need to get better each and every day. This game is more than just a passion for us, it is, simply put, a way of life. We live and breathe hockey day in and day out. We have been, and always will be a part of this game. Our commitment is to continue to make this great game of ours even greater.

We are CCM. We are Made of Hockey.



TABLE OF CONTENTS

	GUALIE	
6	PREMIER II GEAR	100 - 104
8 - 21		
22 - 23	RETRO FLEX GEAR	112 - 113
	GOALIE STREET KIT	117
26 - 37 38	GOALIE GEAR ACCESSORIES	118
	GOALIE SKATES	120 - 123
	GOALIE SKATES ACCESSORIES	124
	GOALIE SKATES COMPARISON	125
52		
54	GOALIE STICKS CURVES	130
56 - 65	GOALIE ARM & BODY	132 - 136
66	GOALIE PANTS	138 - 142
68 - 75		
76 - 77		
78 - 85		
86 - 92		
93	GOALIE BAGS	150
94		
95	APPAREL	
109 107	APPAREL	154 - 169
133 - 13/	APPAREL SIZING CHART	165
198 - 199		
	GAMEWEAR	
	GAMEWEAR	
96 - 97		
	RAGS & ACCESSORIES	
		180 - 186
	ACCESSORIES	
	8 - 21 22 - 23 24 - 25 26 - 37 38 40 - 49 50 51 52 54 66 68 - 75 76 - 77 78 - 85 86 - 92 93 94 95 193 - 197	8 - 21



SKATES - CHOOSE YOUR FIT

A FIT FOR ALL PLAYERS.

EACH SKATE OFFERS A DISTINCTIVE FIT







ANATOMICAL FIT

FOREFOOT	MEDIUM
HEEL	ANATOMICAL HEEL LOCK
STIFFNESS	PRO LEVEL STIFFNESS
SIZE	-1.5 SHOE SIZES

JETSPEED





TAPERED FIT

FOREFOOT	NARROW-MEDIUM
HEEL	ANATOMICAL HEEL LOCK
STIFFNESS	PRO LEVEL STIFFNESS
SIZE	-1.5 SHOE SIZES

RIBCOR=





FLEXIBLE FIT

FOREFOOT	NARROW
HEEL	SYMMETRICAL HEEL LOCK
STIFFNESS	FLEXIBLE BOOT
SIZE	-1.5 SHOE SIZES



FIT ADVANTAGES

A one-piece boot means CCM has removed the need for an outsole underneath the boot and created a one-piece, seamless quarter package. This provides significant advantages to players from a fit perspective. In fact, many of the best players in the world agree that one-piece models are the best-fitting skates in the industry. Just ask Tavares, Burns, Bergeron, Parise and Jones, to name but a few.

The reason is simple: with a one-piece boot, a higher level of precision can be achieved when shaping and curving the various skate materials to a foot. So whether it's around the heel, the ankle or the forefoot, skates can be designed with a higher level of precision, meaning they simply fit players better.

More specifically, players will have a greater contact area with the entire skate, eliminating all negative space and providing a more comfortable and 360-degree connected fit overall.

LIGHTER WEIGHT ADVANTAGES


Moving from a traditional two-piece skate construction to a one-piece skate means that components and materials are taken out of the boot, making it lighter and boosting performance.

A two-piece boot has a quarter package and an outsole underneath that is bonded with heavy materials like glue and nails.

In a one-piece boot, the outsole and bonding materials are taken out and the boot is fused as one seamless construction for a better fit and lighter weight. This step automatically enhances the performance of the skate.

TRANSFER

A one-piece boot has a significant impact on the energy transferred with every stride. While skating on a two-piece model puts stress on the skate's joints



SUPER TACKS ASI [......]

The skate that introduced the one-piece benefit to the hockey world and changed the game in 2016 is back with a whole new design, an enhanced fit and is loaded with high performance features.

Featuring the engineered and patented MonoFrame 360 technology — one of the most popular skate technologies in hockey — the new Super Tacks ASI pushes the limits even further on a skate that has already broken the barriers of fit and performance.

ONE-PIECE Benefit

A newly designed fully anatomical shape that molds to every inch of the player's foot and helps provide more foot-to-skate contact. The ultimate fit.



CARBON COMPOSITE FRAME

A one-of-a-kind carbon composite material that helps players generate extreme power in their skating stride.



SPEEDBLADE BLACK

A premium, oxide-treated runner that helps provide advanced performance, a longer edge life and higher resistance to corrosion.









[SKASI] [NEW]

SUPER TACKS ASI

SIZES D, EE ,IR 3-5.5

D EE FIIII/HALF 4-5.5 FULL/HALF

[SK9090] [NEW] *TACKS 9090*

FULL/HALF 6-10 EE D FULL/HALF FULL/HALF

PACKAGE

MONOFRAME 360 - ONE PIECE

One-piece boot frame increases the foot contact area with the entire skate boot.

FULL/HALF

PACKAGE

3D-LASTED TECHNOLOGY

High-precision ergonomic skate boot giving players an excellent, locked-in feel.

HEAT MOLDABLE

CARBON COMPOSITE MATERIAL

Premium carbon composite offers excellent energy transfer.

MATERIAL

CORE

LINER

ROCKETFRAME COMPOSITE NHL-caliber lightweight composite material.

ANATOMICAL

A form-fitting, 360-degree fit around the forefoot, heel and ankle.

SPEEDCORE 3 STIFFNESS

Super lightweight, rigid and thermo-formable core generating ultimate performance.

FIT

SPEEDCORE 3 STIFFNESS

Super lightweight, rigid and thermo-formable core generating ultimate performance.

TOTALDRI WITH DURAZONE ABRASION PROTECTION High performance moisture-wicking material keeps feet dry and skates light.

LINER

TOTALDRI PRO WITH DURAZONE ABRASION PROTECTION

High performance moisture-wicking material keeps feet dry and skates light.

COMFORT PAD

SMOOTH CONTOUR

Soft pad around collar of the boot for excellent foot

and ankle comfort.

COMFORT PAD

SMOOTH CONTOUR PRO

Dense pad around collar of the boot for superior foot and ankle comfort.

ANKLE PADDING MULTI DENSITY MEMORY FOAM

Symmetrical foam comfort pads wrap around player's foot

for customized fit and comfort.

ANKLE **PADDING**

MULTI DENSITY MEMORY FOAM

Asymmetrical foam comfort pads wrap anatomically around player's foot for customized fit and comfort.

TONGUE

TRITECH FLEX WITH MOLDED LACE-BITE PROTECTION

Advanced protection, comfort and the forward flex

players need.

TONGUE

TRITECH FLEX WITH MOLDED LACE-BITE PROTECTION

Advanced protection, comfort and the forward flex players need.

MIDSOLE

LIGHTWEIGHT COMPOSITE MIDSOLE Enhanced energy transfer platform for blade to boot interface.

MIDSOLE

LIGHTWEIGHT COMPOSITE MIDSOLE

Enhanced energy transfer platform for blade to boot interface.

OUTSOLE

EXTRA STIFF CARBON COMPOSITE WITH EXHAUST SYSTEM

Offers torsional rigidity to maximize energy transfer.

FOOTBED

RUNNER

CCM ORTHOMOVE

New customized arch support inserts allow players to enhance the fit of the skate.

ANATOMICAL RESPONSE

Provides support and comfort.

Proven durability with increased attack angle providing greater strides and cornering.

SPEEDBLADE BLACK

Premium blade with oxide treatment provides a harder runner with a longer edge life and excellent resistance HOLDER/ RUNNER

Proven durability with increased attack angle providing greater strides and cornering.

SPEEDBLADE BLACK

Premium blade with oxide treatment provides a harder runner with a longer edge life and excellent resistance to corrosion





[SK9080] [NEW]

TACKS 9080

SIZES FULL/HALF 6-10 EE D FULL/HALF 1-5.5

[SK9070] [NEW]

TACKS 9070

EE D 6-10 FULL/HALF FULL/HALF 1-5.5

ПІ	1/1		E	D
ŲИ	Н	Ш	LI	ı
DI	n	VI	13	Ľ
ΓH		NΑ	U	L

3D-LASTED TECHNOLOGY

High-precision ergonomic skate boot giving players an excellent, locked-in feel.

PACKAGE

MATERIAL

METAFRAME TECHNOLOGY

New ergonomic boot shaping system providing the best fit for this segment.

MATERIAL

ROCKETFRAME COMPOSITE

NHL-caliber lightweight composite material.

ROCKETFRAME COMPOSITE

NHL-caliber lightweight composite material.

CORE

SPEEDCORE 2 STIFFNESS

Lightweight, rigid and thermo-formable core generating excellent performance.

CORE

SPEEDCORE 2 STIFFNESS

Lightweight, rigid and thermo-formable materials generating excellent performance.

LINER

TOTALDRI WITH DURAZONE ABRASION PROTECTION

High performance moisture-wicking material keeps feet dry and skates light.

LINER

HD MICRO FIBER WITH DURAZONE ABRASION PROTECTION

High resistance to wear, while providing comfort and durability.

COMFORT PAD

SMOOTH CONTOUR

Soft pad around collar of the boot for excellent foot and ankle comfort.

COMFORT PAD

SMOOTH CONTOUR

Soft pad around collar of the boot for excellent foot and ankle comfort.

ANKLE PADDING

MULTI DENSITY MEMORY FOAM

Symmetrical foam comfort pads wrap around player's foot for customized fit and comfort.

ANKLE PADDING

MULTI DENSITY MEMORY FOAM

Symmetrical foam comfort pads wrap around player's foot for customized fit and comfort.

TONGUE

DUAL DENSITY FELT WITH

EMBOSSED LACE-BITE PROTECTION 10mm felt with reinforcement layers for increased comfort and protection.

TONGUE

7MM FELT WITH EMBOSSED LACE-BITE PROTECTION

Reinforcement layers for increased comfort and protection.

OUTSOLE

CONCAVE REINFORCED CLEAR TPU WITH EXHAUST SYSTEM

Rigid design that helps energy transfer.

OUTSOLE

CONCAVE REINFORCED TPU WITH EXHAUST SYSTEM

Rigid design that helps energy transfer.

FOOTBED

ANATOMICAL RESPONSE

Provides support and comfort.

FOOTBED

ANATOMICAL RESPONSE

Provides support and comfort.

Proven durability with increased attack angle providing greater strides and cornering.

HOLDER

Proven durability with increased attack angle providing greater strides and cornering.

RUNNER

HOLDER

Provides a long lasting edge for long term performance.

RUNNER

SB STAINLESS

Provides a long lasting edge for long term performance.



[SK9060B] [**NEW**]

HEAT MOLDABLE

TACKS 9060 SKATES

 SIZES
 SR
 6-12
 D
 FULL/HALF

 6-10
 EE
 FULL/HALF

 JR
 1-5.5
 D
 FULL/HALF

 3-5.5
 EE
 FULL/HALF

 Y7
 8-13
 D
 FULL/HALF

SPEEDBLADE BLACK

RUNNER

Premium blade with oxide treatment provides a harder runner with a longer edge life and excellent resistance to corrosion. SR + JR Only.

[SK9050] [NEW]

TACKS 9050 SKATES

SIZES SR 39-47 D FULL/HALF JR 33-38 D FULL/HALF [SK9040] [NEW] [PRE SHARPENED]

TACKS 9040 SKATES

SIZES SR 39-47 D FULL JR 33-38 D FULL VT 25-32 D FULL

11	8-13 D FULL				
QUARTER Package	METAFRAME TECHNOLOGY WITH SYNTHETIC COMPOSITE New ergonomic boot shaping system providing the best fit for this segment.	QUARTER Package	INJECTED TECHNOLOGY WITH SYNTHETIC COMPOSITE Durable boot with structural stiffness.	QUARTER Pagkage	INJECTED MESH TECHNOLOGY Durable boot with structural stiffness.
CORE	SPEEDCORE 1 STIFFNESS Lightweight, rigid and thermo-formable materials generating excellent performance.	LINER	HD MICRO FIBER Comfortable and high resistance to wear.	LINER	BRUSHED MICRO FIBER Comfortable and high resistance to wear.
LINER	HD MICRO FIBER WITH DURAZONE ABRASION PROTECTION High resistance to wear, while providing comfort and durability.	TONGUE	FELT TONGUE 7mm felt for comfort and protection.	TONGUE	FELT TONGUE 5mm felt tongue for comfort and protection.
TONGUE	7MM FELT WITH EMBOSSED LACE-BITE PROTECTION Reinforcement layers for increased comfort and protection	OUTSOLE	INJECTED Helps energy transfer with every stride.	OUTSOLE	INJECTED Solid energy transfer profile.
OUTSOLE	CONCAVE REINFORCED INJECTION WITH EXHAUST SYSTEM Rigid design that helps energy transfer.	FOOTBED	CCM FOOTBED Provides support and comfort.	FOOTBED	CCM FOOTBED Provides support and comfort.
FOOTBED	ANATOMICAL RESPONSE Provides support and comfort.	HOLDER/ Runner	SPEEDBLADE PRO Non replaceable stainless steel blade with elevated holder for increased attack angle.	HOLDER/ RUNNER	SPEEDBLADE PRO Non replaceable stainless steel blade with elevated holder for increased attack angle. Comes with a pre sharpened blades.
HOLDER	SB4.0 Proven durability with increased attack angle providing greater strides and cornering.				

RIBCOR 70K SKATE

Introducing the completely redesigned RIBCOR 70K skate. It was time for a change, which culminated in a fully revamped skate whose creation was founded on leading biomechanics research and substantial input from top NHL stars who choose this skate over any other.

The RIBCOR 70K features the innovative FlexFrame Technology which offers excellent forward flexion and lateral stability to provide players like Crosby. Duchene, Forsberg and Tatar with the most optimized skating stride in hockey.

FLEXFRAME TECHNOLOGY

Based on industry-leading biomechanics research conducted with top NHL stars, the FlexFrame Technology provides excellent forward flexion to allow players to generate power and lateral stability, which helps to maximize energy transfer with every stride.



LIGHTWEIGHT SKATE CONSTRUCTION

Premium composite materials help reduce the skate's weight by over 70 grams compared with the previous generation.



CONTOURED HEEL LOCK DESIGN

A new high-definition heel lock and ankle lock boot shape replaces the need for the previous generation's Pump while offering a flexible fit for all players.









[SK70K] **RIBCOR 70K SKATE**

SIZES	SR	6-12	D	FULL/HAL
		6-11	EE	FULL/HAL
	JR	4-5.5	D, EE	FULL/HAL
	VT	Ω-13	n	CHILL

ISKBBKI RIBCOR 68K SKATE

SIZES	SR	6-12	D	FULL/HAL
		6-10	EE	FULL/HAL
	JR	3-5.5	EE	FULL/HAL

QUARTER PACKAGE	COMPOSITE QUARTER 3D-lasted quarter with ultimate forward fl xion and lateral stability design, maximizing the skater's stride.	QUARTER Pagkage	COMPOSITE QUARTER 3D-lasted quarter with ultimate forward fl exion and lateral stability design, maximizing the skater's stride.
FIT	FLEXIBLE FIT Provides a contoured and snug fit for all players.	CORE	FLEXFRAME TECHNOLOGY Flexion zones in the eyelet area, combined with strategic reinforcements in the rest of the core offers a bio-mechanically correct stride.
CORE	FLEXFRAME TECHNOLOGY Flexion zones in the eyelet area, combined with strategic reinforcements in the rest of the core offers a bio-mechanically correct stride.	LINER	TOTALDRI LINER WITH DURAZONE ABRASION PROTECTION High performance moisture-wicking material keeps feet dry and skates light.
LINER	TOTALDRI LINER WITH DURAZONE ABRASION PROTECTION High performance moisture-wicking material keeps feet dry and skates light.	COMFORT PAD	SMOOTH CONTOUR PRO Soft pad around collar of the boot for superior foot and ankle comfort.
GOMFORT PAD	SMOOTH CONTOUR PRO Soft pad around collar of the boot for superior foot and ankle comfort.	ANKLE PADDING	MULTI-DENSITY MEMORY FOAM Symmetrical foam comfort pads wrap anatomically around player's foot for customized fit and comfort.
ANKLE PADDING	MULTI-DENSITY MEMORY FOAM Symmetrical foam comfort pads wrap anatomically around player's foot for customized fit and comfort.	TONGUE	FELT TONGUE WITH EMBOSSED LACE-BITE PROTECTION 7mm felt with reinforcement layers for increased comfort and protection.
TONGUE	TRITECH PRO TONGUE WITH MOLDED LACE-BITE PROTECTION Three-layered, 7mm felt with HDPE foam and injected lace-bite prevention zone for increased comfort and protection.	OUTSOLE	REINFORCED COMPOSITE Stiff profile that helps generate energy transfer.
MIDSOLE	LIGHTWEIGHT COMPOSITE MIDSOLE Enhanced energy transfer platform for blade to boot interface.	FOOTBED	CCM ANATOMICAL RESPONSE Provides great support and comfort.
OUTSOLE	EXTRA STIFF CARBON COMPOSITE WITH EXHAUST SYSTEM Offers torsional rigidity to maximize energy transfer.	HOLDER	SPEEDBLADE 4.0 Proven durability with increased attack angle providing greater strides and cornering.
FOOTBED	GRIPTONITE Locks a player's foot in the skate while providing excellent support and comfort.	RUNNER	SPEEDBLADE STAINLESS STEEL Provides a long lasting edge for long term performance.

SPEEDBLADE 4.0
Proven durability with increased attack angle providing greater strides and cornering.

HOLDER/ Runner SPEEDBLADE BLACK

Premium blade with oxide treatment provides a harder runner with a longer edge life and excellent resistance to corrosion.





[SK66K]

(HEAT MOLDABLE)

RIBCOR 66K SKATES

 SIZES
 SR
 6-12
 D
 FULL/HALF

 6-10
 EE
 FULL/HALF

 JR
 1-5.5
 D
 FULL/HALF

[SK64K]

HEAT MOLDABLE

RIBCOR 64K SKATES

 SIZES
 SR
 6-12
 D
 FULL/HALF

 6-10
 EE
 FULL/HALF

 JR
 1-5.5
 D
 FULL/HALF

 Y7
 8-13
 D
 FULL

QUARTER Package	INJECTED WITH COMPOSITE MESH SKIN Durable boot with structural stiffness.	QUARTER Package	INJECTED WITH COMPOSITE SKIN Durable boot with structural stiffness.
LINER	HEAVY DUTY MICRO-FIBER Comfortable and high resistance to wear.	LINER	HEAVY DUTY MICRO-FIBER Comfortable and high resistance to wear.
TONGUE	FELT TONGUE WITH EMBOSSED LACE-BITE PROTECTION 7mm felt with reinforcement layers for increased comfort and protection.	TONGUE	FELT TONGUE WITH EMBOSSED LACE-BITE PROTECTION 7mm felt with reinforcement layers for increased comfort and protection.
OUTSOLE	REINFORCED INJECTED OUTSOLE WITH EXHAUST SYSTEM Solid energy transfer profile.	OUTSOLE	INJECTED OUTSOLE WITH EXHAUST SYSTEM Solid energy transfer profile.
FOOTBED	CCM ANATOMICAL RESPONSE Provides great support and comfort.	FOOTBED	CCM ANATOMICAL RESPONSE Provides great support and comfort.
HOLDER	SPEEDBLADE 4.0 Proven durability with increased attack angle providing greater strides and cornering.	HOLDER	SPEEDBLADE 4.0 Proven durability with increased attack angle providing greater strides and cornering.
RUNNER	SPEEDBLADE STAINLESS STEEL Provides a long lasting edge for long term performance.	RUNNER	SPEEDBLADE STAINLESS STEEL Provides a long lasting edge for long term performance.



JETSPEED FTI

The JetSpeed FTI is the first ever one-piece boot frame skate in the JetSpeed family. Featuring LITEFRAME 360 technology, the JetSpeed FTI is a highly refined skate designed with leading-edge engineering to help maximize a player's speed on the ice.

Its ultra-lightweight structure makes it the lightest pro-caliber JetSpeed skate to date. The monocoque construction gives players two critical benefits: A complete 360-degree piece wraps around and underneath the foot for a customized fit, and a seamless direct energy transfer platform helps generate more speed with every stride.

LITEFRAME 360 TECHNOLOGY

Lightweight one-piece composite boot frame that provides players with a close and tapered fit around the entire foot. The technology also eliminates the need for an outsole, helping the player generate extreme speed.



TOTALDRI PRO LINER

Specialized premium material designed to wick away moisture quickly and efficiently, to keep feet dry and skates light.



SPEEDBLADE HYPERGLIDE

Polished steel blade that helps provide advanced performance and glide efficiency.









[SKFTI]

JETSPEED FTI

SIZES FULL/HALF 6-11 FF FIIII/HALF 4-5.5 D, EE FULL/HALF ΥT

JETSPEED FT390

SIZES	SR	6-12	D	FULL/HAL
		6-10	EE	FULL/HAL
	JR	1-5.5	D	FULL/HAL
		4-5.5	EE	FULL/HAL

PACKAGE

ROCKETFRAME COMPOSITE WITH LITEFRAME 360 TECHNOLOGY

One-piece boot frame providing a 360-degree fit and an unprecedented direct energy transfer system.

PACKAGE

ROCKETFRAME COMPOSITE

3D-lasted lightweight composite boot with pro ergonomic shape providing excellent heel lock and speed generation.

FIT

TAPERED FIT

Provides players with a close, 360-degree tapered fit around and under the foot.

FIT

CORE

Provides players with a close, tapered fit around the foot.

CORE

SPEEDCORE 3

Super lightweight, rigid and thermo-formable core generating ultimate performance.

SPEEDCORE 3

Super lightweight, rigid and thermo-formable core generating ultimate performance.

LINER

TOTALDRI PRO LINER WITH DURAZONE ABRASION PROTECTION

High performance moisture-wicking material keeps feet dry and skates light.

LINER

TOTALDRI PRO LINER WITH DURAZONE ABRASION PROTECTION

High performance moisture-wicking material keeps feet dry and skates light.

COMFORT PAD

SMOOTH CONTOUR PRO

Soft pad around collar of the boot for superior foot and ankle comfort.

COMFOR PAD

SMOOTH CONTOUR PRO

Soft pad around collar of the boot for superior foot and ankle comfort.

ANKLE **PADDING**

MULTI-DENSITY MEMORY FOAM

Asymmetrical foam comfort pads wrap anatomically around player's foot for customized fit and comfort.

ANKLE PADDING

MULTI-DENSITY MEMORY FOAM

Asymmetrical foam comfort pads wrap anatomically around player's foot for customized fit and comfort.

TONGUE

TRITECH TONGUE WITH MOLDED LACE-BITE PROTECTION

Molded to players' feet and high ankles, with enhanced lace-bite protection.

TONGUE

TRITECH TONGUE WITH MOLDED LACE-BITE PROTECTION

Molded to players' feet and high ankles, with enhanced lace-bite protection.

OUTSOLE

LIGHTWEIGHT COMPOSITE MIDSOLE

Enhanced energy transfer platform for blade to boot interface.

MIDSOLE

LIGHTWEIGHT COMPOSITE MIDSOLE

Enhanced energy transfer platform for blade to boot interface.

CCM CUSTOM FOOTBED (POWERED BY CURREXSOLE)

Customized arch support provides an increased area of contact with the skate for maximized performance.

EXTRA STIFF CARBON COMPOSITE WITH EXHAUST SYSTEM

Offers torsional rigidity to maximize energy transfer.

HOLDER

SPEEDBLADE 4.0

Proven durability with increased attack angle providing greater strides and cornering.

FOOTBED

AIR SYSTEM FOOTBED Lightweight comfort footbed with aeration vents.

RUNNER

SPEEDBLADE HYPERGLIDE

High performance polished steel blade for greater glide efficiency and a longer edge life.

RUNNER

SPEEDBLADE 4.0

Proven durability with increased attack angle providing greater strides and cornering.

SPEEDBLADE HYPERGLIDE

High performance polished steel blade for greater glide efficiency and a longer edge life.





[SK380J] **JETSPEED FT380**

6-12 7-10 1-5.5 D EE D FULL/HALF FULL/HALF FULL/HALF

[SK870J] **JETSPEED FT370 SKATE**

6-12 7-10 3-5.5 FULL/HALF FULL/HALF FULL/HALF EE EE

	ARTER CKAGE	ROCKETFRAME COMPOSITE 3D-lasted lightweight composite boot with pro ergonomic shape providing excellent heel lock and speed generation.	QUARTER Package	ROCKETFRAME COMPOSITE 3D-lasted lightweight composite boot with pro ergonomic shape providing excellent heel lock and speed generation.
COF	RE	SPEEDCORE 2 Lightweight, rigid and thermo-formable core generating excellent performance.	CORE	SPEEDCORE 1 Lightweight and thermo-formable core generating excellent performance.
LINI	IER	TOTALDRI LINER WITH DURAZONE ABRASION PROTECTION High performance moisture-wicking material keeps feet dry and skates light.	LINER	HEAVY DUTY MICRO-FIBER WITH DURAZONE ABRASION PROTECTION Comfortable and high resistance to wear.
CON PAD	MFORT D	SMOOTH CONTOUR PRO Soft pad around collar of the boot for excellent foot and ankle comfort.	COMFORT PAD	SMOOTH CONTOUR PRO Soft pad around collar of the boot for excellent foot and ankle comfort.
ANN PAD	KLE DDING	MULTI-DENSITY MEMORY FOAM Symmetrical foam comfort pads wrap around player's foot for customized fit and comfort.	ANKLE Padding	MULTI-DENSITY MEMORY FOAM Symmetrical foam comfort pads wrap around player's foot for customized fit and comfort.
TON	NGUE	FELT TONGUE WITH EMBOSSED LACE-BITE PROTECTION 7mm felt with reinforcement layers for increased comfort and protection.	TONGUE	FELT TONGUE WITH EMBOSSED LACE-BITE PROTECTION 7mm felt with reinforcement layers for increased comfort and protection.
0U1	TSOLE	REINFORCED CLEAR TPU INJECTED OUTSOLE WITH EXHAUST SYSTEM Rigid design that helps transfer energy.	OUTSOLE	REINFORCED INJECTED OUTSOLE WITH EXHAUST SYSTEM Rigid design that helps transfer energy.
F00	OTBED	CCM ANATOMICAL RESPONSE Provides great support and comfort.	FOOTBED	CCM ANATOMICAL RESPONSE Provides great support and comfort.
HOL	LDER	SPEEDBLADE 4.0 Proven durability with increased attack angle providing greater strides and cornering.	HOLDER	SPEEDBLADE 4.0 Proven durability with increased attack angle providing greater strides and cornering.
RUI	NNER	SPEEDBLADE STAINLESS STEEL Provides a long lasting edge for long term performance.	RUNNER	SPEEDBLADE STAINLESS STEEL Provides a long lasting edge for long term performance.



[SK360J]

JETSPEED FT360

FULL/HALF FULL/HALF FULL/HALF FULL 6 - 12 6 - 11 1 - 5.5 8 - 13 D EE EE D

[SK350J] **JETSPEED FT350**

SR 39-47 D FULL JR 33-38 D FULL

[SK340J]

JETSPEED FT340

SR 39-47 D JR 33-38 D YT 25-32 D FULL FULL FULL

QUARTER Package	INJECTED WITH COMPOSITE SKIN Durable boot with structural stiffness.	QUARTER Package	INJECTED WITH COMPOSITE SKIN Durable boot with structural stiffness.	QUARTER Package	INJECTED WITH MESH FORM SKIN Durable boot with structural stiffness.
LINER	HEAVY DUTY MICRO-FIBER WITH DURAZONE ABRASION PROTECTION Comfortable and high resistance to wear.	LINER	HEAVY DUTY MICRO-FIBER Comfortable and high resistance to wear.	LINER	BRUSHED MICRO-FIBER Provides comfort and a resistance to wear and tear.
TONGUE	FELT TONGUE WITH EMBOSSED LACE-BITE PROTECTION 7mm felt with reinforcement layers for increased comfort and protection.	TONGUE	FELT TONGUE 7mm felt for comfort and protection.	TONGUE	FELT TONGUE 5mm felt tongue for comfort and protection
OUTSOLE	INJECTED OUTSOLE WITH EXHAUST SYSTEM Helps energy transfer with every stride.	OUTSOLE	INJECTED OUTSOLE Helps energy transfer with every stride.	OUTSOLE	INJECTED OUTSOLE Helps energy transfer with every stride.
FOOTBED	CCM ANATOMICAL RESPONSE Provides support and comfort.	FOOTBED	CCM FOOTBED Provides support and comfort.	FOOTBED	CCM FOOTBED Provides support and comfort.
HOLDER	SPEEDBLADE 4.0 Proven durability with increased attack angle providing greater strides and cornering.	HOLDER/ RUNNER	SPEEDBLADE PRO Non replaceable stainless steel blade with elevated holder for increased attack angle.	HOLDER/ RUNNER	SPEEDBLADE PRO Non replaceable stainless steel blade with elevated holder for increased attack angle
RUNNER	SPEEDBLADE STAINLESS STEEL Provides a long lasting edge for long term performance.				

RECREATIONAL SKATES



[SR 349 3602 / GR 349 3601]

PIROUETTE RECREATIONAL SKATE

SIZES

WN

35 - 41 25 - 3*1*



[SKRRGG]

GLITTER GIRL RECREATIONAL SKATE

SIZE

8 -

- 4

EU SIZING 26-35

FULL

SPEGS.	NICKEL PLATED CARBON STEEL WITH "PIC".	SPECS.	WATER-RESISTANT SYNTHETIC
	SYNTHETIC LEATHER OUTSOLE.		PADDED BRUSHED MICRO FIBER
	SINGLE FOOTBED AND BRUSHED NYLON LINER.		DUAL-DENSITY MEMORY COMFORT FOAM
			LIGHTWEIGHT INJECTED OUTSOLE
			ARTISTIC STYLE BLADE WITH TOE-PICK

NICKEL-PLATED STEEL

RECREATIONAL SKATES



[349 0061]

LINER

TYKE EXPANDABLE RECREATIONAL SKATE

SITES 26-29 30-32 34-3



[349 0050]

TYKE RECREATIONAL SKATE

SIZES 24-25, 26-27, 28-29, 30-32

BLADE	PLASTIC INJECTED BLADE	SPECS.	PLASTIC INJECTED BLADE
BOOT	EXPANDABLE 2-PIECE MOLDED PVC SHELL		2-PIECE MOLDED PVC SHELL

REMOVABLE BRUSHED VELVET LINER

SKATE ACCESSORIES

[HRSBHG]

SB +4.0 HOLDER & RUNNER

PAIR



[RSBB]

SPEEDBLADE BLACK

OXIDE STEEL **PAIR**



[RHG]

SPEEDBLADE HYPERGLIDE

POLISHED STEEL PAIR



[HSB]

SB +4.0 HOLDER

LEFT / RIGHT



[RSBP2M]

SPEEDBLADE +2MM

STAINLESS STEEL

PAIR



[RSB]

SPEEDBLADE STAINLESS

REGULAR STEEL

PAIR



BLADE SIZE CHART

MEN SKATE GUIDE US SKATE SIZE EURO SIZE Foot Lenght Blade Size

5 3 4 4.5 5.5 3.5 5 JUNIOR 32.5 34 35 36 36.5 37.5 38.5 39 209 217 225 230 234 238 242 248 215 221 230 238 238 247 255 255

6 6.5 7 7.5 8 8.5 9 9.5 10 10.5 11 11.5 12 13 40 40.5 41 42 42.5 43 44 44.5 45 45.5 46 47 49 252 256 260 265 269 273 277 281 286 290 294 298 303 312 263 263 271 271 271 280 280 287 287 295 295 304 304 312

WOMEN SKATE GUIDE US SKATE SIZE Euro Size Foot Lenght

9 10 11 12 13 23 24 26 27 28 30 145 153 173 181 189 165

	1	5	3	4	5	6	7	8	9	10
WUMEN	31	32	33	34.5	36	37.5	39	40.5	42	43
8	197	205	213	221	230	238	248	256	265	273

SPEEDBLADE

2016-17 MODELS Boot Blade Length 1 1.5 2 2.5 3 3.5 4 4.5 5 5.5 215 221 230 238 247

SENIOR	6	6.5	7	7.5	8	8.5	9	9.5	10	10.5	11	11.5	12
SS	25	5	26	3	5.	271		30	2	B7	2	95	304

2016-17 MODELS Boot Blade Length

JUNIOR	1	1.5	5	2.5	3	3.5	4	4.5	5	5.5
	215	21	21	23	30	23	18	51	1 7	255

IOR	6 255	6.5	7	7.5	8	8.5	9	9.5	10	10.5	11	11.5	12	13
SEA	255	26	3	5.	71	28	80	28	37	56	95	30)4	312

SKATE ACCESSORIES

[ORTHMV]

CCM ORTHOMOVE HOCKEY INSOLES

FEATURING CUSTOM ARCH SUPPORT INSERTS AND POWERGRID TECHNOLOGY



[MS602]

CCM SKATE REPLACEMENT SCREWS



[ACUPLU]

SKATE OVEN



[BRANOK]

BRANNOCK





TOTAL SHOT TIME = [LOAD TIME + UNLOAD TIME] + PUCK FLIGHT TIME

WHERE DO YOU SHOOT?

Shooting is broken down into 3 phases: LOADING, UNLOADING, and PUCK FLIGHT TIME.

- > **Maximum Power** > Longer loading time leads to more energy storage and greater puck speed and acceleration.
- > **Maximum Quickness** > Quick release shots reduce loading/unloading time to minimize time to release.

SPLIT POINT

Using Shooting Performance Lab data, CCM has broken down the offensive zone for the player and identified a key Split Point to identify where the player benefits of each shot :

Above the split point, maximum **speed** is required to get the puck to the net faster

Below the split point, maximum **quickness** is required to get the puck to the net faster



The energy stored by the longer loading period benefits players looking for maximum power.



Hinge effect concentrates loading zone for players looking for blend of speed and response.



Short loading period benefits players looking for quickness of release.



MID KICK POINT

Stiff bottom of the shaft for more control with a softer mid-section to maximize loading and power.

XX-STIFF

A very stiff blade which is reinforced at the heel and toe to provide unparalleled accuracy and durability.





JETSPEED

HYBRID KICK POINT

Optimized flex zones create a hinge for greater power and speed.



REGULAR

The addition of a dampening layer on the face of the blade provides a new feel for great control





RIBCORE

LOW KICK POINT

Gradual decrease in stiffness in the bottom of the shaft to maximize ease of loading and quick releases.



STIFF

The ideal stiffness level to maximize feel while not compromising quick releases.





JETSPEED [NEW]

Developed for the speed of today's game, the new JetSpeed stick features a hybrid kick point, a new geometry and the Jetstream blade. The new hybrid kick point creates a power hinge effect allowing the player to more fully load the shaft without any twist occurring in

the shaft without any twist occurring in
the shaft. The new JetSpeed shape provides a unique combination
of comfort and control while the JetStream blade employs CCM's patented
multi-channel blade and proprietary dampening material

to achieve a blend of lightweight and feel. The final structure is reinforced with Sigmatex spread-tow technology from top to bottom, making it one of the most advanced products in the marketplace.

HYBRID Kick Point

Optimized stiffness "bump" creates a hinge effect for greater power and control. Engineered soft taper for increased speed.

Sigmatex spread-tow technology



NEW JETSPEED SHAFT DIMENSIONS

Rounded corners and convex top/bottom to follow the contours of your hand. Concave sides for greater control.

Seamless taper for optimized release.

JETSTREAM BLADE WITH DAMPENING LAYER TECHNOLOGY

CCM's patented multi-channel blade for precision and consistency. Proprietary dampening material to achieve a blend of lightweight and feel. Sigmatex spread-tow structure + textured face.





OFFERING

SR - 105 / 62" INT - 65 / 57" P28 / P29 / P30 P28 / P29 SR - 95 / 62" INT - 55 / 55" P19 / P28 / P29 / P30 P28 / P29 / P30 JR - 50 / 52" SR - 85 /60" P19 / P28 / P29 / P30 P28 / P29 / P30 JR - 40 / 49" SR - 75 / 60" P19 / P28 / P29 / P30 P28 / P29 / P30 SR - 70 / 60" YT - 30 / 45" P19 / P28 / P29 / P30 P29

[HSJS] [NEW] JETSPEED STICK

BLADE

MATERIAL

HYBRID KICKPOINT

The new kick point creates a hinge effect which allows for greater KICK POINT power while featuring a soft taper zone for increased speed

> JETSTREAM BLADE CONSTRUCTION WITH DAMPENING LAYER TECHNOLOGY Featuring a multi-channel blade with a dampening layer on the entire face to achieve a unique blend of lightweight, feel and consistency.

JETSPEED SHAFT WITH DOUBLE-CONCAVE DIMENSIONS The new geometry offers a smooth transition area to maximize bending and efficiently transfer the energy stored. SHAFT DESIGN

SIGMATEX

An exclusive spread tow fabric developed by one of the world's leaders in composite technology that is not only ultra-lightweight, but very strong due its high tension weaving process.

OFFERING

SR - 95 / 62" P19 / P28 / P29 / P30

SR - 85 / 60" P19 / P28 / P29 / P30

SR - 75 / 60" P19 / P28 / P29 / P30

SR - 70 / 60" P19 / P28 / P29 / P30 INT - 65 / 57" P28 / P29

JR - 50 / 52" P28 / P29

JR - 40 / 49" P28 / P29 [HSJSPO] [NEW] JETSPEED PRO

HYBRID KICKPOINT

KICK POINT The new kick point creates a hinge effect which allows for greater power while featuring a soft taper zone for increased speed.

JETSTREAM BLADE BLADE CCM's patented multi-channel blade for precision and consistency.

JETSPEED SHAFT WITH DOUBLE-CONCAVE DIMENSIONS The new geometry offers a smooth transition area to maximize bending and efficiently transfer the energy stored. SHAFT DESIGN

12K WOVEN CARBON ON BLADE AND C6 WEAVE ON SHAFT MATERIAL

Provides great all around stiffness and strength for added durability on the shaft and blade.

OFFERING

P28 / P29

INT - 65 / 57"

P28 / P29

SR - 95 / 59"	JR-50/52"
P28 / P29	P28 / P29
SR - 85 / 59"	JR-40/49"
P28 / P29	P28 / P29
SR - 75 / 59"	

[HSJS370] [NEW] JETSPEED 370

KICK POINT	HYBRID KICKPOINT The new kick point (

The new kick point creates a hinge effect which allows for greater power while featuring a soft taper zone for increased speed.

BLADE Designed to provide feel and consistency.

SHAFT DESIGN T-GEOMETRY
Our more traditional geometry featuring slightly squarer corners.

C6 WEAVE ON BLADE

MATERIAL Provides great all around stiffness and strength for added durability on the blade.

OFFERING

P29

SR-85/59"P29

INT-65/57"

JR-40/49"
P29

INT-65/57"

Y1-20/43"

P29

[HSJS350] [NEW]
JETSPEED 350

HYBRID KICKPOINT

KICK POINT

The new kick point creates a hinge effect which allows for greater power while featuring a soft taper zone for increased speed.

BLADE JS3 BLADE
Designed to provide feel and consistency.

SHAFT DESIGN Our more traditional geometry featuring slightly squarer corners.



RIBCOR TRIGGER² PMT STICK

The Ribcor franchise keeps gaining loyal followers due to its proven performance, and the Ribcor Trigger² is no exception. With an improved taper and optimal flex ratio, the ease of loading and the quickness of release is unlike anything in the market. The addition of an enhanced flex zone in the upper shaft also allows players to load more energy by using their top hand as a lever. When all these new features are combined with Sigmatex spread-tow technology, what you get is our best-performing Ribcor stick to date.

IMPROVED TAPER

The seamless taper profile offers a smooth transition area which helps optimize the low kick flex profile. The shape has been engineered to allow for greater vertical bending in the lower taper area for maximum shooting efficiency.

OLD TAPER

NEW TAPER

OPTIMAL VERTICAL FLEX PROFILE

Optimized vertical flex profile allows players to move the puck into shooting position with greater ease. This means players can bring their stick in close to the body when loading before exploding on the release.

CROSSBOW EFFECT

Developed directly from data acquired from the performance lab, the Ribcor Trigger² profile features an enhanced flex zone in the upper third of the shaft to allow players to store maximum energy in the upper and lower parts of the shaft and thus create a crossbow effect while shooting.





OFFERING

SR - 75 / 60"

SR - 105 / 62" P28 / P29 SR - 95 / 62" P19 / P28 / P29 / P30 SR - 85 / 60" P19 / P28 / P29 / P30

P19 / P28 / P29 / P30 SR - 70 / 60" P19 / P28 / P29 / P30

INT - 65 / 57" P28 / P29 / P30

INT - 55 / 55" P28 / P29 / P30

JR - 50 / 52" P28 / P29 / P30

JR - 40 / 49" P28 / P29 / P30 [HSRIB5]

SHAFT

RIBCOR TRIGGER² PMT

OPTIMIZED RIBCOR LOW KICK KICK POINT

The ease and quickness of release of a low kick with an enhanced flex zone in the upper third of the shaft to allow players to store maximum energy.

FLEX RATIO OF 1 TO 1.85

Optimized vertical flex profile allows player to move the puck into shooting FLEX RATIO position with greater ease before exploding on the release.

POPMATRIX TECHNOLOGY WITH RE-ENGINEERED TAPER

The new geometry offers a smooth transition area to maximize bending and efficiently transfer the energy stored. CONSTRUCTION

ASCENT BLADE 3

Lighter blade that features tactile blade surface for heightened puck feel BLADE

and added reinforcement in the heel and toe.

ENGINEERED FOR PERFORMANCE

Manufactured from the lowest fiber areal weight carbon in the industry to optimize performance, minimize weight, and maximize strength.

SIGMATEX

An exclusive spread tow fabric developed by one of the world's leaders in MATERIAL composite technology that is not only ultra-lightweight, but very strong

due its high tension weaving process.

OFFERING

INT - 65 / 57" SR -105 / 62" P28 / P29 P28 / P29

SR - 95 / 62" P19 / P28 / P29 / P30

SR - 85 / 60" P19 / P28 / P29 / P30

SR - 75 / 60" P19 / P28 / P29 / P30

SR - 70 / 60" P19 / P28 / P29 / P30

JR - 50 / 52" P28 / P29

JR - 40 / 49" P28 / P29

[HSRCPO]

BLADE

MATERIAL

RIBCOR PRO PMT

LOW KICK POINT KICK POINT

Easy to load for a quick and surprising release.

FLEX RATIO OF 1 TO 1.85

Optimized vertical flex profile allows player to move the puck into shooting position with greater ease before exploding on the release. FLEX RATIO

POPMATRIX TECHNOLOGY WITH RE-ENGINEERED TAPER

The new geometry offers a smooth transition area to maximize bending CONSTRUCTION and efficiently transfer the energy stored.

ASCENT BLADE

Optimized stiffness profile that goes from softer in the heel to extra stiff at the toe for a great combination of feel and quick release.

C6 WEAVE ON SHAFT AND BLADE

Provides great all around stiffness and strength for added durability on the shaft and blade.

OFFERING

SR - 95 / 59"	JR-50/52"
P28 / P29	P28 / P29
SR - 85 / 59"	JR-40/49"
P28 / P29	P28 / P29

SR - 75 / 59" P28 / P29

INT - 65 / 57" P28 / P29

[HSRC64]

CONSTRUCTION

RIBCOR 64K

KICK POINT

Easy to load for a quick and surprising release.

POPMATRIX TECHNOLOGY WITH RE-ENGINEERED TAPERThe new geometry offers a smooth transition area to maximize bending and efficiently transfer the energy stored.

ASCENT BLADE

Optimized stiffness profile that goes from softer in the heel to extra stiff at the toe for a great combination of feel and quick release. BLADE

RIBCOR

RIBCOR

C6 WEAVE ON BLADE

Provides great all around stiffness and strength for added durability on the blade. MATERIAL

OFFERING

JR - 50 / 52" SR - 85 / 59° P29

INT - 65 / 57" JR - 40 / 49" P29 P29

[HSRC62]

BLADE

RIBCOR 62K

LOW KICK POINT KICK POINT

Easy to load for a quick and surprising release.

EASY TO LOAD TECHNOLOGY CONSTRUCTION

A unique layup that mirrors the RIBCOR shaft.

SXX2 BLADE

The blade's stiffness goes from stiff in the heel to extra stiff in the toe for that quick release.



SUPER TACKS 2.0 STICK

The Tacks line has proven itself with its consistent performance through the years. The Super Tacks 2.0 stays true to that while pushing performance and durability levels further, thanks to our partnership with Sigmatex, a global leader in performance composite fiber.

The kick point has also been improved to provide better feel on passes while ensuring great loading on wrist shots and slap shots. Lastly, the blade is extremely stiff, allowing players to hit their target more consistently and significantly improving their shooting accuracy.

The Super Tacks 2.0 redefines what all-around performance means.

PERFORMANCE COMBINED WITH DURABILITY

Our new partnership with Sigmatex allows us to achieve new performance and strength levels due to the company's tried and true carbon weave, which is also used on performance race cars and military equipment.



MORE RESPONSIVE MID KICK POINT

Players will get the same benefits from the two distinct loading zones, one softer for wrist shots and one stiffer for slap shots, and will also enjoy the advantage of having a more responsive taper to improve the feel on passes.



UNPARALLELED Shooting accuracy

The blade of the SuperTacks 2.0 is very stiff, making the opening angle very slim, which allows players to be more consistently accurate. The addition of Sigmatex fibers not only provides stiffness, but also helps to increase durability.





OFFERING INT - 65 / 57" SR - 105 / 62" P28 / P29 / P30 P28 / P29 INT - 55 / 55" SR - 95 / 62" P28 / P29 / P30 P19 / P28 / P29 / P30 SR - 85 / 60" JR - 50 / 52" P19 / P28 / P29 / P30 P28 / P29 / P30 SR - 75 / 60" JR-40/49" P19 / P28 / P29 / P30 P28 / P29 / P30 SR - 70 / 60" YT - 30 / 45" P19 / P28 / P29 / P30

[HSSTK2] **SUPER TACKS 2.0**

An exclusive spread tow fabric developed by one of the world's leading developers of composite solutions that is not only ultra-lightweight, but very strong due its near zero wrinkling during the assembly. MATEIRAL RESPONSIVE DUAL FLEX PROFILE Mid kick point with two optimized loading zones, one for wrist shots and one for slap shots, while making the bottom of the taper a little bit KICK POINT softer for a more responsive feel.

REINFORCED BUMPER TECHNOLOGY Increase in the strength of the shaft by adding material in the slash zone for uncompromising durability. SHAFT

> **ACU2 BLADE** A unique layup with textured surface, which allows us to have an extremely light blade while maintaining its stiffness for a more accurate

OFFERING

SR - 105 / 62" P28 / P29

SR - 95 / 62" P19 / P28 / P29 / P30

SR - 85 / 60" P19 / P28 / P29 / P30

SR - 75 / 60" P19 / P28 / P29 / P30

SR - 70 / 60" P19 / P28 / P29 / P30

BLADE

SUPER TACKS 2.0 TEAM

WEIGHT	465 GRAMS
SHAFT	BUMPER TECHNOLOGY Reinforcements molded into the corners of the shaft for improved durability and consistency.
BLADE	XX-STIFF FOAM BLADE An extremely light blade with great stifness for great accuracy.
GRIP	FULL GRIP Improved control and feel.



OFFERING

SR - 85 / 60"	JR-50/52"
P28 / P29	P28 / P29
SR - 75 / 60"	JR-40/49 "
P28 / P29	P28 / P29

INT - 65 / 57" P28 / P29

[HS7092]

TACKS 7092

KICK POINT	DUAL FLEX PROFILE Mid kick point with two optimized loading zones, one for wrist shots and one for slap shots.			
SHAFT	BUMPER TECHNOLOGY Reinforcements molded into the corners of the shaft for improved durability and consistency.			
BLADE	ULTRA ATTACKFRAME BLADE A lightweight blade with high torsional and bending stiffness for accurate shooting and passing.			

FULL GRIP GRIP

Improved control and feel.

OFFERING

50 / 52
/ P29

JR - 40 / 49" SR - 85 / 59" P28 / P29 P28 / P29

P28 / P29 INT - 65 / 57" P28 / P29

SR - 75 / 59"

[HS5092]

TACKS 5092

MID	KICK	POINT

KICK POINT The all in-one flex profile, great loading for both wrist shots and slap shots due to its two different stiffness zones.

ULTRA ATTACKFRAME BLADE

BLADE A lightweight blade with high torsional and bending stiffness for accurate shooting and passing.

FULL GRIP GRIP

Improved control and feel.

OFFERING

SR - 85 / 59" P29

INT - 65 / 57" P29

JR-40/49" P29

YT-20/43"

[HS3092]

TACKS 3092

MID KICK POINT
The all in-one flex profile, great loading for both wrist shots and slap shots due to its two different stiffness zones. KICK POINT

ATTACKFRAME BLADE BLADE

A high stiffness for accurate shooting and passing.

FULL GRIP GRIP

Improved control and feel.

ULTIMATE SHAFT

[HSULT] OFFERING

SR FLEX 85 P29

JR FLEX 50 P29

YTH FLEX 35 P29

KID FLEX 20 Straight

BLADE

ULTIMATE ABS CORE

Great durability on a variety of surfaces.

MULTI-LAM CONSTRUCTION
Very strong and durable with a long lasting glossy finish.







[BLCRO] **CROSSOVER BLADE** OFFERING

SENIOR

P5 / P19 / P21 / P23

JUNIOR P19 / P23

BLADE

SHAFT

FIBERGLASS REINFORCED WITH ABS CORE

Very high durability with good feel.

STANDRAD HOSEL

Fits with a traditinal shaft



[ENDPLU]

END PLUG

HOSEL

4 INCH COMPOSITE END PLUG



[SR 374 1402 / JR 374 1401]

WOOD END PLUG

HOSEL

4 INCH WOODEN END PLUG

PLAYER CURVES & FLEX CHART



P19

POSITION HEEL SIZE MEDIUM **OPENESS** SLIGHTLY OPENED **BENEFITS**

MID CURVE PROVIDES CONTROL AND ACCURACY





(BAUER P92 / WARRIOR W03 / TRUE TC2 / EASTON E/P3 / SHERWOOD PP26)

POSITION SIZE BIG **OPENESS** OPENED **BENEFITS**

THE ALL-IN-ONE. ACCURATE PASSING, GOOD CONTROL AND A HARD SHOT.





MCDAVID - P28 (186-2)

(BAUER P28 / WARRIOR W28 / EASTON E28 / TRUE TC3)

POSITION MID/TOE SIZE BIG **OPENESS** OPENED

BENEFITS

GREAT FOR TOE DRAGS AND HITTING THE TOP SHELF.





(BAUER P28 / WARRIOR W28 / EASTON E28 / TRUE TC3)

BENEFITS

POSITION SIZE **OPENESS**

MID MEDIUM CLOSED

SLIGHT HOOK AT THE TOE IS GREAT FOR STICKHANDLING WHILE THE CLOSED FACE PROVIDES GREAT CONTROL ON SHOTS.

HEIGHT (CM)

110 - 122 123 - 135 136 - 148 149 - 161 162 - 174 *175 - 187* 188 - 200 110 105 95 100 95 85 90 85 75 80 **75 70** 70 65 60 65 55 50 45 40 50 40 35 30 20 25

WEIGHT

FLEX & STICK LENGTH





A FIT FOR EVERY PLAYER

Every player can find the right fit with a CCM helmet. Our helmets are designed to adjust to all head shapes to ensure a great level of comfort.

COMMITMENT TO SAFETY

Our commitment to safety is paramount.
Our engineering teams are continuously looking through cutting-edge technology. As a result of our partnership with the Neurotrauma Impact Science Laboratory, we are able to deliver innovative products that offer an elite level of protection.



🕮 u Ottawa



FITLITE 3DS

The CCM FitLite 3DS was built to meet the needs of our pro players. It features D30® Smart Material technology with rate sensitive properties that react differently to various levels of impact. The front to back adjustment and the new 360° wrapping Microdial III adjustment system provide an improved customized fit.

D30[®] Smart Material



D30® Smart Material with rate sensitive shock absorbing properties.



CUSTOMIZABLE FIT


The Microdial III system and low density flexible EPP with memory foam for a comfortable, 360° wrap around the head.



ABS SUBSHELL

High density PE shell with ABS subshell for a lightweight professional level of protection and customizable color options.







[HTFL3DS] [HTFL3DSC]

FITLITE 3DS



58 - 64 CM / 7 1/4 - 8 54 - 59 CM / 6 3/4 - 7 3/8 46 - 56 CM / 5 3/4 - 7









57 - 62 CM / 7 1/4 - 7 3/4 54 - 59 CM / 6 3/4 - 7 3/8

51 - 56 CM / 63/8 - 7



D30® **SMART** MATERIAL

LINER

SHELL

SMART MATERIAL

WITH RATE SENSITIVE SHOCK ABSORBING PROPERTIES

Premium level protection disperses the force of impact.

LOW DENSITY EPP WITH MEMORY FOAM COMFORT CUSHIONS

Offers a lightweight professional level of protection and a state of the art comfort.

ALLOWS A FULL 360° WRAP AND ADJUSTMENT

Optimal fit and comfort with an occipital lock for a customizable fit that keeps the helmet MICRODIAL III

in place during play.

HIGH DENSITY PE SHELL WITH ABS SUBSHELL

Lightweight professional level of protection

with team customizable colour.

HELMET / SUBSHELL™ COLORS

BK/BK

NV/NV









*Offered as a combo with the FM680 (S, M, L)

SMART MATERIAL D30® SMART

WITH RATE SENSITIVE SHOCK ABSORBING PROPERTIES
Premium level protection disperses the force of impact. MATERIAL

I.Q.SHION MEMORY FOAM COMFORT LINER WITH D30®

High level of protection and offers a premium level of comfort and fit.

NEW INTEGRATED MICRODIAL

Allows for an easily adjustable wrap around the head for optimal custom fit and comfort.

HIGH DENSITY PE SHELL SHELL

Lightweight professional level of protection.

COLORS

LINER

MICRODIAL







*Offered as a combo with the FM680 (S. M. I.) in Gunmetal







I.Q.shion memory foam liner designed to provide a premium level of comfort.

[ACHSTKFL90] [NEW]

HELMET DECALS

SUNFLOWER (SF) ORANGE (OG) DARK GREEN (DG)

SILVER (SL) BLACK (BK) VIOLET (VI) WHITE (WH)

ROYAL (RY) NAVY (NV) HARVARD (HV)

^{*}Sold individually



FL60

HAT SIZES SIZES

58 - 63 CM / 7 1/4 - 7 7/8 55 - 59 CM / 6 7/8 - 7 3/8 51 - 56 CM / 6 3/8 - 7

LIQUID FILLED BLADDERS POSITIONED BETWEEN THE LINER AND THE PLAYER'S HEAD

Revolutionary technology developed with Oblique Technology and the University of Ottawa to manage multiple types of impacts.

TOOL FREE LENGTH ADJUSTMENT

Easy adjustment on the side of the helmet for a customized fit and high level of comfort.

LOW DENSITY EPP LINER WITH LYCRA COMFORT CUSHIONS

Offers a high level protection and comfort.

HIGH DENSITY PE SHELL

Lightweight high level of protection.

COLORS

R.E.D. SYSTEM

FIT CLIPS

LINER

SHELL

BLK

Combo with FMFL80 (S, M, L) in silver





[HTFL40] [HTFL40C]

FL40 HELMET

HAT SIZES

56 - 61 CM / 7 - 7 5/8 53.5 - 57.5 CM / 6 7/8 - 7 1/4 51.5 - 56 CM / 6 3/8 - 7 48 - 53 CM / 6 - 6 5/8

TOOL FREE LENGTH ADJUSTMENT

Easy adjustment on the side of the helmet for a customized fit and high level of comfort.

MULTI DENSITY FOAM LINER LINER

Liner designed to provide high levels of comfort and protection.

HIGH DENSITY PE SHELL SHELL

Lightweight high level of protection.

COLORS

FIT CLIPS









Combo with FMFL40 (xs, s, m, I) in silver





DESIGNED SPECIFICALLY 7TO 11 YEARS FOR THE PLAYER FROM OLD





PROTECTION

Science based, age specific protection to address how young players are most likely to get injured.



LENGTH ADJUSTMENT



TOP CLIP ADJUSTMENT



J-CLIP ADJUSTMENT



EASY SNAP



[HTFJRC] [NEW]

FL3DS JUNIOR HELMET

SIZES ONE SIZE **SIZE RANGE** 49 - 57 CM / 61/8 - 71/8

MULTI DENSITY LINER WITH INTEGRATED D30® LINER Designed to manage junior specific impacts.

TOOL FREE FACEMASK ADJUSTMENT + FRONT/BACK SIDE CLIPSAn easy helmet to adjust that will grow with the player. **ADJUSTMENT**

HIGH DENSITY PE SHELL SHELL Lightweight elite level of protection.

COLORS










RED

NVY



DESIGNED SPECIFICALLY FOR THE PLAYER FROM 4 TO 7 YEARS



PROTECTION

Science based, age specific protection to address how young players are most likely to get injured.







1 - LENGTH OF HELMET



4- J-CLIP ADJUSTMENT



2- CLIP UNDER CHIN



5- VELCRO STRAP ADJUSTMENT







SIZES **SIZE RANGE** 45 - 55 CM / 57/8 - 67/8 ONE SIZE MULTI DENSITY LINER WITH INTEGRATED D30® Designed to manage youth specific impacts. LINER TOOL FREE FACEMASK ADJUSTMENT + FRONT/BACK SIDE CLIPS
An easy helmet to adjust that will grow with the player. **ADJUSTMENT**

HIGH DENSITY PE SHELL SHELL

Lightweight elite level of protection.

COLORS

BLK

NVY



RED







PINK - BLUE - RED - NEON YELLOW -SILVER - GREEN - BLACK





TACKS 710 HELMET

The Tacks helmet was designed to offer state-of-the-art comfort and fit. With its completely comfort liner, it delivers an amazing fit and incorporates D30® Lite and our R.E.D. system to offer an elite level of protection.

R.E.D. SYSTEM + D30[®] SMART MATERIAL

A combination of our R.E.D. system developed with the Neurotrauma Impact Science Laboratory and rate sensitive D30® to offer an elite level of protection.



I.Q.SHION MEMORY FOAM

i.Q.SHION

Offers a premium level of comfort.



EASY Adjustment

A simple adjustment mechanism at the back of the helmet for a quick, comfortable wrap.











[HT710] [HT710C]

TACKS 710 HELMET

HAT SIZES

60 - 65 CM / 71/2 - 81/8 - BLACK AND WHITE ONLY 57 - 62 CM / 71/8 - 73/4 55 - 59 CM / 67/8 - 73/8 51-56 CM / 63/8-7

[HT310] [HT310C]

TACKS 310

HAT SIZES

57 - 62 CM / 7 1/8 - 7 3/4 55 - 59 CM / 6 7/8 - 7 3/8 51 - 56 CM / 6 3/8 - 7

TACKS 110

HAT SIZES

57 - 62 CM / 7 1/8 - 7 3/4 55 - 59 CM / 6 7/8 - 7 3/8 51 - 56 CM / 6 3/8 - 7 50 - 54 CM / 6 1/4 - 6 3/4

LINER

I.Q.SHION FOAM COMFORT LINER WITH D30® AND R.E.D. SYSTEM

Designed to manage multiple types of impacts while offering a premium level of comfort and fit.

LINER

I.Q.SHION FOAM COMFORT LINER WITH D30®

High level of protection and offers a premium level of comfort and fit.

LINER

MULTI DENSITY FOAM LINER

Pro prefered look and developed to help manage a variety of impacts.

ADJUSTMENT

SINGLE TOOL FREE ADJUSTMENT

Easy adjustment at the back of the helmet for a customized snug fit.

ADJUSTMENT

SINGLE TOOL FREE ADJUSTMENT Easy adjustment at the back of the helmet for a customized snug fit.

ADJUSTMENT

SINGLE TOOL FREE ADJUSTMENT Easy adjustment at the back of the

helmet for a customized snug fit.

SHFLL

DESIGNED TO MAXIMIZE PROTECTIVE CAPABILITIES

A pro preferred look with geometry that helps absorb impacts.

SHELL

DESIGNED TO MAXIMIZE PROTECTIVE CAPABILITIES A pro preferred look with geometry that helps absorb impacts.

SHELL

DESIGNED TO MAXIMIZE PROTECTIVE CAPABILITIES

A pro preferred look with geometry that helps absorb impacts.

COLORS



WHT













COLORS

RIK















COLORS











Offered as a combo with FM680 (S, M, L) in Gunmetal

Offered as a combo with FM680 (S, M, L) in Gunmetal

Offered as a combo with FM580 (XS, S, M, L) in Silver



BLACK GUNMETAL [FM680GML]

COLORS BLACK, GUNMETAL



[FMFL40]

SIZES SR XS, S, M, L **COLORS** BLACK, SILVER

WIRES	THIN FLAT WIRES Thin alloy bars designed to provide maximum visibility.	WIRES	THIN ROUND WIRES Designed to provide maximum line of sight.
CHIN CUP	MULTI DENSITY FOAM CHIN CUP Designed to provide high levels of comfort, water management and protection.	CHIN CUP	COMFORT FOAM WITH WIRE GUARD Designed for comfort with protection around the bottom to reduce abrasion.









WHITE





PINK

[251 0120]

SIZES \$ 45.5 - 52.5 CM M 51.5 - 55.5 CM

FIT	MICRODIAL FOR A FAST AND EASY SIZE ADJUSTMENT. Easy to change to a proper size even with winter gloves on. Adjustable in both length and width to ensure perfect fit.	FIT	TWO-PIECE. Adjustable shell with two point adjustment.
LINER	MULTI IMPACT EXPANDED POLYPROPYLENE (EPP) FOAM. Great recovery ability ensures protection on numerous occasions. Comfort liner and comfort hat with ear protection.	LINER	MULTI IMPACT EXPANDED POLYPROPYLENE (EPP) FOAM. Great recovery ability ensures protection on numerous occasions. Comfort pads.
SHELL	HIGH DENSITY POLYETHYLENE.	SHELL	HIGH DENSITY POLYETHYLENE.
VENTILATION	VENTILATION HOLES WITH CONTRAST COLORED WEBBING.	VENTILATION	VENTILATION HOLES
RELEASE SYSTEM	CERTIFIED GREEN SAFETY BUCKLE.	RELEASE SYSTEM	CERTIFIED GREEN SAFETY BUCKLE.
OTHER	CE APPROVED EN 1080 IMPACT PROTECTION. Helmet for use by young children while cycling or pursuing other activities in environments which has proven risks of head injuries.	OTHER	CE APPROVED EN 1080 IMPACT PROTECTION. Helmet for use by young children while cycling or pursuing other activities in environments which has proven risks of head injuries.

[251 0100]

SIZES \$ 45.5 - 52.5 CM M 51.5 - 55.5 CM

POWERED BY



Revision Military is a world leader in ballistic eyewear and advanced head systems.



[VR24]

STRAIGHT CERTIFIED VR24

VISOR + SPACER Certified CSA, HECC and CE Color: Clear



ANTI-SCRATCH

Build to withstand in tough environments.



ANTI-FOG

Revision's integrated coating system keeps the visor dry during play.



[VR34]

LASER CURVE CERTIFIED VR34

VISOR + SPACER Certified CSA, HECC and CE Color: Clear



OPTICAL ACCURACY

Patented technology that allows for optimal vision with minimal distortion.



[VR25]

STRAIGHT CERTIFIED VR25

VISOR + SPACER Certified CE Color: Clear

[VRSPAC]

SCREW KIT

4 Screws 2 Spacers

2 Dual T-Nuts

HELMET ACCESSORIES

HHNUMB

HT Number Sticker BLK/RED/RYL/WHT

ACCKTR

1-FM680 J-clip	(12)
2- Left J-clip	(10)
3- Right J-clip	(10)
4- Earloops	(2 pair)
5- Round post	(25)
6- Long post	(25)
7- Square Post	(20)
8- Rear snap screw	(25)
9- Plastic buckles	(15)
10-FM680 topclip	(20)
11- FL40 topclip	(10L/10R)
12- FMFL topclip	(20)
13- Rear snap	(25)
14- Long screw	(25)
15- Medium screw	(25)

ACCTCI

TOPCLIP FMFL40/OTHER 40 (20L, 20R)

ACCSCW

SCREW SET CCM 20 (10M, 10L)

ACCYTK

YT ACCESSORY KIT

4 Top Clips, 4 J Clips, 2 Top Clips, 2 sets J Clips, 2 sets Cage Straps, 2 sets Rear Hooks

*Includes all hardware

ACCTC2

TOPCLIP FM680/FMRES 40 (20L, 20R)

ACCFLE

FITLITE EAR COVER, EAR LOOP & STRAP

5 Sets BLK, WHT

ACCJC1

JCLIP FM680/FMRES 20 (10L, 10R)

ACCJC2

J-CLIP OTHER CCM 20 (10L, 10R)

ACCTC3

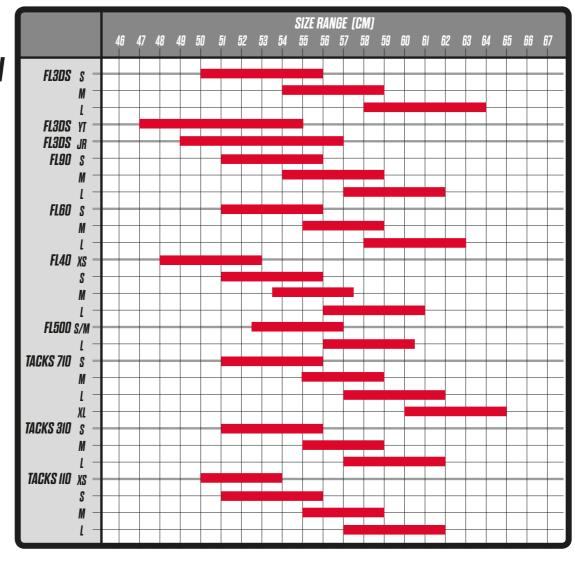
TOPCLIP FMFL/FM580 40 (20L, 20R)

ACCTKE

TACKS EAR COVER, EAR LOOP & STRAP 5 Sets BLK, WHT



HELMET SIZE COMPARISION CHART



HELMET SIZING

FITLITE		SIZE RANGE (CM)			SIZE RANGE (IN)		SIZE RANGE (HAT SIZE)	
MODEL	SIZE	LOW	HIGH	DELTA	LOW	HIGH	LOW	HIGH
	S	50	56	6	19.7	22.0	5³/ ₄	7
FL3DS	M	54	59	5	21.3	23.2	6 3/4	7³/8
	L	58	64	6	22.8	25.2	71/4	8
FL3DS	YT	47	55	8	18.5	21.7	5 1/8	67/8
FL3DS	JR	49	57	8	19.3	22.4	6 ½	7 ½
	S	51	56	5	-	22.0	6³/ ₈	7
FL90	M	54	59	5	21.3	23.2	6 3/4	7³/8
	L	57	62	5	22.4	24.4	7 ¹ / ₈	73/4
FLCO	S	51	56	5	20.1	22.0	6³/8	7
FL60	M	55	59	4	21.7	23.2	6 ⁷ /8	7³/s
	L	58	63	5	22.8	24.8	71/4	71/8
	XS	48	53	5	18.9	20.9	6	6 ⁵ /8
FL40	S	51	56	5	20.1	22.0	6³/ ₈	7
''	M	53.5	57.5	4	21.1	22.6	6³/8	7
	L	56	61	5	22.0	24.0	7	7 ⁵ /8
LIEUU	S/M	52.5	57	4.5	20.7	22.4	6 ⁵ /8	7 ½
FL500	L	56	60.5	4.5	22.0	23.8	7	7 ⁷ /8

TACKS		SIZE RANGE (CM)			SIZE RANGE (IN)		SIZE RANGE (HAT SIZE)	
MODEL	SIZE	LOW	HIGH	DELTA	LOW	HIGH	LOW	HIGH
	S	51	56	5	20.1	22.0	6 ³/8	7
710	M	55	59	4	21.7	23.2	6 1/8	7³/8
<i> /IU</i>	L	57	62	5	22.4	24.4	71/8	73/4
	XL	60	65	5	23.6	25.6	71/2	8 ¹ /8
	S	51	56	5	20.1	22.0	6 ³/8	7
310	M	55	59	4	21.7	23.2	6 ⁷ /8	7³/8
	L	57	62	5	22.4	24.4	71/8	73/4
	XS	50	54	4	19.7	21.3	6 1/4	6 ³/4
l 110	S	51	56	5	20.1	22.0	6³/8	7
<i>""</i>	M	55	59	4	21.7	23.2	6 ⁷ /8	7³/8
	L	57	62	5	22.4	24.4	7 ½	73/4



GLOVES - CHOOSE YOUR FIT

A FIT FOR ALL PLAYERS.

EACH GLOVE OFFERS A DISTINCTIVE FIT

JETSPEED



TAPERED FIT

TAPERED FIT THROUGHOUT THE HAND WITH AN OPEN CUFF

SUPER TACKS





ANATOMICAL FIT

SNUG AROUND THE HAND WITH AN OPEN CUFF

TACKS 4 ROLL PRO





CLASSIC STRAIGHT FIT

A LOOSE FIT AT THE FINGERS, BACKHAND AND CUFF FOR GREAT MOBILITY



JETSPEED FTI GLOVES MEW

The CCM Jetspeed glove offers a new and improved design with a tapered fit. D30® Smart Material and Zotefoam® provide a superior level of protection. The Flexthumb and Open Flexcuff deliver an excellent fit to help increase maneuverability and feel, while the Polygiene treated liner with PU cushion foam and Pro feel clarino palm makes the glove exceptionally comfortable.

TAPERED FIT

Tapered fit with an open, anatomical cuff.



PROTECTION

Pro-feel Clarino palm with embossed extra layer of reinforcement.




PROTECTION

Pro level D30[®], Zotefoam[®] and PE inserts for maximum protection.









SIZES

13", 14", 15" 11", 12"



SIZES

SR JR 13", 14", 15" 10", 11", 12"

CONSTRUCTION	PRO SELECTED POLYESTER AND SYNTHETIC LEATHER COMBINED WITH LIGHTWEIGHT AND PROTECTIVE FOAM Lightweight pro level protection and very durable.	CONSTRUCTION	PRO SELECTED POLYESTER Lightweight and very durable.
LINER	POLYGIENE TREATED LAMINATED LINER WITH PU CUSHION FOAM Soft feel with anti-microbial treatment.	LINER	POLYGIENE TREATED LAMINATED LINER WITH PU CUSHION FOAM Soft feel with anti-microbial treatment.
FINGERS / BACKHAND	PRO LEVEL D30® + ZOTEFOAM® AND PE INSERTS PACKAGE Extreme lightweight construction with PRO level protection.	FINGERS / BACKHAND	PRO LEVEL HD/PE FOAM WITH PE INSERTS Lightweight construction with elite level of protection.
THUMB	PRO FLEXTHUMB Increased mobility for a better grip.	THUMB	PRO FLEXTHUMB Increase mobility for a better grip.
PALM	PRO FEEL CLARINO BASE PALM WITH EXTRA LAYER OF EMBOSSED REINFORCEMENT Soft feel for ultimate stickhandling experience.	PALM	PRO PALM CLARINO BASE PALM WITH HIGH ABRASION EMBOSSED REINFORCEMENT Pro feel and high durability.
CUFF	ANATOMICAL OPEN FLEXCUFF Enhanced freedom of movement, flexibility and protection.	GUFF	ANATOMICAL OPEN CUFF Enhance freedom of movement, and protection.
colors	444	COLORS	



PALM

NVWH

BKRW

THRETTI INFWI

"MANCE *	YO		ETSPEED FT	I GLOVES
7		8", 9"		

CONSTRUCTION	LIGHTWEIGHT POLYESTER Lightweight and comfortable.
FINGERS / BACKHAND	PE FOAM Lightweight construction with great level of protection.
THUMB	REGULAR PE THUMB Protects the thumb.
PΔIM	SOFT NASH PALM

Great soft feel and durability.





BOOKING

COLORS

BKBK

BKRD

BKSF

DGWH

MAWH

NVRW





SIZES

SR 13", 14", 15" JR 10", 11", 12"

CONSTRUCTION	PRO QUALITY MESH Lightweight and very durable.	CONSTRUCTION	LIGHTWEIGHT POLYESTER Lightweight and durable.
LINER	LAMINATED LINER WITH PU CUSHION FOAM Soft feel.	LINER	LINER WITH PU CUSHION FOAM Soft feel.
FINGERS / BACKHAND	PE FOAM AND PE INSERT Lightweight construction with high level of protection.	FINGERS / BACKHAND	PE FOAM WITH PE INSERTS ON BACK HAND Lightweight construction with great level of protection.
THUMB	PRO FLEXTHUMB Increase mobility for a better grip.	THUMB	REGULAR PE THUMB Protects the thumb.
PALM	SOFT NASH PALM WITH EMBOSSED ABRASION REINFORCEMENT Great soft feel and durability.	PALM	SOFT NASH PALM WITH REINFORCEMENT Great soft feel and durability.

CUFF

Enhance freedom of movement and protection.



BOOKING Colors

























BKSF



DGWH





MAWH















SUPER TACKS GLOVES

The Super Tacks gloves have an anatomical fit that hugs the hand with an open cuff for improved maneuverability. Designed for great control and an enhanced protection, the Super Tacks gloves are engineered with innovative D30® Smart Material technology to deliver an amazing performance.

ANATOMICAL FIT

Anatomical fit with an open, 3 piece segmented cuff for better stick handling control.



PROTECTION

Pro level PE foam and PE inserts with D30[®] Smart Material on fingers and backhand for lightweight protection.



REINFORCED PALM

New NHL Clarino plam with reinforcement for a pro feel, high quality and durability.







SUPER TACKS

SIZES

13", 14", 15" 11", 12"







[HG7092]

TACKS 7092

.IR 10", 11", 12"

CONSTRUCTION	PRO SELECTED POLYESTER Lightweight and very durable.

CONSTRUCTION

PRO SELECTED POLYESTER

Lightweight and very durable.

FINGERS / BACKHAND PRO LEVEL PE FOAM AND PE INSERT WITH D30® SMART MATERIAL

Lightweight construction with pro level protection.

FINGERS / BACKHAND PRO LEVEL PE FOAM AND PE INSERT WITH D30®

Lightweight construction with elite level of protection.

THUMB

2-PIECE FLEXIBLE THUMB - SR ONLY Increase mobility for a better grip.

THUMB

2-PIECE FLEXIBLE THUMB - SR ONLY Increase mobility for a better grip.

PALM

NHL CLARINO REINFORCED PALM Pro feel and high durability.

PALM

CLARINO PALM WITH KEVLAR REINFORCEMENT

Pro feel and increased abrasion resistance.

CUFF

OPEN, SEGMENTED 3 PIECE CUFF

Enhance freedom of movement, flexibility and protection.

CUFF

OPEN, SEGMENTED 3 PIECE CUFF

Enhance freedom of movement, flexibility and protection.

COLORS





RDWH





BKWH

CUFF

NVWH

YOUTH SUPER TACKS

COLORS







RYWH **BKWH**

BOOKING COLORS



BKRW



BKBK



BKOR



BKSF



NYRW

BKRD



GRN



MAR

SIZES

COLOR: BKWH, BLK

CONSTRUCTION	PRO SELECTED F Lightweight a
FINGERS / BACKHAND	PE FOAM WITH Lightweight c

POLYESTER and very durable.

VT 8", 9"

D30® SMART MATERIAL construction with elite protection.

WATER REPELLENT PALM
Provides a more comfortable experience. PALM

Enhance freedom of movement, flexibility and protection.







WATER REPELLENT PALM The water repellent palm helps players perform while providing a more comfortable playing experience.



13", 14", 15" 10", 11", 12"



TACKS 3092

SIZES

13", 14", 15" 10", 11", 12"

CONSTRUCTION	LIGHTWEIGHT POLYESTER Lightweight and durable.	CONSTRUCTI
FINGERS / BACKHAND	PE FOAM AND PE INSERT Lightweight construction with high level of protection.	FINGERS / Backhand

PE FOAM

LIGHTWEIGHT POLYESTERLightweight and comfortable.

Lightweight construction with great level of protection.

FLEXIBLE THUMB - SR ONLY
Increase mobility for a better grip. **2-PIECE THUMB** For mobility and better grip. THUMB

NASH PALM WITH REINFORCEMENT Great feel and enhanced durability. NASH PALM Great feel and durability. PALM

OPEN CUFF OPEN CUFF CUFF Freedom of movement, flexibility and protection. Freedom of movement and protection.

COLORS

THUMB

PALM

CUFF



BOOKING COLORS



COLORS





TACKS 4R PRO GLOVES

The same great fit under a new, legendary name. The new Tacks 4Roll is a proplayer favorite with its natural feel, classic look and elite level of durability.

CLASSIC FIT

The same great fit under a new, legendary name. The new Tacks 4Roll is a pro player favorite with its natural feel, classic look and elite level of durability.



PROTECTION

The finger and back hand construction with strategic breaks improves mobility without sacrificing fit, comfort or protection. The open segmented cuff provides protection while helping to allow for maximum wrist mobility.



COMFORT PERFORMANCE PALM

The new Nash palm provides long-term durability with a soft feel for better grip on the stick.











TACKS 4R GLOVES

SR JR YT

13", 14", 15" 10", 11", 12" 8", 9"

CONSTRUCTION	PRO-SELECTED POLYESTER + PU SYNTHETIC LEATHER Maximize fit and comfort.	CONSTRUCTION	POLYESTER Lightweight and comfortable with a great instant fit.
FINGERS / BACKHAND	DUAL DENSITY FOAM WITH PE INSERTS High level of protection.	FINGERS / BAGKHAND	SINGLE DENSITY FOAM Lightweight construction with a competitive level of protection.
THUMB	FLEXIBLE THUMB - SR ONLY Increases mobility for a better grip on the stick.	THUMB	PE REGULAR THUMB Protects the thumb.
PALM	DURABLE NASH PALM WITH REINFORCEMENT Durable and soft to help improve stick handling.	PALM	SOFT NASH PALM Great feel and durability.
GUFF	OPEN, SEGMENTED CUFF WITH PE INSERTS Enhances freedom of movement and protection.	GUFF	OPEN, FIXED CUFF Enhances freedom of movement and comfort.

COLORS



BOOKING COLORS



COLORS



PANTS - CHOOSE YOUR FIT

A FIT FOR ALL PLAYERS.

EACH PANT OFFERS A DISTINCTIVE FIT

JETSPEED



M E

TAPERED FIT

SNUG AROUND THE WAIST AND LOOSER AT THE THIGHS

SUPER TACKS





ANATOMICAL FIT

CLASSIC CCM CUT THAT OFFERS AN ANATOMICAL FIT

TACKS GIRDLE





CUSTOM FIT

OFFERS A CUSTOM ADJUSTMENT AND SNUG FIT THROUGHOUT THE WAIST AND THIGHS



JETSPEED FTI PANTS

INFW1

The all-new CCM JetSpeed FTI pant offers a snug tapered fit popular with many of today's players. The pant features Dryfoam Technology, a comfortable liner that absorbs less water, keeping the product dry and lightweight. Engineered with RocketFrame composite, an ultra-lightweight and high strength composite material, the JetSpeed FTI pant provides players with lightweight protection on the ice.

FIT/ADJUSTMENT

Tapered, snug fit with a new internal belt system and hidden +1" pant length adjustments for easy customization.



BACK Protection

Floating spine protector with new RocketFrame Composite cap.



LINER

Features DryFoam technology, a soft laminated water-repellent lining keeps pants dry and lightweight.







JETSPEED FTI PANTS - VELCRO

SIZES

M, L, XL

*VELCRO AVAILABLE IN SENIOR ONLY



JETSPEED FT390

S, M, L, XL, XXL (XXL ONLY IN BLACK) JR S, M, L, XL

CONSTRUCTION	400D/ 400D TEXTURED/ TEXTURED POLYESTER AND SIDE PANELS REINFORCEMENT Reduce weight and optimize durability.	CONSTRUCTION	400D/ 400D TEXTURE/ TEXTURED POLYESTER AND SIDE PANELS REINFORCEMENT Reduce weight and optimize durability.
THIGH GUARD	MOLDED HD + PE FOAM AND LEG ZIPPER Lightweight pro level of protection with custom adjustment.	THIGH GUARD	MOLDED PE PLASTIC AND LEG ZIPPER High level protection with custom adjustment.
LINER	DRYFOAM TECHNOLOGY WITH SOFT LAMINATED WATER REPELLENT LINING Comfortable liner that absorbs less sweat to keep the player dry and keeps the product lightweight.	LINER	DRYFOAM TECHNOLOGY WITH SOFT LAMINATED WATER REPELLENT LINING Comfortable liner that absorbs less sweat to keep the player dry and keeps the product lightweight.
HIP / KIDNEY	MOLDED PE CAPS WITH VENTED ZONES PRO level of protection with great ventilation.	HIP / KIDNEY	MOLDED PE CAPS WITH VENTED ZONES PRO level of protection with great ventilation.
BACK Protection	FLOATING SPINE PROTECTOR WITH NEW MOLDED ROCKETFRAME COMPOSITE CAP Maximum impact protection and mobility in lower back.	BACK Protection	FLOATING SPINE PROTECTOR WITH MOLDED PE CAP High impact protection and mobility in lower back.
ADJUSTMENT	INTERNAL BELT SYSTEM WITH HOCKEY LACE + HIDDEN 1" LENGTH ADJUSTING ZIPPER Custom fit that effectively keeping the pant in place.	ADJUSTMENT	INTERNAL BELT SYSTEM WITH HOCKEY LACE + HIDDEN 1" LENGTH ADJUSTING ZIPPER Custom fit that effectively keeping the pant in place.

VELCRO

7 VELCRO PARTCHES FOR ADVERTISEMENT Front/back leg and side.

*Velcro available in senior only

COLORS









COLORS









JETSPEED FT370

SIZES

SR .IR S, M, L, XL



JETSPEED FT350

SIZES

JR S, M, L, XL

CONSTRUCTION	400D/ 400D / TEXTURED POLYESTER Reduce weight and optimize durability.	CONSTRUCTION	210D / LIGHTWEIGHT POLYESTER Reduce weight and optimize durability.
THIGH GUARD	MOLDED PE PLASTIC High level protection.	THIGH GUARD	MOLDED PE PLASTIC + PE FOAM Good level of Protection.
LINER	POLYESTER COMFORT LINER Great comfort and durability.	LINER	LINER WITH PU CUSHION FOAM Soft feel for great level of comfort.
HIP / KIDNEY	MOLDED PE CAPS High level protection.	HIP / KIDNEY	MOLDED PE CAPS High level protection.
BACK Protection	MOLDED PE BACK PROTECTOR High impact protection in lower back.	BACK Protection	PE INSERTS BACK PROTECTOR Good impact protection in lower back.

ADJUSTMENT

INTERNAL BELT SYSTEM WITH HOCKEY LACE Snug fit effectively keeping the pant in place.

COLORS







ADJUSTMENT

LACE AND EXTERNAL BELT SYSTEM Comfortable adjustment.

COLORS

HIP









[HP350] [NEW]

SIZES YT S, M, L **COLOR:** BLACK

High level of protection dispersing the force of impact away from hip joint.

FRONT PROTECTION

MOLDED PETHIGH GUARD PROTECTION Maximum impact protection.

PE INSERT SPINE PROTECTOR Maximum impact protection **PROTECTION** in lower back.





SUPER TACKS PANTS

Designed to be a highly protective and customizable experience. the CCM Super Tacks pants combine the innovative D30® Smart Material technology with a length adjustment feature.

PROTECTION


JDP cap on hip joint with D30 $^{\rm 8}$ Smart Material. For an elite level of protection.



ADJUSTMENT

Hidden +1" length adjustment for custom fit.





BACK Protection

New adjustable HD floating spine protector with D30® Smart Material for maximum impact protection in lower back.







SUPER TACKS

SIZES

S, M, L, XL .IR M. L





[HP7092] TACKS 7092

SIZES S, M, L, XL, XXL .IR S. M. L. XL



PRO 400D NYLON WITH SIDE PANEL REINFORCEMENT PRO 400D NYLON WITH SIDE PANEL REINFORCEMENT CONSTRUCTION CONSTRUCTION Reduce weight and optimize durability. Reduce weight and optimize durability. PADDED BELT SYSTEM WITH PADDED BELT SYSTEM HIDDEN LENGTH ADJUSTING ZIPPER WITH HIDDEN LENGTH ADJUSTING ZIPPER **ADJUSTMENT ADJUSTMENT** Custom fit with 1" length extension. Custom fit with 1" length extension. JDP CAP REINFORCED WITH D30® JDP CAP REINFORCED WITH D30® SMART MATERIAL High level of protection dispersing the force of impact away from hip joint. HIP Pro level of protection dispersing the HIP force of impact away from hip joint. MOLDED PE PROTECTION MOLDED PE PROTECTION **KIDNEY KIDNEY** High level of impact protection. Pro impact protection. NEW ADJUSTABLE HD FLOATING SPINE PROTECTOR WITH D30® BACK NEW ADJUSTABLE HD FLOATING SPINE PROTECTOR WITH D30® BACK High level of impact protection in lower back. **PROTECTION** Pro impact protection in lower back. **PROTECTION** MOLDED HD AND PE FOAM WITH LEG ZIPPER MOLDED PE TIGH GUARD TIGH GUARD High level of protection. Pro level of protection. COLORS

COLORS



OUTH SUPER TACKS

S, M, L

COLOR: BLACK, NAVY

E-FIT INTERNAL BELT ADJUSTMENT CONSTRUCTION Allows for a snug fit and great level of comfort. PE INSERTS PRŌTECTION Maximum impact protection.

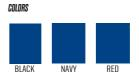
PROTECTION

FLOATING SPINE PROTECTOR + D30® SMART MATERIAL PROTECTION Maximum impact protection in lower back. **EXTERNAL BELT + HIDDEN LENGTH**

ATTACHMENT ADJUSTING ZIPPER Improved fit and adjustment.



The D30° Smart Material piece located under the coccyx is engineered to provide impact protection and shock absorption.







CEM [HP3092]

TACKS 3092

SIZES

,IR S, M, L, XL

400D LIGHTWEIGHT NYLON PANELS WITH SIDE REINFORCEMENT CONSTRUCTION Reduce weight and optimize durability.

SR: 400D LIGHTWEIGHT NYLON PANELS JR: 210D LIGHTWEIGHT NYLON PANELS CONSTRUCTION Streaming fit and comfort.

EXTERNAL BELT SYSTEM WITH HIDDEN ADJUSTING ZIPPER Custom fit with 1" length extension.

JDP CAP ON HIP JOINT HIP

High level of protection dispersing the force of impact away from hip joint.

JDP CAP ON HIP JOINT

Great level of protection dispersing the force of impact away from hip joint.

MOLDED PE KIDNEY PROTECTION **KIDNEY** Good impact protection.

MOLDED PE KIDNEY PROTECTION KIDNEY

BACK

MOLDED SPINE PROTECTOR

Good level of impact protection in lower back. Great level of impact protection. **PROTECTION**

BACK PROTECTION

ADJUSTMENT

HIP

MOLDED SPINE PROTECTOR

Great level of impact protection in lower back.

THIGH GUARD

MOLDED PE Good level of protection.

THIGH GUARD

MOLDED PE AND LEG ZIPPER

High level of protection.

COLORS









COLORS







UTH TACKS 3092

SIZES YT S, M, L COLOR: BLACK

MOLDED PE PLASTIC CAP **PROTECTION** Maximum impact protection. EXTENDED SPINE PROTECTOR BACK

Maximum impact protection in lower back. **PROTECTION**

MOLDED PE CAP PROTECTION

High level of protection dispersing the force of impact away from hip joint.

ATTACHMENT

EXTERNAL BELT Improved fit and adjustment.







[PGSPTK] GIRDLE SUPER TACKS WITH SHELL

SIZES SR S, M, L, XL



[PG7092] **GIRDLE 7092**

SIZES

SR JR S, M, L, XL S, M, L, XL * COMPATIBLE WITH THE PPTK SHELL PAGE 75

CONSTRUCTION	PRO 400D NYLON WITH SIDE PANEL REINFORCEMENT Reduce weight and optimize durability.	CONSTRUCTION	PRO 400D NYLON WITH SIDE PANEL REINFORCEMENT Reduce weight and optimize durability.
ADJUSTMENT	ADJUSTABLE THIGH GUARD (LENGTH/WIDTH) Customize fit easily for excellent level of comfort.	ADJUSTMENT	ADJUSTABLE THIGH GUARD (WIDTH) Customize fit easily for excellent level of comfort.
HIP	JDP CAP REINFORCED WITH D30® SMART MATERIAL Pro level of protection dispersing the force of impact away from hip joint.	HIP	JDP CAP High level impact protection.
KIDNEY	MOLDED HD FOAM; LIGHT WEIGHT PROTECTION Pro impact protection.	KIDNEY	MOLDED PE High level of impact protection.
BACK Protection	ADJUSTABLE D30® SPINE + HD FOAM Pro impact protection in lower back.	BACK Protection	MOLDED PE FOAM WITH INSERT
COLOR		COLOR	

BLACK

NAVY

BLACK



S, M, L, XL S, M, L, XL JR

COLORS: BLACK, NAVY, RED, ROYAL



[PP15] [PP15G] **PANT**

SR S, M, L, XL, 2XL **JR** S, M, L, XL * PLAYER

** GOALIE SR S/M, L/XL

CONSTRUCTION PRO 400D + REINFORCEMENT

CONSTRUCTION PRO 400D + REINFORCEMENT

ADJUSTMENT 1" ZIPPER + ADJUSTABLE LENGTH

* REPLACEMENT SHELL FOR BOTH PGSPTK AND PG7092

COLOR









* FITS OVER MOST HOCKEY PANTS

** FITS OVER MOST HOCKEY GOALIE PANTS

COLOR









JETSPEED FTI PROTECTIVE [NEW]

The all new CCM Jetspeed protective line was developed to be extremely lightweight and offer excellent freedom of movement, without compromising protection. The CCM Jetspeed protective features an improved construction, fit and feel from years past. New design enhancements, improved strapping systems and ROCKETFRAME COMPOSITE have been added for increased mobility, adjustability and protection.

SHOULDER PADS

High-mobility design with HD foam and RocketFrame composite.



ELBOW PADS

Three-piece mobility with JDP cap and RocketFrame composite.



SHIN GUARDS

JDP cap, new adjustable calf strap and RocketFrame composite.









[SPFTI] [NEW]

JETSPEED FTI

SIZES SR JR

S, M, L, XL M, L

[SP390] [NEW]

JETSPEED FT390 SHOULDER PADS

SR JR S, M, L, XL S, M, L

CONSTRUCTION	AMPLIFIED MOBILITY DESIGN WITH MOLDED ZOTEFOAM® Superior freedom of movement. Closed cell foam that absorbs less sweat to keep the player dry and the product lightweight.	CONSTRUCTION	HIGH MOBILITY DESIGN WITH MOLDED PE FOAM Great freedom of movement. Closed cell foam that absorbs less sweat to keep the player dry and the product lightweight.
CAPS	UFOAM CONSTRUCTION Lightweight EPP pro level protection.	CAPS	PE CAP WITH EVA FOAM Lightweight and high level of protection.
TORSO	PREMIER ZOTEFOAM® PROTECTION LAYER WITH REMOVABLE PROTECTION PAD Pro level protection and lightweight feel.	TORSO	COMPRESSION MOLDED PE FOAM PROTECTION LAYER WITH REMOVABLE PROTECTION PAD Great protection and lightweight feel.
BICEPS	HIGH DENSITY MOLDED FOAM WITH LENGTH ADJUSTMENT Lightweight custom comfort fit and professional level protection.	BICEPS	PE MOLDED CAP WITH LENGTH ADJUSTMENT Custom comfort fit and professional level protection.
STERNUM/ SPINE	ANATOMICAL MOLDED ROCKETFRAME COMPOSITE SHELLS AND NECK COMFORT PAD Adaptable fit and professional level of protection.	STERNUM/ SPINE	ANATOMICAL MOLDED PE SHELLS AND NECK COMFORT PAD Adaptable fit and professional level of protection.
LINER	DRYFOAM TECHNOLOGY WITH SOFT LAMINATED WATER REPELLENT LINING Comfortable liner that absorbs less sweat to keep the player dry and keeps the product lightweight.	LINER	DRYFOAM TECHNOLOGY WITH SOFT LAMINATED WATER REPELLENT LINING Comfortable liner that absorbs less sweat to keep the player dry and keeps the product lightweight.
GLAVIGLE	FLOATING HD MOLDED FOAM CLAVICLE COVERAGE Pro level protection in key impact area.	CLAVIGLE	FLOATING PE PLASTIC CLAVICLE COVERAGE High level protection in key impact area.



STERNUM

FLOATING STERNUM Superior freedom of movement.





[SP370] [NEW]

JETSPEED FT370

SIZES

SR JR

S, M, L, XL S, M, L

[SP350] [NEW]

JETSPEED FT350

SIZES SR JR

S, M, L, XL S, M, L

CONSTRUCTION	DUAL LAYER FRONT CONSTRUCTION WITH PE FOAMS Good freedom of movement and lightweight feel.	CONSTRUCTION	SINGLE LAYER CONSTRUCTION USING PE FOAMS Lightweight feel.
CAPS	MOLDED LOW PROFILE PE CAPS High level of protection.	CAPS	PE MOLDED CAPS Good level of protection.
TORSO	VENTED PE FOAM FRONT BASE Great protection and lightweight feel.	TORSO	PE FOAM Good protection and lightweight feel.
BICEPS	PE MOLDED CAP WITH LENGTH ADJUSTMENT Custom comfort fit and professional level protection.	BICEPS	MOLDED PE CAPS Great protection.
STERNUM/ SPINE	ANATOMICAL MOLDED PE STERNUM AND SPINE Maximum protection.	STERNUM/ SPINE	ANATOMICAL MOLDED PE STERNUM AND PE INSERT SPINE High level of protection.

CLAVICLE

FLOATING CLAVICLE COVERAGE

Increased protection in key impact area.



SIZES YT S, M, L

MOLDED PE SHOULDER CAPS Lightweight and high level of protection. GAPSPE FOAM TORSO Great protection. STERNUM

PE ANATOMICAL MOLDED CHEST Maximum protection.





SIZES

14", 15", 16", 17" 12", 13"





[SG390] [NEW]

JETSPEED FT390

SR JR

14", 15", 16", 17" 11", 12", 13"

CONSTRUCTION	LIGHTWEIGHT SHELL DESIGN AND HINGE SYSTEM Hinge system for improved mobility and protection.	CONSTRUCTION	LIGHTWEIGHT SHELL DESIGN AND HINGE SYSTEM Hinge system for improved mobility and protection.
CALF GUARD	MOLDED ROCKETFRAME COMPOSITE SHELL Light weight pro level protection.	CALF GUARD	MOLDED PE CALF PROTECTOR Light protection and allows a better fit.
KNEE / Shin Caps	ANATOMICAL SHIN CAPS WITH VENTED KNEE CAP Lightweight protection.	KNEE / Shin gaps	ANATOMICAL SHIN CAPS WITH VENTED KNEE CAP Lightweight protection.
THIGH	MOLDED ZOTEFOAM® Pro level protection.	THIGH	MOLDED PE FOAM Great level of protection.
ATTAGHMENT	UPPER LOCK STRAP WITH STRETCHABLE COMFORT CUSHION + NEW ADJUSTABLE LENGTH CALF STRAP Customizable adjustment for a perfect snug fit for all calf sizes.	ATTACHMENT	UPPER LOCK STRAP WITH COMFORT CUSHION + NEW ADJUSTABLE CALF STRAP Customizable adjustment for a perfect snug fit for all calf sizes.
LINER	NEW MOLDED ZOTEFOAM® / VENTED REMOVABLE DRYFOAM LINER WITH EXPOSED FOAM Lightweight custom fit, easy maintenance and pro level protection.	LINER	MOLDED PE FOAM / REMOVABLE DRYFOAM LINER Custom fit, easy maintenance and high level protection.



[SGFTI] [NEW]

SIZES VT 8", 9", 10"

ANATOMICAL MOLDED PE CAPS
High level of protection dispersing the force of the impact away from the knee. CONSTRUCTION

PE CAP KNEE CAPS

High level of protection.

ELASTIC WRAPPING LOCK STRAP ATTACHMENT Comfortable and easily adjustable.

PU FOAM REMOVABLE LINER LINER

Custom fit and easy maintenance.





SIZES

,IR

14", 15", 16", 17" 11", 12", 13"



SIZES

JR

14", 15", 16", 17" 11", 12", 13"

CONSTRUCTION	LIGHTWEIGHT SHELL DESIGN AND HINGE SYSTEM Hinge system for improved mobility and protection.	CONSTRUCTION	LIGHTWEIGHT SHELL DESIGN AND HINGE SYSTEM Hinge system for improved mobility and protection.
CALF GUARD	MOLDED PE CALF PROTECTOR + NEW ADJUSTABLE CALF STRAP Light protection and allows a better fit. Perfect snug fit for all calf sizes.	CALF GUARD	PE FOAM WITH LAMINATED FABRICS Good protection.
KNEE / Shin Caps	ANATOMICAL SHIN CAPS WITH VENTED KNEE CAP Lightweight protection.	KNEE / Shin Caps	ANATOMICAL SHIN CAPS WITH VENTED KNEE CAP Lightweight protection.
THIGH	PE FOAM High level of protection.	THIGH	PE FOAM High level of protection.
ATTACHMENT	UPPER LOCK STRAP WITH COMFORT CUSHION + NEW ADJUSTABLE CALF STRAP Customizable adjustment for a perfect snug fit for all calf sizes.	ATTACHMENT	NYLON UPPER LOCK STRAP AND WIDE ELASTIC CALF STRAP Comfortable and easily adjustable.
LINER	PE FOAM / REMOVABLE LINER Custom fit, easy maintenance and good level protection.	LINER	PE FOAM / REMOVABLE LINER Custom fit, easy maintenance and good level protection.



[SG350] [NEW]







NEW LIGHTWEIGHT SHELL DESIGNNew hinge system for improved mobility and protection. CONSTRUCTION

KNEE CAPS

ATTACHMENT

PE CAP

High level of protection.

ELASTIC WRAPPING LOCK STRAPComfortable and easily adjustable.





[EPFTI] [NEW]

JETSPEED FTI

SIZES

S, M, L, XL M, L

[EP390] [NEW]

JETSPEED FT390 ELBOW PADS

JR

S, M, L, XL S, M, L

CONSTRUCTION	3 PIECE DESIGN WITH DRY FOAM LINER Great mobility with closed cell foam that absorbs less sweat to keep the player dry and the product lightweight.	CONSTRUCTION	3 PIECE DESIGN WITH DRY FOAM LINER Great mobility with closed cell foam that absorbs less sweat to keep the player dry and the product lightweight.
FOREARM	MOLDED HD / ZOTEFOAM® WITH EXTENDED COVERAGE Pro level lightweight protection.	FOREARM	MOLDED PE WITH EXTENDED COVERAGE High level lightweight protection.
ELBOW CAP	MOLDED PE CAP WITH JDP DESIGN JDP cap redirects the impact around the joint with a great fit and protection.	ELBOW CAP	MOLDED PE CAP WITH JDP DESIGN JDP cap redirects the impact around the joint with a great fit.
BICEP	MOLDED ROCKETFRAME COMPOSITE SHELL + NEW ARCHED STRAP Lightweight pro level protection and new arched strap keeps pad closer to the body without compromising freedom of movement.	BICEP	MOLDED PE SHELL + NEW ARCHED STRAP Lightweight protection and new arched strap keeps pad closer to the body without compromising freedom of movement.
ATTACHMENT	ANATOMICAL NEOPRENE MIDDLE STRAP + NYLON FOREARM STRAP Allows the elbow pad to stay closer to the body without compromising freedom of movement.	ATTACHMENT	ANATOMICAL NEOPRENE MIDDLE STRAP + NYLON FOREARM STRAP Allows the elbow pad to stay closer to the body without compromising freedom movement.







CONSTRUCTION	2 PIECE DESIGN Offers mobility and comfort.
FORARM	PE CAP Provides more breathability to keep the player dry.
ELBOW CAPS	NEW PE CAP WITH IMPROVED DOME SHAPE INSPIRED BY JDP CONSTRUCTION Maximum protection.
BICEPS	FLOATING BICEP Maximum level of protection.
ATTACHMENT	2 STRAP SYSTEM ATTACHMENT Comfort and fully customizable fit.





[EP370] [NEW] **JETSPEED FT370**

SIZES SR S, M, L, XL S, M, L



[EP350] [NEW]

JETSPEED FT350

CONSTRUCTION	2 PIECE DESIGN Offers great mobility and comfort.	CONSTRUCTION	1 PIECE DESIGN Offers mobility and comfort.
FOREARM	INJECTED MOLDED PE CAP INSERT High level of protection.	FOREARM	PE INSERT Good level of protection.
ELBOW CAP	PE CAPS WITH JDP DESIGN JDP cap redirects the impact around the joint with a great fit.	ELBOW CAP	PE CAPS WITH JDP DESIGN JDP cap redirects the impact around the joint with a great fit.
BICEP	FLOATING BICEP WITH PE INSERTS High level of protection.	BICEP	LIGHTWEIGHT FOAM Good level of protection.
ATTACHMENT	3 STRAP SYSTEM (NYLON /ELASTIC) Comfort and fully customizable fit.	ATTACHMENT	2 STRAP SYSTEM ATTACHMENT Comfort and customizable fit.





CONSTRUCTION

1 PIECE DESIGNOffers mobility and comfort.

GAPS

SOFT CAP WITH PE INSERT Maximum protection.

ATTACHMENT

2 STRAP SYSTEM ATTACHMENTComfort and fully customizable fit.





SUPER TACKS PROTECTIVE

Developed from the Ultra Tacks design, the Super Tacks offers the same great fit and level of protection as its predecessor. With improvements across the line and more D30® Smart Material to enhance the level of protection, it's taking the Tacks franchise to another level.

SHOULDER PADS

Dual Core HD foam shoulder caps and sternum with D30® Smart Material, adaptable bicep system and anti-lift construction.



ELBOW PADS


JDP cap design with D30® reinforcements and foreram with D30® Smart Material and new lock strap to prevent elbow slippage.



SHIN Guards

JDP cap with D30® Smart Material on the knee joint and calf guard for block shot protection.









[SPSTK]

SUPER TACKS SHOULDER PADS

SIZES

SR S, M, L, JR M, L



[SP7092]

TACKS 7092 SHOULDER PANS

SIZES

SR S, M, L, JR S, M, L



CONSTRUCTION	ANATOMICAL 3D FIT WITH ANTI-LIFT CONSTRUCTION Fit will adapt to movements preventing the shoulder pads from lifting upward.	CONSTRUCTION	ANATOMICAL 3D FIT WITH ANTI-LIFT CONSTRUCTION Fit will adapt to movements preventing the shoulder pads from lifting upward.
CAPS	DUAL CORE HD FOAM SHOULDER CAPS REINFORCED WITH D30® SMART MATERIAL Lightweight pro level of protection.	CAPS	INJECTED PE SHOULDER CAPS REINFORCED WITH D30® RATE SENSITIVE FOAM Lightweight high level of protection.
TORSO	REMOVABLE BELLY & HD FOAM KIDNEY PROTECTION Custom comfort fit and professional level protection.	TORSO	REMOVABLE BELLY & PE FOAM KIDNEY PROTECTION Provides comfort and a high level protection.
BIGEPS	ADJUSTABLE BICEP WITH REMOVABLE EXTENSION Custom comfort fit and professional level protection.	BICEPS	ADJUSTABLE BICEPS Custom comfort fit and high level protection.
STERNUM	SHAPED AND MOLDED HD FLOATING STERNUM WITH D30® SMART MATERIAL Pro level of protection.	STERNUM	SHAPED AND MOLDED HD FLOATING STERNUM WITH D30® High level of protection.
SPINE	MOLDED HD FOAM WITH HINGE SYSTEM Pro level of protection and comfort.	SPINE	MOLDED PE SPINE High level of protection and comfort.
LINER	EMBOSSED BASE LINER FOR MAXIMUM AIR FLOW Provides cool comfort and enhance breathability.	LINER	EMBOSSED BASE LINER FOR MAXIMUM AIR FLOW Provides cool comfort and enhance breathability.



[SPTACK]

YOUTH SUPER TACKS SHOULDER PADS

SIZES YT S, M, L

CONSTRUCTION E-FIT STRETCH NECK CONSTRUCTION Elastic neck area for an easy fit.

CAPS PE SHOULDER CAPS
Excellent protect

Excellent protection.

BICEPS ADJUSTABLE BICEP
Custom comfort fit and professional level protection.

PE SPINE, ADJUSTABLE BELLY PAD, FULL LENGTH VELCRO TORSO ADJUSTMENT, LIGHTWEIGHT FOAM LINER

ADJUSTMENT, LIGHTWEIGHT FOAM LINER Custom comfort fit and high level protection.

STERNUM FLOATING STERNUM WITH D30® RATE SENSITIVE FOAM High level of protection.



The D30® Smart Material sternum plate is engineered to provide impact protection and shock absorption.







[SP5092]

TACKS 5092 SHOULDER PADS

SIZES

LINER

SR S, M, L, XL JR S, M, L

[SP3092]

TACKS 3092 Shoulder Pads

SIZES S

SR S, M, L, XL **JR** S, M, L

CAPS MOLDED FOAM COVERED INJECTED PE SHOULDER CAPS Excellent protection. CAPS INJECTED PE SHOULDER CAPS Excellent protection.	
TORSO MOLDED FOAM ARMOR WITH REMOVABLE BELLY PROTECTION Provides cool comfort and enhance breathability and great level of protection. LIGHTWEIGHT FOAM CONSTRUCTION Provides lightweight fit and good	level of protection.
STERNUM/ FLOATING AND INTEGRATED MOLDED PE WITH COVERAGE STERNUM/ SPINE Provides great level of protection. STERNUM/ SPINE FLOATING AND INTEGRATED MOLDED PE WITH COVERAGE STERNUM/ Provides high level of protection.	E WITH COVERAGE

EMBOSSED BASE LINER FOR MAXIMUM AIR FLOW

Provides cool comfort and enhance breathability.



SIZES YT S, M, L

CONSTRUCTION
E-FIT STRETCH NECK CONSTRUCTION
Elastic neck area for an easy fit.

CAPS
INJECTED PE SHOULDER CAPS
Excellent protection.

FLOATING STERNUM AND INTEGRATED PE SPINE,
LIGHTWEIGHT FOAM CONSTRUCTION,
FULL LENGTH VELCRO ADJUSTMENT

Provides lightweight fit and good level of protection.





[SGSPTK]

SUPER TACKS

SIZES

14", 15", 16", 17" 12", 13"







[SP7092]

TACKS 7092

SIZES

14", 15", 16", 17" 11", 12", 13" SR ,IR



CA		DUAL MOLDED ANATOMICAL EXPOSED HD FOAM Extended protection with customizable fit.	CALF	MOLDED PE INSERT ANATOMICAL WRAP Extended protection with customizable fit.
KI	NFF CAPS	PE CAP WITH REINFORCED D30® SMART MATERIAL Lightweight, pro level of protection dispersing the force of impact away from knee joint.	KNEE CAPS	PE CAP WITH REINFORCED D30® Lightweight high level of protection dispersing the force of impact away from knee joint.
SI		ANATOMICAL DESIGN WITH D30® SHOT BLOCK PROTECTION Pro strength and support.	SHIN GAP	ANATOMICAL DESIGN WITH D30® SHOT BLOCK PROTECTION High level strength and support.
AT		REINFORCED WRAPPING LOCK STRAP Comfortable and easily adjustable.	ATTACHMENT	WRAPPING LOCK STRAP Comfortable and easily adjustable.
LII		ANATOMICAL REMOVABLE LINER WITH SEGMENTED VELCRO SHIN PADDING AND KNEE CUT-OUT Custom fit and easy maintenance.	LINER	ANATOMICAL REMOVABLE LINER WITH SEGMENTED VELCRO SHIN PADDING AND KNEE CUT-OUT Custom fit and easy maintenance.



[SGSPTK]

SIZES YT 8", 9", 10"

ANATOMICAL MOLDED PE CAP
High level of protection dispersing the force of impact away from knee joint. SHIN CAPS

EXTENDED FOAM CALF CALF

Great protection and fit.

WRAP LOCK STRAP AND CALF STRAPPING SYSTEM WITH MAXIMUM ADJUSTMENT

ATTACHMENT

Comfortable and easily adjustable.

ANATOMICAL REMOVABLE LINER WITH D30® SMART MATERIAL KNEE DONUT PAD LINER

Custom fit, easy maintenance and improved protection.





SIZES

SR JR

14", 15", 16" 11", 12", 13"





[SG3092]

TACKS 3092

SIZES

SR JR 14", 15", 16" 11", 12", 13"

CALF	MOLDED ANATOMICAL PE CAP High level of protection and fit.	CALF	EXTENDED FOAM CALF Great protection and fit.
KNEE CAPS	MOLDED PE CAP High level of protection dispersing the force of impact away from joint.	KNEE CAPS	MOLDED PE CAP High level of protection dispersing the force of impact away from knee joint.
SHIN CAP	ANATOMICAL DESIGN Great strength and support.	SHIN GAP	ANATOMICAL DESIGN Good strength and support.
ATTACHMENT	WRAP LOCK AND CALF STRAPPING SYSTEM Comfortable and easily adjustable.	ATTACHMENT	WRAP LOCK AND CALF STRAPPING SYSTEM Comfortable and easily adjustable.
LINER	ANATOMICAL REMOVABLE LINER WITH SEGMENTED SHIN PADDING Custom fit and easy maintenance.	LINER	ANATOMICAL REMOVABLE LINER Custom fit and easy maintenance.



[SG3092] TACKS 3092 SHIN GUARDS





SYMMETRICAL DESIGNNo left or right, easy fit.

CONSTRUCTION

MOLDED PE CAP

High level of protection dispersing the force of impact away from knee joint.

ATTACHMENT

KNEE CAPS

DUAL CALF STRAP

Comfortable and easily adjustable.

LINER

PADDED KNEE COMFORT LINER Great fit and comfort.



[EPSPTK] SUPER TACKS

SIZES SR

S, M, L, XL M, L







TACKS 7092 ELBOW PADS

SIZES SR

SR S, M, L, XL S, M, L



GAI	Р	JDP CAP REINFORCED WITH D30® SMART MATERIAL AND MOLDED FOAM COVERAGE Lightweight pro level of protection dispersing the force of impact away from the elbow joint.	GAP	JDP CAP REINFORCED WITH D30® AND MOLDED FOAM COVERAGE Lightweight high level of protection dispersing the force of impact away from the elbow joint.
BIC		MOLDED FOAM ARMOR BICEP WITH EXTENDED COVERAGE Pro level of protection.	BICEPS	MOLDED FOAM ARMOR BICEP WITH EXTENDED COVERAGE High level of protection.
FOF		MOLDED PE REINFORCED WITH D30® SMART MATERIAL Pro level of protection.	FOREARM	MOLDED PE REINFORCED WITH D30® High level of protection.
ATT	TACHMENT	MIDDLE REINFORCED LOCK STRAP, ELASTIC BICEP STRAP AND WEBBING FOREARM STRAP Enhanced comfort and complete locked down fit.	ATTACHMENT	LYCRA MESH MIDDLE LOCK STRAP, ELASTIC BICEP STRAP AND WEBBING FOREARM STRAP Enhanced comfort and great fit.



CONSTRUCTION

E-FIT SLEEVE

Easy slip on for an easy fit.

CAPS

JDP CAP WITH D30® SMART MATERIAL

Excellent protection.

BICEPS ATTACHMENT FLOATING BICEP Great fit and comfort.

SINGLE STRAP ADJUSTMENT SYSTEM WITH MAXIMIZED VELCRO LANDING ZONE Improved fit and adjustment.



E-FIT SYSTEM The e-fit makes it easy for young hockey players to slip on their elbow pads.

D30®

The D30® Smart Material piece is engineered to provide impact protection and shock absorption.





TACKS 5092 ELBOW PADS

SIZES SR JR

ATTACHMENT

S, M, L, XL S, M, L

[S63092] TACKS 3092

SIZES

S, M, L, XL S, M, L .IR

GAP	JDP CAP Great level of lightweight protection dispersing the force of impact away from the elbow joint.	GAP	JDP CAP Great level of lightweight protection dispersing the force of impact away from the elbow joint.
BICEPS	MOLDED PE INSERT WITH EXTENDED COVERAGE Great level of protection.	BICEPS	MOLDED PE INSERTS Comfortable and recreational level of protection.
FOREARM	MOLDED PE ARMOR Great level of protection and comfort.	FOREARM	MOLDED PE INSERT Recreational level of protection.

LYCRA MESH MIDDLE LOCK STRAP, ELASTIC BICEP STRAP AND WEBBING FOREARM STRAP Enhanced comfort and great fit.

ATTACHMENT

STRETCH AND WEBBING STRAP

Enhanced comfort and locked down fit.



SIZES VT S, M, L

CONSTRUCTION

SYMMETRICAL DESIGNNo left or right, easy fit.

CAPS

SYMMETRICAL PE CAP Great protection.

ATTACHMENT

DOUBLE STRAP VELCRO ADJUSTMENT WITH MAXIMIZED LANDING ZONE Improved fit and adjustment.



WOMENS SHOULDER PADS

SIZES SR XS, S, M, L



(HPWI)
WOMENS
PANTS

SIZES SR S, M, L *BOOKING ONLY

CAPS	LOW PROFILE MOLDED CAP Lightweight and high level protection.	THIGH GUARD	MOLDED PE CAP WITH FOAM PROTECTION Great protection.
CLAVICULE	MOLDED REINFORCED PROTECTION Improved protection in key impact areas.	CONSTRUCTION	DURABLE NYLON PANELS WITH ZIPPER Reduce weight and optimize durability.
CHEST/BODY	WOMEN'S SPECIFIC MOLDED DESIGN Tailored women's protection.	HIP/KIDNEY	MOLDED PE CAP Pro level of protection.
BACK	SEGMENTED SPINAL PROTECTION WITH PE REINFORCEMENTS Impact protection without hindering mobility.	BAGK Protection	MOLDED HD FOAM WITH PE REINFORCED SPINE PROTECTOR Maximum impact protection in lower back.
BICEP	MOLDED BICEP WITH STRETCH MESH Low profile elite protection without hindering mobility.		

COLOR





YOUTH HOCKEY STARTER KIT













[358 5050] **CCM ENTRY KIT**

SIZES YT

KIT INCLUDES

SHOULDER PADS, ELBOW PADS, GLOVES, PANT, SHINGUARDS AND ONE EQUIPMENT BAG

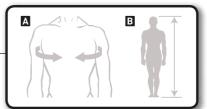


PROTECTIVE SIZING CHART

SHOULDER PADS

SR	SMALL	MEDIUM	LARGE	X-LARGE
	A] 34"-37"/86 cm-94 cm	A] 37" – 40"/94 cm – 102 cm	A] 40" - 43" / 102 cm - 109 cm	A] 43" - 46"/109 cm - 117 cm
	B] 5'4"-5'7"/163 cm-170 cm	B] 5'7" – 5'10"/170 cm – 178 cm	B] 5'10" - 6'2" / 178 cm - 188 cm	B] 6'0" +/183 cm +
	СМЛІІ	MEDILIM	IARGE	

	DJ 04 -07 / 100 UM - 170 UM	0 7 - 0 10 7 170 0m - 170 0m	0 10 - 0 L 7 170 UM - 100 UM
JR	SMALL	MEDIUM	LARGE
	A] 28" - 30" / 71 cm - 76 cm	A] 30" - 32" / 76 cm - 81 cm	AJ 32" - 35" / 81 cm -89 cm
	B] 4'4" - 4'8" / 132 cm - 142 cm	B] 4'8" - 5'2" / 142 cm - 157 cm	BJ 5'2" - 5'6" / 157 cm - 168 cm
YT	SMALL	MEDIUM	LARGE
	A] 23"-/58 cm -	A] 23" - 25" / 58 cm - 64 cm	A] 25" - 28" / 64 cm - 71 cm
	B] 3'4"-/102 cm -	B] 3'4" - 4'0" / 102 cm - 122 cm	B] 4'0" - 4'4" / 122 cm - 132 cm



ELBOW PADS

SR	SMALL 5'4" - 5'7" / 163 cm - 170 cm	MEDIUM 5'7" - 5'10" / 170 cm - 178 cm	LARGE 5'10" - 6'2" / 178 cm - 188 cm	X-LARGE 6'0"+/183 cm+	
JR	SMALL 4'4" - 4'8" / 132 cm - 142 cm	MEDIUM 4'8" - 5'2" / 142 cm - 157 cm	LARGE 5'2" - 5'6" / 157 cm - 168 cm		
YT	SMALL 2'4" (192 ou	MEDIUM 214" 419" (102 pm 122 pm	LARGE		

SHIN GUARDS

SR	14" / 36 cm 5'4" - 5'7" / 163 cm - 170 cm	15" / 38 cm 5'7" - 5'10" / 170 cm - 178 cm	16" / 41 cm 5'10" - 6'2" / 178 cm - 188 cm	17" / 43 cm 6'0" + / 183 cm +	18" / 45 cm 6'2" + / 188 cm +
JR	11" / 28 cm 4'4" - 4'8" / 132 cm - 142 cm	12" / 30 cm 4'8" - 5'2" / 142 cm - 157 cm	13" / 33 cm 5'2" - 5'6" / 157 cm - 168 cm		
YT	8" / 20 cm 3'4" - 3'8" / 102 cm - 112 cm	9" / 23 cm 3'8" - 4'0" / 112 cm - 122 cm	10" / 26 cm 4'0" - 4'6" / 122 cm - 137 cm		

PANTS

SR	SMALL A] 28"-32"/71 cm - 81 cm B] 5'4"-5'7"/163 cm - 170 cm	MEDIUM A] 32" – 36"/81 cm – 91 cm B] 5'7" – 5'10"/170 cm – 178 cm	LARGE A] 34" - 38" / 86 cm - 97 cm B] 5'10" - 6'2" / 178 cm - 188 cm	X-LARGE A] 38" - 42" / 97 cm - 107 cm B] 6'0" + / 183 cm +	XX-LARGE A] 42"+/107 cm + B] 6'2"+/188 cm +
JR	SMALL A] 23" - 25" / 58 cm -64 cm B] 4'4" - 4'8" / 132 cm - 142 cm	MEDIUM A] 24" - 27" / 61 cm - 69 cm B] 4'8" - 5'2" / 142 cm - 157 cm	LARGE A] 26"-28"/66 cm - 71 cm B] 5'2" - 5'6"/157 cm - 168 cm	X-LARGE A] 27" - 29" / 69 cm - 74 cm B] 5'4" - 5'7" / 163 cm - 170 cm	
	SMALL	MEDIUM	LARGE	A I A A I	B
YT	A] 20"-22"/51 cm - 56 cm B] 3'4"-3'7"/102 cm - 109 cm	A] 21" - 23" / 53 cm - 58 cm B] 3'7" - 4'0" / 109 cm - 122 cm	A] 22" - 24" / 56 cm - 61 cm B] 4'0" - 4'4" / 122 cm - 132 cm		

REFEREE JERSEY 150

SIZES XS, S, M, L, XL, XXL

BODY	MID WEIGHT SUPRAFIL®
LOGO	CCM TRANSFER LOGO ON BACK HEM
CONTENT	100% POLYESTER DOUBLE KNIT
OTHER	½ ZIP PULL OVER; SNAPS FOR ARMBANDS



[152PCK] ARMBAND

SIZES SR S, L (PACK OF 2)

CONTENT 100% POLYESTER - DK-150

OTHER SNAP-ON

SMALL:

9" Referee armband for XS-L jerseys

LARGE:

10" Referee armband for XL-XXL and PRO 44-56 jerseys



[PP8L]

REFEREE

SIZES SR S, M, L, XL

WOVEN POLYESTERProvides comfort and breathability. EXTERIOR

SINGLE BELT CLOSURE SYSTEM Adjustable for custom fit. BELT



[SG100] REFEREE SHIN GUARD 100

SIZES SR 14", 15", 16"

SUSPENSION SYSTEM PROTECTION Increases impact resistance. **AJUSTEMENT** 3-STRAP SYSTEM Allows a customized comfort fit. CALF WRAPAROUND PADDING Increases protection behind the leg.



[EP100] **REFEREE** ELBOW PAD 100

SIZES SR M, L

MOLDED CAP PROTECTION Added protection at elbow tips. **AJUSTEMENT CROSSOVER 3-STRAP ELASTIC SYSTEM** Ensures a proper fit. BICEP PE MOLDED COMPONENTS Provides extra protection.



[EBOFFWH] OFFICIALS'

SIZES 30" L X 16" H X 14" W (VOLUME: 6,720 INCH3)

	REFEREE TO POCKET
ZIPPERS	#10 INTERLOCKING ZIPPER PULLERS Built to last.
HANDLE	REINFORCED RETRACTABLE HANDLE Stows away when not in use.
INTERIOR	2 MAIN COMPARTMENTS WITH REMOVABLE DIVIDER Keeps gear organized.
WHEELS	ALL-TERRAIN WHEELS Ease of mobility on all surfaces.
FABRIC	600D RIPSTOP POLYESTER CONSTRUCTION Provides lightweight and durability against wear.







PREMIER II PADS (NEW)

LIGHTWEIGHT PERFORMANCE

The Premier II goal pad is re-engineered to be 20% lighter than the previous generation and built for performance to dominate the crease. A dual density core eliminates excess weight while providing improved torsional strength to maximize coverage and stability and help the pad seal to the ice. A redesigned leg channel optimizes rotation. Increasing butterfly drop velocity and recovery.

LITECORE TECHNOLOGY

20% lighter core than Premier with structural integrity to help the pad seal to the ice.



MAX REBOUND TECHNOLOGY


Directional energy transfer foam offers powerful rebound, eliminating the second shot.



QUICK MOTION STRAP SYSTEM

Responsive system for faster drop velocity and butterfly recovery.









DOUBLE T POCKET

Increased visibility in the pocket.



D30® TECHNOLOGY

Increased protection and shock absorption.

D30



ADJUSTABLE **BACKHAND STRAP**

Improved fit for optimized snap.



BALANCE AND FEEL

The Premier II blocker takes blocking a shot to a whole new level with a redesigned thumb protector to improve balance and feel. The new anatomical cuff design allows rotation of the wrist to direct the puck out of play and reduce scoring chances.



REDESIGNED **INSIDE THUMB PROTECTOR**

Lightweight and optimized weight balance.



D30® **TECHNOLOGY**

Impact protection when the puck rolls up on the paddle.



ANATOMICAL CUFF

Increased wrist mobility for playing the puck.









33+2, 34+2, 34+3, 35+3, CUST CUST ONLY





[GPP2.9] [NEW] PREMIER P2.9

33+1, 34+1, 34+2, 34+3 29+1, 31+1, 32+1





[GPP2.5] [NEW]

PREMIER P2.5

33+1, 34+1, 35+1 24+1, 26+1, 28+1, 30+1 *SR BOOKING ONLY

* CUSTOM COLOR SHOWN AND MANY OTHER COLORS AVAILABLE

OUTER FLEX

SINGLE BREAK Maximize Coverage

OUTER FLEX

SINGLE BREAK

Maximize Coverage

OUTER FLEX

SINGLE BREAK

Maximize Coverage.

INNER FLEX

PRE-CURVED SINGLE BREAK CORE Closes the 5 hole.

INNER FLEX

PRE-CURVED NO BREAK CORE Closes the 5 hole.

INNER FLEX

PRE-CURVED NO BREAK CORE

Closes the 5 hole.

BOOT ANGLE

60 DEGREE ANGLE

Direct pucks to the side/corner.

60 DEGREE ANGLE

Direct pucks to the side/corner.

60 DEGREE ANGLE

Direct pucks to the side/corner.

CHANNEL

SHALLOW SOFT

Faster transition into butterfly.

CHANNEL

OPTION

SHALLOW SOFT

Faster transition into butterfly.

CHANNEL

SHALLOW SOFT Faster transition into butterfly.

LEG CHANNEL/ **CALF STRAP**

LOOSE FIT NO CALF STRAP

Lightweight set up with optimized QMSS at calf for quick response.

LEG CHANNEL/ **CALF STRAP**

LOOSE FIT NO CALF STRAP

Lightweight set up with optimized QMSS at calf for quick response.

LEG CHANNEL/ **CALF STRAP**

LOOSE FIT NO CALF STRAP

OPTION

KNEE STRAP

NO STRAP - 2" ELASTIC KNEE

OPTION KNEE STRAP Lightweight set up with optimized QMSS at calf for quick response

KNEE STRAP

NO STRAP - 2" ELASTIC KNEE

Customize fit.

SYSTEM

Customize fit.

SYSTEM

NO STRAP - 2" ELASTIC KNEE Customize fit.

RECESSED FOAM

KNEE CRADLE

RECESSED FOAM WITH REMOVABLE KNEE CRADLE WRAP RECESSED FOAM

powerful rebound out of play.

KNEE CRADLE

WITH REMOVABLE KNEE CRADLE WRAP Deeper knee cradle help closing the 5 hole.

Deeper knee cradle help closing the 5 hole.

KNEE CRADLE

WITH REMOVABLE KNEE CRADLE WRAP (SR ONLY) SOFT FOAM NO OUTER KNEE WRAP (JR ONLY) Deeper knee cradle help closing the 5 hole.

LITECORE FEATURED WITH MAX REBOUND TECHNOLOGY

Light core with structural integrity offers powerful rebound out of play.

LITECORE TECHNOLOGY Light core with structural integrity offers powerful rebound out of play.

LITECORE TECHNOLOGY Light core with structural integrity offers

KNEE RAISER

3D GRIP / INJECTION MOLDED EPP FOAM Seals pad to the ice.

KNEE RAISER

3D GRIP / PE FOAM Seals pad to the ice.

KNEE RAISER

3D GRIP / PE FOAM (SR ONLY) NYLON / PE FOAM (JR ONLY) Seals pad to the ice.

PROTECTOR

N/A

PROTECTOR

N/A

PROTECTOR

N/A (SR ONLY) LEGAL THIGH PROTECTOR

****THESE ARE THE STOCK SPECS, SR PRO CAN ALSO BE ORDERED

WITH CUSTOM SPECIFICATIONS WWWW (SR ONLY)

STOCK COLOR

wwww











CHTC WWNS DET

BOST



SIZES

REGULAR, FULL RIGHT REGULAR, FULL RIGHT (CUSTOM ONLY)

SIZES

REGULAR, FULL RIGHT REGULAR, FULL RIGHT

PREMIER P2.5

REGULAR, FULL RIGHT REGULAR, FULL RIGHT

*SR BOOKING ONLY

* CUSTOM COLOR SHOWN AND MANY OTHER COLORS AVAILABLE

CUFF / THUMB	ONE PIECE Maximize Coverage.	CUFF / THUMB	ONE PIECE Maximize Coverage.	CUFF / THUMB	ONE PIECE Maximize Coverage.
BREAK ANGLE	590 Closer to thumb break angle.	BREAK ANGLE	590 Closer to thumb break angle.	BREAK ANGLE	590 Closer to thumb break angle.
PALM STIFFNESS	GAME READY FIT WITH ADDED D30® PROTECTION Easy break-in with great protection.	PALM STIFFNESS	GAME READY FIT Easy break-in.	PALM STIFFNESS	GAME READY FIT Easy break-in.
WRIST STRAP	WEBBING STRAP THROUGH THE CUFF Quick easy adjustment.	WRIST STRAP	WEBBING STRAP THROUGH THE CUFF Quick easy adjustment.	WRIST STRAP	WEBBING STRAP THROUGH THE CUFF Quick easy adjustment.
POCKET	DOUBLE STRAIGHT TEE Helps track the puck.	POCKET	DOUBLE STRAIGHT TEE Helps track the puck.	POCKET	DOUBLE STRAIGHT TEE Helps track the puck.
FINGER GUARD	RAISED HD FOAM FINGER PADDING Protection.	FINGER GUARD	RAISED FOAM FINGER PADDING Protection.	FINGER GUARD	LOW DENSITY FINGER PADDING Protection.
CUFF/THUMB COMPOSITION	INJECTION MOLDED PE AND EPE FOAM Impact absorption.	CUFF/THUMB COMPOSITION	INJECTION MOLDED PE AND PE FOAM Impact absorption.	CUFF/THUMB COMPOSITION	INJECTION MOLDED PE AND PE FOAM Impact absorption.
INNER PALM	3/8" FELT/D30® Game ready flex.	INNER PALM	¼" FELT/FOAM Game ready flex.	INNER PALM	¼" FELT/FOAM Game ready flex.
FINGER STALLS	NASH® Quicker Release.	FINGER STALLS	NASH® Quicker Release.	FINGER STALLS	NASH® Quicker Release.















[GBPRM2] [NEW]

REGULAR, FULL RIGHT REGULAR, FULL RIGHT (CUSTOM ONLY)

[GBP2.9] [NEW]

PREMIER P2.9

REGULAR, FULL RIGHT REGULAR, FULL RIGHT

[GBP2.5] [NEW]

PREMIER P2.5

REGULAR, FULL RIGHT REGULAR, FULL RIGHT

*SR BOOKING ONLY

* CUSTOM COLOR SHOWN AND MANY OTHER COLORS AVAILABLE

BINDINGLESS BINDINGLESS BINDINGLESS FRONT FACE FRONT FACE FRONT FACE Increased durability. Increased durability. Increased durability. **CENTERED PALM POSITION** CENTERED PALM POSITION **CENTERED PALM POSITION** PALM POSITION PALM POSITION PALM POSITION Balance. Balance. Balance. **NASH®** NASH® NASH® PALM PALM PALM Optimized feel. Optimized feel. Optimized feel. REINFORCED HAND REINFORCED HAND REINFORCED HAND PALM GUARD PALM GUARD PALM GUARD Durability. Durability. Durability. **VENTILATED MESH VENTILATED MESH VENTILATED MESH** PALM GUSSET PALM GUSSET PALM GUSSET Breathability. Breathability. Breathability. LOCK THUMB MOLDED THUMB MOLDED THUMB MOLDED THUMB LOCK THUMB LOCK THUMB PROTECTOR Protection. PROTECTOR Protection. **PROTECTOR** Protection. **HD FOAM WRAP FINGER FINGER** FINGER HIGH DENSITY FOAM WRAP LOW DENSITY FOAM WRAP WITH ADDED D30® PROTECTION **PROTECTORS PROTECTORS** Protection. **PROTECTORS** Protection. Protection. HEAT LAMINATED DUAL DENSITY FOAM LAMINATED DUAL DENSITY FOAM LAMINATED DUAL DENSITY FOAM BLOCKING BLOCKING BLOCKING WITH PE WITH PE BOARD BOARD BOARD Rebound control. Rebound control. Rebound control. ANATOMICAL & ADJUSTABLE CUFF ANATOMICAL & ADJUSTABLE CUFF ANATOMICAL & ADJUSTABLE CUFF **CUFF CUFF** CUFF Freedom of movement. Freedom of movement. Freedom of movement.

**THESE ARE THE STOCK SPECS, SR PRO CAN ALSO BE ORDERED WITH CUSTOM SPECIFICATIONS































EXTREME FLEX III PADS

Re-engineered with our pro goalie feedback, the Extreme Flex III is now the lightest goal pad since the inception of the Extreme Flex pads. They provide explosive power pushes and game changing stability.

SPEED SKIN TECHNOLOGY

Quick gliding and explosive power pushes.



OWD CORE System

Optimized Weight Distribution provides great speed in the crease.



QK5 STRAPPING SYSTEM

Exceptional 5-Hole closure.







EXTREME FLEX III CATCH GLOVE

Top corner coverage with double tee design to follow the puck into the pocket.



DOUBLE T POCKET

Increased visibility in the pocket.



D30® TECHNOLOGY

Increased protection and shock absorption.





NEW ONE PIECE CUFF DESIGN

More coverage top corner.



Proven performance with every blocked shot, the new Extreme Flex III blocker provides another level protection on your first finger with D30® Smart Material technology and a redesigned first finger protector.



SHALLOW FINGER PROTECTOR

Greater comfort and protection.



D30[®] TECHNOLOGY

Increased protection and shock absorption.





ADJUSTABLE Cuff

More mobility for rebound control and stick handling.









SIZES

33+2, 34+2, 34+3, 35+3, CUST CUST ONLY







33+1, 34+1, 34+2, 34+3 29+1, 31+1, 32+1





[GPE3.5] **EXTREME FLEX** *E3.5 GOAL PADS*

33+1, 34+1, 35+1 24+1, 26+1, 28+1, 30+1 20, 22

*SR BOOKING ONLY

* CUSTOM COLOR SHOWN AND MANY OTHER COLORS AVAILABLE

OUTER FLEX

SINGLE BREAK Maximize Coverage.

OUTER FLEX

SINGLE BREAK

Maximize Coverage.

OUTER FLEX

SINGLE BREAK

Maximize Coverage.

INNER FLEX

PRE-CURVED SINGLE BREAK CORE Closes the 5 hole.

INNER FLEX

PRE-CURVED SINGLE BREAK CORE Closes the 5 hole.

INNER FLEX

PRE-CURVED SINGLE BREAK CORE

Closes the 5 hole.

BOOT FLEX

90 DEGREE WITH TORSIONAL FLEX Power push.

90 DEGREE WITH TORSIONAL FLEX Power push.

90 DEGREE WITH TORSIONAL FLEX

Power push.

CHANNEL

DEEP ULTRA SOFT Freedom of movement.

CHANNEL

DEEP ULTRA SOFT Freedom of movement.

CHANNEL

DEEP ULTRA SOFT

Freedom of movement.

CALF STRAP OPTION

LEG CHANNEL/ TIGHT FIT 1 CALF STRAP

Lightweight with closer feel to the leg for better control. LEG CHANNEL/ CALF STRAP OPTION

TIGHT FIT 1 CALF STRAP

Lightweight with closer feel to the leg for better control. LEG CHANNEL/ **CALF STRAP**

TIGHT FIT 1 CALF STRAP Lightweight with closer feel

SINGLE ADJUSTABLE KNEE OR BELOW KNEE

KNEE STRAP

SINGLE ADJUSTABLE KNEE OR BELOW KNEE

KNEE STRAP

to the leg for better control.

KNEE STRAP

Customize fit.

the 5 hole.

SYSTEM Customize fit.

SYSTEM

OPTION

SINGLE ADJUSTABLE KNEE OR BELOW KNEE (SR ONLY) BELOW KNEE FIXED SINGLE (JR/YT ONLY)

Customize fit.

KNEE CRADLE

RECESSED FOAM WITH REMOVABLE KNEE **CRADLE WRAP** Deeper knee cradle help closing

KNEE CRADLE

RECESSED FOAM WITH REMOVABLE KNEE **CRADLE WRAP**

Deeper knee cradle help closing the 5 hole.

KNEE CRADLE

SR: RECESSED FOAM WITH REMOVABLE KNEE CRADLE WRAP

Offers the greatest weight balance for quicker transition into butterfly.

NEW LIGHTWEIGHT / THIN MOLDED FOAM CORE

JR/YT: SOFT FOAM NO OUTER KNEE WRAP

CORE

NEW LIGHTWEIGHT / THIN MOLDED FOAM CORE

Offers the greatest weight balance for quicker transition into butterfly.

Deeper knee cradle help closing the 5 hole. NEW LIGHTWEIGHT / THIN MOLDED FOAM CORE

Seals pad to the ice.

KNEE RAISER

PE FOAM

Offers the greatest weight balance for quicker transition into butterfly.

KNEE RAISER

3D INJECTION MOLDED EPP FOAM

Seals pad to the ice.

KNEE RAISER

Seals pad to the ice.

PE FOAM

PROTECTOR

N/A

THIGH **PROTECTOR** LEGAL THIGH AND KNEE PROTECTOR

Protects thigh and knee.

PROTECTOR

LEGAL THIGH PROTECTOR Protects top of the knee.

****THESE ARE THE STOCK SPECS, SR PRO CAN ALSO BE ORDERED WITH CUSTOM SPECIFICATIONS

WWWW (SR ONLY)

















BOOKING COLORS [GPE3.5CC]









REGULAR, FULL RIGHT REGULAR. FULL RIGHT (CUSTOM ONLY)



EXTREME FLEX

REGULAR, FULL RIGHT REGULAR, FULL RIGHT



REGULAR, FULL RIGHT REGULAR, FULL RIGHT REGULAR, FULL RIGHT

*SR BOOKING ONLY

* CUSTOM COLOR SHOWN AND MANY OTHER COLORS AVAILABLE

CUFF / THUMB

ONE PIECE

Maximize Coverage.

CUFF / THUMB

ONE PIECEMaximize Coverage.

CUFF / THUMB

ONE PIECE

Maximize Coverage.

BREAK ANGLE

Middle of hand closure.

BREAK ANGLE

Middle of hand closure.

BREAK ANGLE

Middle of hand closure.

PALM STIFFNESS GAME READY FIT WITH ADDED D30® PROTECTION

Easy break-in with great protection.

PALM STIFFNESS

GAME READY FIT Easy break-in.

PALM STIFFNESS **GAME READY FIT** Easy break-in.

WRIST STRAP

WEBBING STRAP

Quick easy adjustment.

WRIST STRAP

WEBBING STRAP Quick easy adjustment.

WRIST STRAP

DOUBLE STRAIGHT TEE

WEBBING STRAP Quick easy adjustment.

POCKET

DOUBLE STRAIGHT TEE Helps track the puck.

POCKET

Helps track the puck.

POCKET

DOUBLE STRAIGHT TEE Helps track the puck.

FINGER

RAISED FOAM FINGER PADDING

Great protection.

FINGER GUARD RAISED FOAM FINGER PADDING Great protection.

FINGER

CUFF/THUMB

LOW DENSITY FINGER PADDING Great protection.

CUFF/THUMB COMPOSITION

INJECTION MOLDED PE AND PE FOAM Impact absorption.

COMPOSITION

INJECTION MOLDED PE AND PE FOAM Impact absorption.

COMPOSITION

INJECTION MOLDED PE AND PE FOAM Impact absorption.

THUMB

THUMB

THUMB RADIUS **CURVED**

Deflect puck into the pocket.

Deflect puck into the pocket.

CURVED Deflect puck into the pocket.

FINGER

SUREGRIP Quicker release. FINGER STALLS

NASH Quicker release. FINGER STALLS **EMBOSS SYNTHETIC** Quicker release.

****THESE ARE THE STOCK SPECS, SR PRO CAN ALSO BE ORDERED WITH CUSTOM SPECIFICATIONS





wwww















EXTREME FLEX III

ONLY)

REGULAR, FULL RIGHT REGULAR, FULL RIGHT (CUSTOM



[GBE3.9]

EXTREME FLEX

SIZES

REGULAR, FULL RIGHT REGULAR, FULL RIGHT

[GBE3.5]

EXTREME FLEX

SR

REGULAR, FULL RIGHT REGULAR, FULL RIGHT REGULAR, FULL RIGHT *SR BOOKING ONLY

* CUSTOM COLOR SHOWN AND MANY OTHER COLORS AVAILABLE

BINDINGLESS

More blocking surface with increased durability.

FRONT FACE

BINDINGLESS More blocking surface with increased durability.

FRONT FACE

BINDINGLESS

More blocking surface with increased durability.

PALM POSITION

FRONT FACE

CENTER PALM POSITION Great balance.

PALM POSITION

CENTER PALM POSITION Great balance.

PALM POSITION

PALM

CENTER PALM POSITION

Great halance.

PALM

SUREGRIP NASH Comfort with hand grip.

PALM

EMBOSS SYNTHETIC Hand grip.

EMBOSS SYNTHETIC

Hand grip.

PALM GUARD

REINFORCED HAND Offers durability.

PALM GUARD

REINFORCED HAND

Offers durability.

PALM GUARD

REINFORCED HAND

Offers durability.

PALM GUSSET

VENTILATED MESH

Increases breathability.

PALM GUSSET

VENTILATED MESH Increases breathability.

PALM GUSSET

VENTILATED MESH Increases breathability.

LOCK THUMB

MOLDED THUMB

LOCK THUMB

LOCK THUMB PROTECTOR

MOLDED THUMB

Greater protection.

PROTECTOR

Greater protection.

PROTECTOR

MOLDED THUMB Greater protection.

FINGER

HD FOAM WRAP WITH ADDED D30® PROTECTION Optimized protection.

FINGER PROTECTORS HIGH DENSITY FOAM WRAP Optimized protection.

FINGER **PROTECTORS** LOW DENSITY FOAM WRAP Optimized protection.

PROTECTORS

BLOCKING

BOARD

HEAT LAMINATED DUAL DENSITY FOAM WITH PE BOARD

Maximizes rebound control.

BLOCKING BOARD

LAMINATED DUAL DENSITY FOAM WITH PE BOARD

Maximizes rebound control.

BLOCKING BOARD

LAMINATED DUAL DENSITY FOAM

WITH PE BOARD Maximizes rebound control.

CUFF

ADJUSTABLE FIT

Better stick handling.

ADJUSTABLE FIT Better stick handling.

CUFF

ADJUSTABLE FIT

Better stick handling.

***THESE ARE THE STOCK SPECS, SR PRO CAN ALSO BE ORDERED WITH CUSTOM SPECIFICATIONS







CHIC

















[GPRFLXSP] - CUSTOM ORDERS ONLY **RETRO FLEX PADS**

The Retro Flex brings the newest innovation to a classic look with the collaboration of Eflex techonology and a vintage custom graphic.



Reduces rebounds, increases control.



















[GMRFLXSP] - CUSTOM ORDERS ONLY

RETRO FLEX GLOVE

The Retro Flex glove features a 600 degree angle for a mid hand closure or a 590 degree angle for a break closer to the thumb. Its one piece thumb and cuff design provides protection at the wrist area and the injection molded thumb maintains the glove shape on repeated impact.



STRAIGHT TEE

Traditional construction.



Maximum coverage.





ADJUSTABLE CUFF

Wrist mobility.

Maximized coverage.



EEA CONTRACTOR OF THE PARTY OF

[GBRFLXSP] - CUSTOM ORDERS ONLY

RETRO FLEX Blocker


The collaboration of a bindingless construction with the vintage graphic makes the classic blocker a more durable product throughout the season. The adjustable cuff allows the cuff area to open up for wrist mobility when playing the puck with a centered palm position to provide balance and adequate coverage above and below the hand.

CREAM NASH PALM

Soft comfortable feel.

YTFLEX GEAR

The YtFlex youth series is designed for goalies learning to play. Every feature and specification promotes the proper save fundamentals through the ideal sizing, fit and flexibility. At this level it is important for young goalies to have the confidence in the net like the pro goalie they aspire to be.





[GPYFLX]

YTFLEX GOAL PAD

ADJUSTABLE KNEE CRADLE

Proper fit and knee placement throughout the season.



EASY LEG STRAP SYSTEM

Youth leg strapping system for ease and simplicity.



COMFORT LEG CHANNEL

Loose fit design for comfort and freedom of movement.



[GMYFLX]

YTFLEX CATCH GLOVE

TWO PIECE DESIGN

Flexibility in learning to play.



GAME READY BREAK

Soft glove flex for easy hand closure.



ADJUSTABLE HAND STRAPS

Customizable.





[GBYFLX]

YTFLEX BLOCKER PRECURVED BOARD

Deflect the puck.



CENTERED PALM

Learn to play with proper hand position.



PROTECTION

Molded plastic and high density foam to protect the hand.





YTFLEX CHEST PROTECTOR

MOBILITY

Designed specific to youth sizing for optimum mobility.



ADJUSTMENTS

Multiple adjustment for customize fit.



PROTECTION

Belly, shoulder and arm protection.





[HPGYFX]

YTFLEX GOAL PANT

UPPER THIGH PROTECTION LIGHTWEIGHT

Designed specific to youth goalies.



Lightweight material and foam to reduce fatigue.



YOUTH FIT

Designed for youth sizing.













[GPYFLX] **YTFLEX SERIES**

SIZES YT 20", 22", 24", 26" [GMYFLX] YTFLEX SERIES

SIZES REGULAR, FULL RIGHT [GBYFLX] YTFLEX SERIES

SIZES ΥT REGULAR, FULL RIGHT

OUTER FLEX	SINGLE BREAK More coverage with flexibility.	CUFF / THUMB	TWO PIECE Wrist flexibility.	FRONT	PRE-CURVED SHAPE Deflect the puck.
INNER FLEX	PRE-CURVED DOUBLE BREAK CORE Closes the 5 hole.	BREAK ANGLE	590 More coverage.	PALM POSITION	CENTERED PALM POSITION Great balance.
BOOT CHANNEL	SHALLOW SOFT Freedom of movement.	PALM STIFFNESS	GAME READY Extremely easy to close.	PALM	NASH Maximized comfort.
LEG CHANNEL/ CALF STRAP OPTION	LOOSE FIT 1 CALF VELCRO STRAPS Comfortable and easy to adjust.	WRIST STRAP	WEBBING STRAP Quick adjustment.	PALM GUARD	REINFORCED HAND Offers durability.
KNEE STRAP SYSTEM	WEBBING SINGLE BELOW KNEE STRAP, SINGLE BOOT STRAP Quick adjustment.	POCKET	SINGLE STRAIGHT TEE Quick Adjustment.	PALM GUSSET	3D MESH Breathability.
KNEE CRADLE	ADJUSTABLE SOFT FOAM Customize fit.	FINGER GUARD	LOW DENSITY FINGER PADDING Greater protection.	LOCK THUMB Protector	MOLDED THUMB Offers protection.
CORE	HIGH DENSITY / LOW DENSITY FOAM Balanced weight.	CUFF/THUMB COMPOSITION	INJECTION MOLDED PE AND PE FOAM Impact absorption.	FINGER PROTECTORS	LOW DENSITY FOAM WRAP Offers protection.
KNEE RAISER	PE FOAM Seals pad to the ice.	INNER PALM	¼" POLYESTER FELT / FOAM Game ready flex.	BLOCKING BOARD	SINGLE DENSITY FOAM/PLASTIC Optimized rebound control.











TOR











TOR DET





(ABYFX) YTFLEX SERIES CHEST PROTECTOR

SIZES SIZING SPECS

S/M: CHEST: 9" ARM: 12" L/XL: CHEST: 11" ARM: 14" (HPGYFX)
YTFLEX SERIES
GOALIE PANT

SIZES

S/M: L/XL: WAIST: 18"-20" WAIST: 20"-22"

SHOULDER WINGS	SEGMENTED MOLDED PE FOAM Offers great protection.	WAIST	PROFILED WAIST Offers comfort.	
STERNUM	PE FOAM Increases protection.	THIGH Protection	2-PIECE MOLDED HD / PE FOAM Increases coverage and protection.	
CHEST	PE FOAM BLOCKS Offers great protection.	HIP Protection	MOLDED PE FOAM Reduces weight.	
BICEP/ Forearm	PE FOAM Offers great protection.	SPINE	SEGMENTED FOAM Increases comfort and fit.	
ELBOW	INDEPENDENT ADJUSTABLE ELBOW PROTECTOR Customized fit.	MATERIAL	200D NYLON WITH STRETCH ZONES Increases durability.	

SHOULDER CAP

EURO GOALIE STREET KIT

COMPRESSION MOLDED PE FOAMMaximizes coverage and protection.

SIZES 24", 28" **COLORS** WHITE/RED

KIT INCLUDES	Goal pads, catch glove, blocker and chest protector.
GOAL PADS	Square pro design, deep leg channel, adjustable lock system leg straps, pre-flexed foam construction.
CATCH GLOVE	Plastic reinforced catch surface, outside deflector, deep pocket, complete wrap back of hand protection.
BLOCKER	Lightweight impact foam insert, reinforced plastic insert, protective thumb design, contoured flex cuff design.
CHEST PROTECTOR	Articulated chest foam construction, durable nylon shell, back strap provides stability, soft comfort foam against body.





[AP7000] (ONE PAIR) TOE BRIDGE HD/LACING COLOR: WHITE



[AP7001] TOE BRIDGE/ LACING



[AP7003] (ONE PAIR) **BOOT STRAP** COLOR: WHITE



[AP7006] (ONE PAIR) **SHIN STRAP** COLOR: WHITE



[AP70092-AP70094] (ONE PAIR) CALF ELASTIC/ VELCRO SIZES: 2", 4"



[AP7007] (ONE PAIR) ADJUSTABLE SINGLE BUCKLE TAB COLOR: WHITE








[AP7008] (ONE PAIR) KNEE CRADLE ELASTIC/VELCRO COLOR: WHITE





4-PACK [AP7002] **TOE SCREWS** COLOR: WHITE



SUPER TACKS ASI GOALIE [NEW]

After revolutionizing player skates with the introduction of Super Tacks, it's now time for CCM to bring its leading innovation to goalie skates. Introducing the all-new Super Tacks ASI goalie skate featuring a pioneering one-piece boot specifically designed for goalies' movements and performance needs and for a more enhanced fit.

DUAL ZONE 360

A one-piece boot with a dual stiffness profile specifically designed for goalies' fit and performance needs. A more flexible upper provides additional comfort and helps the goalie's foot movement for better power pushes. A super stiff carbon composite under boot helps provide excellent energy transfer and responsiveness during power pushes.



ASYMMETRIC FLEX STANCE CONTOUR


A lower cut boot collar, shaped and molded to allow the goalie to flex deep into the stance for a fast butterfly drop and to also benefit from extremely quick recovery and speed to power-push position.



ATTACK PROFILE HOLDER

A new-age holder engineered with a minimalist design to provide goalies with a best in class angle of attack and significantly reduced weight, all while offering the protection they need.







[SKASIG] [NEW] SUPER TACKS ASI

D FULL/HALF EE FULL/HALF

[SK908G] [NEW]

TACKS 9080

FULL/HALF FULL/HALF

[SK908G] [NEW] **TACKS 9060**

FULL FULL

QUARTER Pagkage	DUAL ZONE 360 TECHNOLOGY One-piece boot frame with stiff lower portion and flexible upper for comfort.	QUARTER Pagkage	3D-LASTED TECHNOLOGY High-precision ergonomic skate boot giving players an excellent, locked-in feel.	QUARTER PACKAGE	METAFRAME TECHNOLOGY WITH SYNTHETIC COMPOSITE New ergonomic boot shaping system providing the best fit for this segment.
MATERIAL	CARBON COMPOSITE Premium carbon composite offers excellent energy transfer for power pushes.	MATERIAL	ROCKETFRAME COMPOSITE NHL-caliber lightweight composite material.	CORE	SPEEDCORE 1 STIFFNESS Lightweight and thermo-formable core generating excellent performance.
FIT	ANATOMICAL Form-fitting one-piece boot frame increases the foot contact area with the entire skate boot.	CORE	SPEEDCORE 2 STIFFNESS Lightweight, rigid and thermo-formable core generating excellent performance.	TONGUE	FELT TONGUE WITH EMBOSSED LACE-BITE PROTECTION 7mm felt with reinforcement layers for increased comfort and protection.
CORE	SPEEDCORE 3 STIFFNESS Super lightweight, rigid and thermo-formable core generating ultimate performance.	BOOT COLLAR	ASYMMETRIC FLEX STANCE Designed to allow the goalie to flex deeper into the stance and benefit from extremely quick recovery to stand back up.	LINER	HD MICRO FIBER WITH DURAZONE ABRASION PROTECTION High resistance to wear, while providing comfort and durability.
BOOT COLLAR	ASYMMETRIC FLEX STANCE Designed to allow the goalie to flex deeper into the stance and benefit from extremely quick recovery to stand back up.	TONGUE	TRITECH FLEX WITH MOLDED LACE-BITE PROTECTION Advanced protection, comfort and the forward flex goalies need.	OUTSOLE	CONCAVE REINFORCED INJECTION Rigid design that helps energy transfer.
TONGUE	TRITECH FLEX WITH MOLDED LACE-BITE PROTECTION Advanced protection, comfort and the forward flex goalies need.	LINER	TOTALDRI PRO WITH DURAZONE ABRASION PROTECTION High performance moisture-wicking material keeps feet dry and skates light	FOOTBED	ANATOMICAL RESPONSE Provides support and comfort.
LINER	TOTALDRI PRO WITH DURAZONE ABRASION PROTECTION High performance moisture-wicking material keeps feet dry and skates light.	OUTSOLE	CONCAVE REINFORCED TPU Rigid design that helps energy transfer.	HOLDER	ATTACK PROFILE HOLDER Extra light goalie holder with low-rim design and highly reinforced toe and blade area to protect goalie and skate.
MIDSOLE	LIGHTWEIGHT COMPOSITE MIDSOLE Enhanced energy transfer platform for blade to boot interface.	FOOTBED	ANATOMICAL RESPONSE Provides comfort and support.	RUNNER	PROLITE G STAINLESS High performance blade with excellent edge life.
FOOTBED	D30® COMFORT FOOTBED Insole with extra comfort and support specifically for goalies.	HOLDER	ATTACK PROFILE HOLDER Extra light goalie holder with low-rim design and highly reinforced toe and blade area to protect goalie and skate.		
HOLDER	ATTACK PROFILE HOLDER Extra light goalie holder with low-rim design and highly reinforced toe and blade area to protect goalie and skate.	RUNNER	PROLITE G BLACK High performance blade with oxide treatment for a longer edge life and a greater resistance to corrosion.		
RUNNER	PROLITE G BLACK High performance blade with oxide treatment for a longer edge life and a greater resistance to corrosion.				

RIBCOR 50K GOALIE SKATE

The RibCor 50K was designed with proven technology to be the best Pump skate we ever made and tailored specifically to the needs of the best goalies in the world. Feedback from our large stable of NHL goalies led to technological enhancements to the Pump. quarter and cowling. The end result is power, flexibility and range of motion helping to achieve better overall agility for goalies.

PROLITE GS COWLING

Ultra light cowling for an extremely fast recovery from post to post. An aggressive push-off angle for today's goalies.



ADVANCED PUMP™

The next generation in Pump[™] technology is more efficient in offering a personalized pro fit with added comfort.



RIBCOR ELITE QUARTER/CORE Enhanced pro ribbed reinforcement harnesses flexion to help generate power and agility.







[SK50PG]

RIBCOR 50K GOALIE SKATE

SIZES SR 6-12 D, EE FULL/HALF

[SK44PG]

RIBCOR 44K

FULL/HALF FULL/HALF

PUMP	ADVANCED PUMP™ Most efficient Pump™ to date for personalized fit with added comfort.	PUMP	ADVANCED PUMP™ Most efficient Pump™ to date for personalized fit with added comfort.
QUARTER Pagkage	RIBCOR ELITE Enhanced pro ribbed reinforcement harnesses flexion for maximum power and agility.	QUARTER	RIBCOR FLEX Light weight structure for enhanced forward flexion and durability.
CORE	HEAT-MOLDABLE FLEXCORE Lightweight and thermo-formable core for maximum comfort and reactiveness.	CORE	LIGHTWEIGHT ELITE SYNTHETIC CORE Enhanced support and durability.
LINER	DUAL ZONE WITH TACKY NASH AND CLARINO Keeps the foot dry and enhances heel lock with maximum durability at the top eyelets.	LINER	DUAL ZONE LIGHTWEIGHT TRICOT Comfortable fit and durability.
MIDSOLE	COMPOSITE MIDSOLE Lightweight support for enhanced blade to boot interface and comfort.	FOOTBED	MOLDED CCM FOOTBED For comfort and durability.
FOOTBED	GRIPTONITE Reduces foot movement to increase energy transfer.	LACING SYSTEM	SKATE LOCK Skate Lock isolates two lacing zones for customized tightness every time.
LACING System	SKATE LOCK Skate Lock isolates two lacing zones for customized tightness every time.	TONGUE	2-PIECE HIGH DENSITY FELT TONGUE Provides excellent fit and comfort.
TONGUE	TRIGUARD TONGUE Lightweight with enhanced lace bite protection for maximum fit and comfort.	COWLING	PROLITE GS WITH NYLON IMPACT INSERTS Light weight with increased recovery angle for quicker recovery to the set position.
COWLING	PROLITE GS WITH CARBON IMPACT INSERTS Light weight with increased recovery angle for quicker recovery to the set position.	RUNNER	PROLITE G STAINLESS STEEL Quality stainless for long term performance.
RUNNER	PROLITE G STAINLESS STEEL Provides superior edge life for long term performance.		



[CWLLCP] [PAIR] ATTACK PROFILE HOLDER



(PLGSB) (PAIR) **GOALIE PROLITE G BLACK OXIDE RUNNER**



[CWLPGS] [PAIR] **PROLITE GS COWLING**



[PLGS] [PAIR]

GOALIE PROLITE G

PROLITE LOCURVE & PROLITE GS SIZE CHART

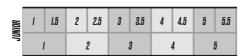
TACKS BOOT HOLDER



JUNIOR	1	1.5	2	2.5	3	3.5	4	4.5	5	5.5
3	ı		i	2		3		4	ł	5

SENIOR	6	6.5	7	7.5	8	8.5	9	9.5	10	10.5	11	11.5	12
SEI	5	ı	6		7	8	}		3	IL	1	1	1

RIBCOR BOOT COWLING



SENIOR	6	6.5	7	7.5	8	8.5	9	9.5	10	10.5	II	11.5	12
SEN		6	7	7	Ł	3	į	3	1	0	1	1	12

GOALIE SKATE COMPARISON





SUPER TACKS ASI

I PIECE BOOT Dual zone 360 technology

One-piece carbon composite boot with a stiff lower portion and flexible upper to improve attack and recovery.

ANATOMICAL FIT

Form-fitting one-piece boot frame increases the foot contact area with the entire skate boot for a comfortable and responsive fit.

SUPER TACKS ASI PIEGE BOOT 2 PIEGE BOOT

TACKS

2 PIECE TECHNOLOGY

Uniform boot stiffness with strategic reinforcements and elite level support.

FIT Contoured fit

Two-piece construction comfortably envelops and molds around the goalie's foot.

BOOT DESIGN ASYMMETRIC FLEX STANCE ENHANCED

Lower boot cut designed for improved ankle mobility to allow the goalie to flex deeper into the stance and benefit from extremely quick recovery.



BOOT DESIGN ASYMMETRIC FLEX STANCE

Boot collar shaped and molded to allow the goalie to flex deep into the stance and benefit from quick recovery.

TONGUE TRITECH FLEX ZONE

Advanced TriTech Flex Zone, molded tongue, and lace-bite protection for enhanced forward mobility, deeper stance, protection and comfort.



TONGUE Multi layer felt & D30®

Thick felt layer with D30® Smart Material provides protection and comfort.

ATTACK PROFILE HOLDER

Ultra lightweight holder designed to significantly increase a goalie's attack angle versus previous generation cowlings, and provide excellent power-push responsiveness.



PREMIER II



Building on the success of the Premier Plus, the new and improved Premier II not only delivers great performance and feel, but also uncompromised durability. For the first time, it will feature Sigmatex spread-tow technology on the paddle and shaft, providing increased strength while maintaining a light weight. The design of the stick has also been taken to the next level with the use of a light-colored Sigmatex spread-tow. Lastly, the durability of the shaft has been greatly enhanced with the addition of Sigmatex as well as improved shaft compaction and overall consistency.

SILVER SIGMATEX SPREAD-TOW TECHNOLOGY

Improves performance due to its lighter weight while providing great strength on the paddle and shaft. The lighter design appeals to goalies while eliminating the weight added by extra paint.



SHAFT IMPROVEMENTS

Better consistency in shaft compaction minimizes weak points, providing greater corner strength.



ADDED FEEL

Dampening of vibrations due to ZeroFlux technology gives goalie better rebound control while providing great shooting and passing control.





OFFERING

CRAWFORD - L/R SR: 27" / 26" / 25"

INT: 24"

JR: 23"

[HSPP2C] [HSPP2P] [NEW] PREMIER II

COMPOSITE STRUCTURE FEATURING ZEROFLUX TECHNOLOGY

A lightweight structure designed to diminish vibrations for uncompromised feel and rebound control.

SHAFT

MATERIAL

GRIP

GRIP

BETTER COMPACTION CONSISTENCY

Enhanced durability due to greater shaft strength.

SILVER SIGMATEX SHAFT AND PADDLE

An exclusive spread tow fabric developed by one of the world's leaders in composite technology that is not only ultra-lightweight, but very strong

due its high tension weaving process.

RE-DESIGNED AND IMPROVED STIKTAK GRIP

Redesigned and re-oriented raised grip to provide greater control while shortening the grip area on the backhand for a quicker pokecheck.

OFFERING

COLORS:

WHITE / BLACK

CRAWFORD - L/R

SR: 27"/26"/25"

INT: 24"

JR: 23"/21

BOOKING ONLY COLORS: WHITE / RED WHITE / BLUE

CRAWFORD - L SR: 27"/26"/25"

INT: 24"

JR: 23"

CEM

CEM

[HSR29C] [HSR29P] [NEW] *PREMIER P2.9*

COMPOSITE STRUCTURE FEATURING ZEROFLUX TECHNOLOGY

A lightweight structure designed to diminish vibrations for uncompromised feel and rebound control. CONSTRUCTION

BETTER COMPACTION CONSISTENCY SHAFT

Enhanced durability due to greater shaft strength.

SILVER SIGMATEX SHAFT

An exclusive spread tow fabric developed by one of the world's leaders in MATERIAL composite technology that is not only ultra-lightweight, but very strong

due its high tension weaving process.

RE-DESIGNED AND IMPROVED STIKTAK GRIP

Redesigned and re-oriented raised grip to provide greater control while shortening the grip area on the backhand for a quicker pokecheck.

OFFERING

COLORS:

WHITE / BLACK

CRAWFORD - L/R

SR: 27"/26"/25"

INT: 24"

JR: 23" / 21"

BOOKING ONLY COLORS WHITE / RED WHITE / BLUE

CRAWFORD - L SR: 27"/26"/25"

INT: 24"

[HSR25C] [HSR25P] [NEW]

PREMIER P2.5

CONSTRUCTION

COMPOSITE STRUCTURE FEATURING ZEROFLUX TECHNOLOGY

A lightweight structure designed to diminish vibrations for

uncompromised feel and rebound control.

STIKTAK GRIP GRIP

Lightweight and very durable.

DESIGN

COMBINATION OF MATTE AND GLOSSY FINISH All the great benefits of grip combined with the look

and feel of matte finish.





EXTREME FLEX III

Our new Extreme Flex 3 foam core line is the result of a close collaboration with our NHL goalies. By improving the consistency and weight of our shafts, we are able to deliver an unmatched level of performance while providing goalies with the traditional feel they want. A big emphasis was also placed on developing junior sticks that are better designed for the needs of younger goalies. Everything from the flex profile to the blade has been improved.

APPROVED BY PROS

The new Extreme Flex III was developed by working closely with our NHL goalies. As a result, we have seen even more pro goalies switch to our Extreme Flex III stick.



CONSISTENT PERFORMANCE AND FEEL

The shaft has been improved to not only be lighter. but also a lot more consistent. This ensures that goalies can rely on the same great performance and feel each time they step on the ice.



IMPROVED JUNIOR STICKS

to help younger goalies control and pass the puck better. The flex profiles have been improved and the curves are longer and bigger.





OFFERING [HSXF3P] [HSXF3F] **EXTREME FLEX III** PRICE SR: 27" 26" 25" FULL GRAPHITE BLADE COLORS: BLADE Exceptional feel and control. **JR:** blade is made of fiberglass and graphite laminates. WHT/BLK WHT/NAVY *BOOKING ONLY WHT/RED *BOOKING ONLY FOAM CORE REINFORCED WITH FIBERGLASS AND GRAPHITE PADDLE Lightweight, pro feel and durability. ASPEN CORE WITH FIBERGLASS AND GRAPHITE LAMINATES HANDLE Consistently light and very durable. **OFFERING** [HSX39P] [HSX39F] EXTREME FLEX E3.9 PRICE SR: 27" 26" 25" POLYUERETHANE FOAM INJECTED BLADE WITH FIBERGLASS REINFORCEMENTS BLADE COLORS: For strength and feel. WHT/BLK WHT/NAVY *BOOKING ONLY WHT/RED *BOOKING ONLY FOAM CORE WITH FIBERGLASS PADDLE INT: 24" Reduces vibration from impact. COLORS: WHT/BLK JR: 23" **MULTI-LAMINATE HANDLE** High durability. 21" HANDLE COLORS: WHT/BLK

OFFERING

PRICE

SR: 25"

COLORS: CLR/BLK

JR: 23" 21"

COLORS:

CLR/BLK *LEFT ONLY

SBL

YT: 18"

COLORS: CLR/BLK [HSX35P]

HANDLE

EXTREME FLEX E3.5

ASH BLADE BLADE

For great durability.

ASH PADDLE WITH FIBERGLASS REINFORCEMENTS Lightweight and very durable. PADDLE

MULIT-LAMINATE SHAFT High durability.

GOALIE CURVE CHART





PRICE - P1 (142-3)

CRAWFORD - P4 (182-2)

POSITION SIZE **OPENESS** HEEL **MEDIUM VERY OPENED**

BENEFITS

FOR GOALIES WHO LIKE TO **CLEAR THE ZONE IN THE AIR** AND/OR OFF THE GLASS

POSITION SIZE **OPENESS**

HEEL BIG **SLIGHTLY OPENED**

BENEFITS

DEEP CURVE TO HELP MOVE THE PUCK UP QUICKLY

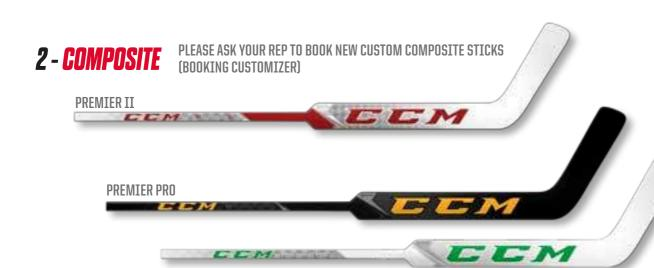
CUSTOMIZER

PLEASE VISIT FOR MORE INFORMATION:

CCMHOCKEY.COM/EN/PRODUCT/GOALIE/CUSTOMIZER









EXTREME FLEX SHIELD II CHEST PROTECTOR

MOBILITY AND PROTECTION

Inspired by the desire to optimize mobility without sacrificing protection. the Extreme Flex Shield II redefines dominating the crease. Improved design boasts tactical protective features in the rib area for Reverse-VH. Strategically integrated D30® technology protects from the hardest shots and allows you to play with confidence.

DUAL SEGMENTED DESIGN

Maximum chest and arm flexibility and mobility.



D30[®] Technology

Added sternum protection.






REMOVABLE RIB FLAP PROTECTORS

Extra protection in the rib area when down in Reverse-VH position.







D30® TECHNOLOGY



Added sternum, bicep and forearm protection.



ADJUSTABLE FIT SYSTEM

Customized fit and weight balance.



SQUARE DESIGN

Broad coverage.





[ABEFS2] [NEW]

EXTREME FLEX SHIELD II

SIZES SR

SIZING SPECS

SMALL: CHEST: 18" ARM: 18"

MEDIUM: CHEST: 19" ARM: 19"

LARGE: CHEST: 20" ARM: 20" XLARGE: CHEST: 21" ARM: 21"



[ABPREMIER]

PREMIER PRO CHEST

SIZES SIZING SPECS

SR

SMALL: CHEST: 18" ARM: 18"

MEDIUM: CHEST: 19" ARM: 19"

LARGE: CHEST: 20" ARM: 20"

XLARGE: CHEST: 21" ARM: 21"

STERNUM

SHOULDER

WINGS

CHEST

3D MOLDED D30® SMART MATERIAL

Maximized protection.

QUICK RELEASE VELCRO ADJUSTMENT Customized fit.

MULTI-SEGMENTED HD/LD FOAMS WITH REMOVABLE RIB PROTECTOR

Offers great mobility.

BICEP/ FOREARM

COMPRESSION MOLDED HD FOAMOffers great protection and mobility.

ELBOW

SHOULDER CAP

INDEPENDENT ADJUSTABLE ELBOW PROTECTOR

Customized fit.

COMPRESSION MOLDED HD FOAMMaximizes coverage and protection.

STERNUM

MOLDED D30® SMART MATERIAL

Maximized protection.

SHOULDER WINGS

QUICK RELEASE VELCRO ADJUSTMENT

Customized fit.

CHEST

MULTI-SEGMENTED HD/LD FOAMS

Offers great mobility.

BIGEP/ ARMS

SQUARE DESIGN WITH MOLDED D30® SMART MATERIAL

Maximized coverage with great level of protection.

ELBOW CAP

JDP® INJECTION MOLDED PE CAP

Protection.

SHOULDER CAP

MOLDED HD FOAM WITH SKIN

Optimized protection.

BOOKING COLORS [ABEFS2CC]







EXTREME FLEX SHIELD E2.9 CHEST PROTECTOR

SIZES SR S, M, L, XL S, M, L
 SIZING
 SMALL:
 MEDIUM:
 LARGE:
 XLARGE:
 SMALL:
 MEDIUM:
 LARGE:

 SPEGS
 CHEST: 18"
 CHEST: 19"
 CHEST: 20"
 CHEST: 21"
 CHEST: 16"
 CHEST: 17"
 CHEST: 17"
 CHEST: 18"

 ARM: 18"
 ARM: 19"
 ARM: 20"
 ARM: 21"
 ARM: 17"
 ARM: 17"
 ARM: 18"



[ABR1.9]

PREMIER RI.9 CHEST PROTECTOR

SIZES	SR S	6, M, L, XL			INT	,	S, M, L	
SIZING SPECS	SMALL: CHEST: 18" ARM: 18"	MEDIUM: CHEST: 19" ARM: 19"	LARGE: CHEST: 20" ARM: 20"	XLARGE: CHEST: 21" ARM: 21"		ALL: ST: 16" II: 17"	MEDIUM: CHEST: 17" ARM: 17"	LARGE: CHEST: 18" ARM: 18"

STERNUM	MOLDED HD FOAM Protection.	STERNUM	PE FOAM Protection.
SHOULDER WINGS	QUICK RELEASE VELCRO ADJUSTMENT Customized fit.	SHOULDER WINGS	QUICK RELEASE VELCRO ADJUSTMENT Customized fit.
CHEST	MULTI-SEGMENTED HD/LD FOAMS WITH REMOVABLE RIB PROTECTOR Offers great mobility.	GHEST	MULTI-SEGMENTED PE FOAM Offers great mobility.
BIGEP/ FOREARM	COMPRESSION MOLDED HD FOAM Offers great protection and mobility.	BICEP/ ARMS	SQUARE DESIGN Maximized coverage.
ELBOW	INDEPENDENT ADJUSTABLE ELBOW PROTECTOR Customized fit.	ELBOW CAP	JDP® INJECTION MOLDED PE CAP Protection.
SHOULDER CAP	COMPRESSION MOLDED HD FOAM Maximizes coverage and protection.	SHOULDER CAP	MOLDED HD FOAM Protection.



[ABE2.5] [NEW]

EXTREME FLEX SHIELD

SIZES

SIZING SPECS

S/M

L/XL

CHEST: 15" / ARM: 15"

CHEST: 16" / ARM: 16"

OSFA

OSFA: CHEST: 14" / ARM: 14" [ABRI.5]

PREMIER RI.5 CHEST

SIZES JR SIZING SPECS

S/M, L/XL

S/M: CHEST: 15" ARM: 15"

L/XL: CHEST: 16" ARM: 16"

PE FOAM STERNUM Protection.

STERNUM

PE FOAM

Protection.

SHOULDER WINGS

QUICK RELEASE VELCRO ADJUSTMENT

Customized fit.

SHOULDER WINGS

QUICK RELEASE VELCRO ADJUSTMENT

Customize fit.

CHEST

MULTI-SEGMENTED PE FOAM Offers great Mobility.

CHEST

MULTI-SEGMENTED PE FOAM Offers great mobility.

BICEP/ FOREARM PE FOAM

Offers great protection and mobility.

BICEP/ ARMS

SQUARE DESIGN

Maximized coverage.

ELBOW

INDEPENDENT ADJUSTABLE ELBOW PROTECTOR

Customized fit.

ELBOW CAP

JDP® INJECTION MOLDED PE CAP

Protection.

SHOULDER CAP

COMPRESSION MOLDED PE FOAM

Maximizes coverage and protection.

SHOULDER CAP

MOLDED HD FOAM Protection.



EXTREME FLEX SHIELD II (NEW) GOALIE PANT

Now in its second generation, the Extreme Flex Shield II goalie pant incorporates the highly desired fitted shell of our PREMIER Pro goalie pant with a new tapered waist. The front shell incorporates articulating protection zones with integrated D30® technology. Performance-proven strategically engineered interior belt allows for the perfect fit while maximizing your coverage in the crease.

D30[®] TECHNOLOGY



Added protection.



INNER BELT

Amplified coverage.



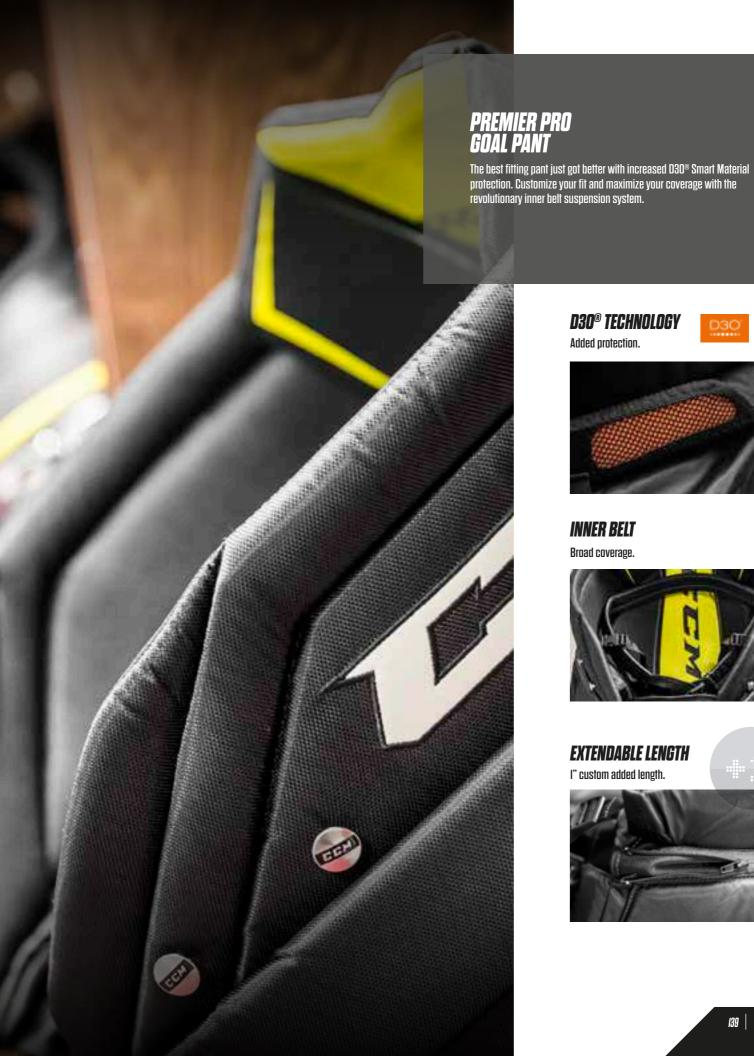
EXTENDABLE LENGTH

l" custom added length.










D30[®] TECHNOLOGY





INNER BELT

Broad coverage.



EXTENDABLE LENGTH

l" custom added length.







EXTREME FLEX SHIELD II GOALIE PANT

SIZES SR S, M, L, XL

 SIZING SPEGS
 SMALL:
 MEDIUM:
 LARGE:
 XLARGE:

 WAIST: 28"-32"
 WAIST: 32"-36"
 WAIST: 34"-38"
 WAIST: 38"-42"



[HPGPREMIER] PREMIER PRO GOALIE PANT

SIZES SR

SIZING SPECS

 SMALL:
 MEDIUM:
 LARGE:
 XLARGE:

 WAIST: 28"-32"
 WAIST: 32"-36"
 WAIST: 34"-38"
 WAIST: 38"-42"

WAIST	MOLDED SEGMENTED HD / LD FOAM	WAIST	MOLDED HD/LD FOAM
LENGTH EXTENSION	HIDDEN ZIPPER WITH 1" LENGTH EXTENDER	LENGTH EXTENSION	HIDDEN ZIPPER WITH 1" LENGTH EXTENDER
THIGH PROTECTION	MOLDED HD FOAM WITH LIGHTWEIGHT EPE FOAM	THIGH Protection	MOLDED HD FOAM WITH LIGHTWEIGHT EPE FOAM
HIP/GROIN PROTECTION	MOLDED HD FOAM / SEGMENTED D30® SMART MATERIAL	HIP/GROIN PROTECTION	MOLDED PLASTIC WITH LOW DENSITY FOAM / SEGMENTED D30® SMART MATERIAL
SPINE	MOLDED HD FOAM	SPINE	MOLDED EVA FOAM
MATERIAL	420D HIGH ABRASION TEXTURED NYLON WITH STRETCH ZONES	MATERIAL	420D HIGH ABRASION NYLON WITH STRETCH ZONES
BELT	INNER BELT SYSTEM	BELT	INNER BELT SYSTEM
COLORS	BLACK, NAVY	COLORS	BLACK, NAVY



EXTREME FLEX SHIELD E2.9 GOALIE PANT

SIZES SR S, M, L, XL

ZING SMALL: MEDIUM: LARGE: XLARGE:
PEGS WAIST WAIST WAIST WAIST
28"-32" 32"-36" 34"-38" 38"-42"

S, M, L

SMALL: MEDIUM: LARGE: WAIST WAIST 27"-29" 29"-30" 29"-31"



PREMIER R1.9 GOALIE PANT

SIZES SR S, M, L, XL

ZING SMALL: MEDIUM: LARGE: XLARGE:
WAIST WAIST WAIST WAIST
28"-32" 32"-36" 34"-38" 38"-42"

INT S, M, L

SMALL: MEDIUM: LARGE:
WAIST WAIST WAIST
27"-29" 29"-30" 29"-31"

И	NAIST	MOLDED SEGMENTED PE FOAM	WAIST	MOLDED PE FOAM
LI E	ENGTH EXTENSION	SR: N/A Int: Hidden Zipper with 1" Length Extender	LENGTH EXTENSION	SR: N/A Int: Hidden Zipper with 1" Length Extender
	THIGH PROTECTION	MOLDED PLASTIC WITH PE FOAM	THIGH PROTECTION	MOLDED PLASTIC WITH PE FOAM
	HIP/GROIN PROTECTION	MOLDED PE FOAM / SEGMENTED HD FOAM	HIP/GROIN Protection	MOLDED PLASTIC WITH PE FOAM / SEGMENTED PE FOAM
S	SPINE	MOLDED HD FOAM	SPINE	MOLDED EVA FOAM
M	MATERIAL	400D NYLON WITH STRETCH ZONES	MATERIAL	400D NYLON WITH STRETCH ZONES
В	BELT	INNER BELT SYSTEM	BELT	INNER BELT SYSTEM
G	GOLORS	BLACK, NAVY	COLORS	BLACK, NAVY



EXTREME FLEX SHIELD

SIZES

WAIST

LENGTH

THIGH

HIP

SPINE

MATERIAL

BELT

COLORS

PROTECTION

PROTECTION

EXTENSION

SIZING SPECS SMALL:

MEDIUM:

PE FOAM

WAIST: 22" - 24" WAIST: 23" - 25" WAIST: 24" - 27"

MOLDED SEGMENTED PE FOAM

MOLDED PLASTIC WITH PE FOAM

HIDDEN ZIPPER WITH 1" LENGTH EXTENDER

MOLDED PE FOAM / SEGMENTED HD FOAM

400D NYLON WITH STRETCH ZONES

INNER BELT SYSTEM

SR: BLACK, NAVY

YT: BLACK ONLY

OSFA

OSFA: WAIST: 20" - 22"



PREMIER R1.5

SIZES


SIZING SPECS

COLORS

BLACK, NAVY

SMALL: WAIST: 22" - 24" MEDIUM: WAIST: 23" - 25"
LARGE: WAIST: 24" - 27"

MOLDED PE FOAM WAIST LENGTH HIDDEN ZIPPER WITH 1" LENGTH EXTENDER EXTENSION THIGH MOLDED PLASTIC WITH PE FOAM PROTECTION HIP/GROIN MOLDED PLASTIC WITH PE FOAM / SEGMENTED PE FOAM **PROTECTION** SPINE PE FOAM MATERIAL 400D NYLON WITH STRETCH ZONES BELT INNER BELT SYSTEM



PRO GOALIE Mask

More protection and technology for the lightest CCM mask.

Lefevre



PRO NHL comfort with increased protection.





CARBON-TEK PROLITE SHELL

Lightweight design with carbon weave composite construction.



NEW OPTIMIZED PERIPHERAL VISON DESIGN

Increases vision to improve eye tracking.











D30

(GFLPRO) **PRO GOALIE MASK**

I.Q.SHION

[GFL1.9] 1.9 GOALIE MASK

(GFL).5) **1.5 GOALIE MASK**

SHELL	CARBON FIBER	SHELL	GLASS FIBER	SHELL	POLYCARBONATE
LINER	TRIPLE DENSITY VN WITH D30® SMART MATERIAL	LINER	TRIPLE DENSITY VN AND I.Q.SHION FOAM	LINER	VN FOAM
CAGE COMPOSITION	STAINLESS STEEL	CAGE Composition	STAINLESS STEEL	CAGE COMPOSITION	CARBON STEEL
CAGE	CERTIFIED CAT-EYE	CAGE	CERTIFIED CAT-EYE	CAGE	CERTIFIED CAT-EYE
CHIN CUP	PRO DUAL DENSITY FOAM CHIN CUP	CHIN CUP	ADJUSTABLE VELCRO WITH Dual density foam Chin Cup	CHIN CUP	FOAM CHIN CUP
SWEATBAND	TERRY CLOTH FABRIC	SWEATBAND	TERRY CLOTH FABRIC	SWEATBAND	TERRY CLOTH FABRIC
CERTIFICATIONS	CSA, HECC, CE	CERTIFICATIONS	CSA, HECC, CE	CERTIFICATIONS	CSA, HECC, CE
COLORS	BLACK, WHITE	COLORS	BLACK, WHITE	COLORS	BLACK, WHITE
SIZING SPEC	SMALL: 21 %= 23 ½= 55 - 59 CM MEDIUM: 22 - 23 ½= 56 - 60 CM LARGE: 22 ½= 24 / 57 - 61 CM X-LARGE: 23 ½= 24 ¾= / 59 - 63 CM	SIZING SPEC	SMALL: 21 ½ - 23 ½ 54 - 58 CM MEDIUM: 22 - 23 ½ 56 - 60 CM LARGE: 22 ½ - 24 / 57 - 61 CM	SIZING SPEC	SR: 22 - 23 % _a / 56 - 60 CM JR: 20 % _a - 22 % _a / 53 - 58 CM Y7: 19 % _a - 22 % _a / 49 - 54 CM
HAT SIZE	SMALL: 6 ½ - 7 ½ - 7 ½ - MEDIUM: 7 - 7 ½ - LARGE: 7 ½ - 7 ½	HAT SIZE	SMALL: 6 3/4 - 7 3/4 MEDIUM: 7 - 7 3/2 LARGE: 7 3/6 - 7 5/6	HAT SIZE	SMALL: 6 1/4 - 6 3/4 MEDIUM: 7 5/6 - 7 1/4 LARGE: 7 - 7 1/2











ROYAL CARBON

RED CARBON BOOKING

BLACK CARBON

RED CARBON ROYAL CARBON

BOOKING









[GFMSTLSTR] *BOOKING ONLY

SIZES

S, M/L, XL

[GFMSTLNCCE] NON-CERTIFIED

S, M/L, XL

[GFMSTLCCE] CERTIFIED

SIZES

S, M/L, XL

[GFMCARSTR]

YOUTH STRAIGHT **GOALIE CAGE**

SIZES

CONSTRUCTION STAINLESS STEEL

CONSTRUCTION STAINLESS STEEL

CONSTRUCTION STAINLESS STEEL

CONSTRUCTION CARBON STEEL

*NON-CERTIFIED CAT-EYE CAGE

CERTIFIED CAT-EYE

CAGE

COLORS

CAGE

WHITE, CHROME

STRAIGHT BAR DESIGN

COLORS

WHITE, CHROME

COLORS

COLORS

SIZES

STRAIGHT BAR

SIZES

XLARGE CAGE FITS: M/L CAGE FITS:

SMALL CAGE FITS:

GFLPRO XL

GFLPRO M AND L GFL1.9 M AND L GFL1.5 SR

GFL1.9 SMALL

GFL1.5 JR

GFLPRO SMALL

SIZES

XLARGE CAGE FITS: M/L CAGE FITS:

SMALL CAGE FITS:

GFLPRO SMALL GFL1.9 SMALL GFL1.5 JR

GFLPRO XL

GFLPRO M AND L

GFL1.9 M AND L

SIZES

GFL1.5 SR

CHROME

XLARGE CAGE FITS: M/L CAGE FITS:

GFLPRO XL GFLPRO M AND L GFL1.9 M AND L GFL1.5 SR

SMALL CAGE FITS: GFLPRO SMALL GFL1.9 SMALL GFL1.5 JR

CHROME

YT CAGE FITS:

GFL1.5 YT

[ACMKIT]

ACCESSORY KIT

INCLUDES STRAPS AND SNAPS FOR GOALIE MASK

Colors: beige, Black

SNAP & ELASTIC BAND

Adjustment goalie mask snap with elastic band for all CCM goalie mask models.

Adjustment goalie mask strap for all CCM goalie mask models.





[ACSWBD]

SIZES Thick, Thin PACKS

Packs: 3 units/kit

Thick and Thin goalie mask sweatbands for all CCM goalie mask models.



[TGCCM]

SIZES

Pro design Lexan throat guard improves freedom of movement. Clear material with Anti-Fog allows greater visibility.



[ACCHINCCM]

Chin cup for all CCM goalie mask models.







BNO SHIRT STYLE THROAT COLLAR

SR JR L/XL S/M SIZES

- 34CM-43CM - 26CM-35CM

FEATURES

Mesh shirt with ballistic nylon coverage Soft comfortable neck coverage Sternum and clavicle protection CE + BNQ certified



[TC500]

M/L/XL - 30CM-43CM S/M - 26CM-35CM SIZES SR JR

FEATURES

Articulating protection Soft comfortable neck coverage CE + BNQ certified



GOALIE JOCK

SIZES

30", 38" 26", 30" 22", 26"

Molded cup protection Soft comfort padding **FEATURES** Waist foam protection Adjustable waist attachment

EEM [GJILL]

GOALIE JILL

SIZES WOMEN 28", 34"

GIRL 22", 26"

FEATURES

Molded pelvic protection Soft comfort padding Waist foam protection Adjustable waist fit





SIZES

FEATURES

Injection molded knee protection Articulating hinge thigh and knee design Elastic grip prevents slipping Fits with KPBELT



[KP1.9] 1.9 GOALIE KNEE

SIZES SR / INT

FEATURES

Round PE molded knee protection Deep knee support Elastic grip prevents slipping Fits with KPBELT



[KP1.5] 1.5 GOALIE KNEE

SIZES SR/JR/YT

FEATURES

Square foam knee protection Deep knee support Elastic grip prevents slipping Fits with KPBELT



[KPBELT] **GOALIE KNEE** TECTOR WAISTBAND

SIZES

SR WAIST: 32"-42" JR WAIST: 22"-28"

High density foam protection Knee wraparound protection Velcro adjustments

FEATURES

2.5 heavy duty stretch with adjustable Velcro waistband. **FEATURES** Extra durable 1.25" thigh straps with adjustable buckles.



LEGAL THIGH AND **KNEE PROTECTOR**

SIZES SR ONLY

[EBGCCM]

WHEELED **GOALIE BAG**

SIZES 38" L X 18" H X 20" W 1680D POLYESTER WITH HEAVY DUTY TARPAULIN Provides strength and durability against wear and tear. **3 ALL-TERRAIN WHEELS** Enhances mobility and stability anywhere. WHEELS U-SHAPED ZIPPER OPENING **OPENING** Wider access to main compartment for quick and easy packing. EXTERNAL GOALIE PAD STRAPS SYSTEM STRAP SYSTEM Facilitate transportation of your gear. **#10 INTERLOCKING ZIPPER ZIPPERS** Built to last. SIDE INTERIOR POCKETS PLAYER ID POCKET **ACCESSORIES** EEM

[EBGPRO]

PRO WHEELED GOALIE BAG

SIZES 1680D POLYESTER WITH HEAVY DUTY TARPAULIN FABRIC Provides strength and durability against wear and tear. 3 ALL-TERRAIN WHEELS WHEELS Enhances mobility and stability anywhere. FULL-LENGTH ZIPPER OPENING OPENING Facilitate packing and unpacking. MULTIPLE REINFORCED EXTERIOR GRAB HANDLES STRAP SYSTEM Facilitate transportation. **#10 INTERLOCKING ZIPPER ZIPPERS** Built to last. SIDE INTERIOR POCKETS PLAYER ID POCKET **ACCESSORIES**

















ISR 359 8800 / YT 359 88011

SIZES

LOGO

XS - XXL 120 - 160



XS - XXL 120 - 160

T9 TRUE NAVY



BODY Tactical DRY. Elastic binding at body and sleeve hem.

CCM screen print

CONTENT 96% polyester 4% spandex tech fleece w/ moisture wicking

Tactical DRY. Adjustable waistband with drawcord. Side pockets. CCM jacquard elastic at inner waistband. Elastic binding at hem opening. BODY

LOGO CCM heat transfer

CONTENT 96% polyester 4% spandex tech fleece w/ moisture wicking













T9 TRUE NAVY

[SR 359 8802 / YT 359 8803]

LOCKER ROOM

SIZES

T9 TRUE NAVY

XS - XXL 120 - 160 SR YT







XS - XXL 120 - 160 SR YT

[SR 359 8804 / YT 359 8805]

LOCKER ROOM



Tactical DRY. YKK vision zipper at CF. Elastic binding at body and sleeve hem. BODY

CCM heat transfer

96% polyester 4% spandex tech fleece w/ moisture wicking CONTENT

Side zipper pockets, lined hood with bungee adjustments (SR only). Elastic binding at the body and sleeve openings.

BODY

Strategically positioned CCM heat transfer Provides maximum embellishment zone.

CONTENT

96% Polyester / 4% Spandex Stretch tech fleece with moisture wicking











[J5588 / YT J5588] [Y 2/3]

SKATE SUIT JACKET

U_{A}		
SIZES	SR YT	XS - XXL 120 - 160



XS - XXL 120 - 160



BODY	Side zipper pockets with reflective tape, Venting at front armhole and back cut lines to provide greater comfort and breathability. Adjustable body hem with bungee and elastic binding at sleeve opening.	BODY	Side zipper pockets, adjustable waistband with drawcords, reflective tape at the back knees, auto lock zipper at bottom side leg to provide enhanced fit.
INSIDE	Superior stretch mesh lining, with an interior zipper for greater post embellishment access. Inner drop-in pocket with velcro closure. Jersey fabric in the inside collar.	INSIDE	Superior stretch mesh and taffeta lining, exposed CCM jacquard elastic waistband.
LOGO	Strategically positioned CCM embroideries to provide full front and back embellishment zones.	LOGO	Strategically positioned CCM embroideries.
CONTENT	100% polyester, 80gsm Repels water and prevents static cling.	CONTENT	100% polyester, 80gsm Repels water and prevents static cling.







[SR 359 8808 / YT 359 8809]

HD SUIT

12 BLACK

JA	<u> </u>	7
SIZES	SR	XS - XX





SIZES	SR	XS - XXL
	VT	120 - 16



	W 120 - 160		11 150 - 160
BODY	Tactical DEGREE. Adjustable body hem with bungee. Superior mesh lining quality. Heavy duty CF YKK zipper.	BODY	Tactical DEGREE. Adjustable waistband with drawcord. YKK zipper
INSIDE	Fellex 80g.	INSIDE	Fellex 80g.
LOGO	Flat embroidery	LOGO	Flat embroidery
CONTENT	100% polyester, 130gsm	CONTENT	100% polyester, 130gsm







19 GREY *BOOKING ONLY







19 GREY *BOOKING ONLY

[J7379 / YT J7379] [NEW]

SIZES S - 3XI 2XS - XL

BODY

INSIDE

CONTENT

12 BLACK

S-3XL 2XS - XL

LOGO





Light weight stretch woven fabric with printed film, $\frac{1}{4}$ zip center front and adjustable hood. Front kangaroo pocket with zippers with reflective tape, fleece inserts at underarm and back for added comfort and mobility. Laser cut holes at the underarm for better breathability, bungee adjustable body hem and elastic cuff at the sleeve openings.

Jersey fabric on the inside collar.

Strategically positioned CCM embroideries. Provides full front and back embellishment zones.

100% polyester, 155 gsm. Repels water and prevents static cling.

Light weight stretch woven fabric with printed film, full upper back with tech fleece for greater breathability and added comfort. Side zipper pockets, adjustable weistband with drawcords, reflective tape on the back knees, laser cut holes at knee for added breathability. Adjustable leg opening with bungee. Ref. to the sizing chart for inseam length. BODY

INSIDE Exposed CCM jacquard elastic waistband.

Strategically positioned CCM embroidery.

100% polyester, 155 gsm. CONTENT Repels water and prevents static cling.



CONTENT 50% Polyester / 50% Cotton - 305g - Rib 280g, Ultimate comfort.



12 Black



[F77841 / YT F7841]

SIZES SR YT

XS - XXL 120 - 160

BODY BODY Kangaroo style pocket, lined hood with skate lace Relaxed. LOGO LOGO CCM applique with embroidery Embroidery

[SR 359 7237 / YT 359 7236] TEAM SWEAT

XS - XXL 120 - 160

CONTENT 50% Cotton, 50% Polyester, 305 gsm











[SR 359 8832 / YT 359 8833]

TEAM TRAINING

SIZES

S - XXL 120 - 160

TEAM TRAINING

[\$5653 / YT \$5653] [Y 2/3]

12 BLACK

SIZES

XS - XXL 120 - 160



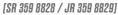
T9 TRUE NAVY

05 RED

01 WHITE

Tactical DRY. Adjustable waistband with drawcord. CCM jacquard elastic at inner waistband. BODY BODY Tactical DRY LOGO LOGO Heat transfer Heat transfer CONTENT 56% Cotton, 40% Polyester, 4% Spandex, 165gsm, Moistire wicking **CONTENT** 93% Polyester, 7% Spandex, Moisture wicking - 210 gsm





DRYLAND

SIZES

XS - XXL



SIZES SR



XS - XXL

12 BLACK

YI		120 - 160		
BODY	1	Short sleeve shirt, shorts, socks are Tactical Dry moisture management. straight set in sleeves, round neck, treatment.	BODY	Tactical DRY. Adjustable waistband with drawcord. Side pockets. CCM jacquard elastic at inner waistband. Elastic binding at hem opening.
PACKAGING	; (Gym bag with header card	LOGO	CCM embroidery
LOGO	(Screen print	CONTENT	52% cotton, 48% polyester

Tee: 89%poly/ 11%spdx, 175gsm. Short: 50%poly/ 38%cttn/ 12%rayon, 180gsm. Socks: 80%cttn/ 20%nylon. Bag: 100% PU CONTENT









[PN7385] [Y 1/2] [NEW]

SIZES

CONTENT

30, 32, 34, 36, 38, 40 *BOOKING ONLY

SIZES XS - XXL 120 - 160

INSIDE

Versatile casual sportswear 5-pocket pant, 4 way stretch fabric offers ultimate comfort. Highly breathable fabric. With a gusset crotch for BODY freedom of movement and a more comfortable wearing experience. Subtle HD printed CCM logo placement below the back waistband. LOGO

54% Polyester/47% cotton 9% Spandex - 260gsm

Zipper pockets with reflective tape, adjustable body hem with bungee. Adjustable sleeve opening with velcro, thick rib knit cuffs. Detachable hood with zipper, adjustable hood opening with bungee (SR only). BODY

> 150gsm insulation, microfleece inside collar. An interior zipper for greater post embellishment access and Inner drop-in pocket with velcro closure.

Strategically positioned CCM embroideries Provides full front and back embellishment zones LOGO

100% polyester, 130gsm (Black, True Navy) & 150gsm (Dark Grey Heather) SHELL CONTENT

BLACK



[J2858] [Y 3/3]

SIZES SR XS - XXL





[359 8816]



BODY	Tactical DEGREE. Adjustable, elasticized waist drawcord. Adjustable hood opening with bungee. Heavy duty center front YKK 2-way zipper. Hand warmer pockets at chest	ВОДУ	Tactical DEGREE. Rib collar, cuffs and waistband. Contrast center front and pocket zippers. Center front and pockets YKK zipper.
INSIDE	Flat embroidery	LOGO	Flat embroidery
LOGO	Fellex 340g body, 150g slv and hood	INSULATION	Fellex, 60gsm
CONTENT	100% polyester, 130gsm	CONTENT	100% polyester, 130gsm





T9 TRUE NAVY







T9 TRUE NAVY



[C6432]

CONTENT

OTHER

TEAM STRUCTURED

SIZES S/M - L/XL

Structured fl $\rm ex\,fit$ with a low crown micro pique front panel fabric and breathable foam mesh back panels. BODY BODY LOGO LOGO Flat embroidered CCM on visor.

50% Cotton / 50% Polyester

MOQ 6 units (Same size/color)



SIZES OSFA

> Structured adjustable mesh back trucker with a mid-crown. Washed cotton front panels and structured white mesh back panels with a snap closure. Flat embroidered CCM on visor.

CONTENT 50% Cotton / 50% Polyester

OTHER MOQ 6 units (Same size/color)





SIZES SR



[C6290]

BODY	Cuffed knit with a soft polar fleece lining and white jacquard stripes. Chunky multi-color pom and ribbed cuff.	BODY	Ribbed knit beanie.
LOGO	Raised embroidered CCM side logo.	LOGO	Raised embroidered CCM front logo.
CONTENT	100% Acrylic	CONTENT	100% Acrylic
OTHER	MOO 6 units (Same size/ color)	OTHER	MOQ 6 units (Same size/ color)





CONTENT 100% Cotton.

CONTENT 50% Polyester / 37% Cotton / 13% Rayon.





RED/WHITE





DARK GREEN/CREAM







RED/WHITE



* BOOKING ONLY

[F7841/ YT F7841] [NEW]

SIZES

BODY

LOGO

TRUE TO HOCKEY **PULLOVER LACE HOOD**

* BOOKING ONLY

[C7846 / YT C7846] [NEW]

Structured adjustable mesh back trucker with a mid-crown. Soft fabric washed front panels and soft mesh back panels with a duel color snap closure. Hidden Kangaroo style pocket. Hockey jersey inspired neckline with CCM debossed metal eyelets and skate lace draw cords. Contrast mesh lined hood, and rib cuffs and waistband BODY Mesh Applique CCM front logo. LOGO

Solid Colors: 70% Cotton/30% Poly - 305 gsm. Heather Grey: 50% Cotton / 50 Poly - 305 gsm. CONTENT

CONTENT 50% Cotton / 50% Polyester (Canvas)

Raised embroidered CCM.

OTHER MOQ 6 units (Same size/color)











T9.01 NAVY/WHITE



12.H6

BLACK/ATH YELLOW





RED/WHITE



BLACK/RED

[C7847 / YT C7847] [NEW]

TRUE TO HOCKEY FLAT BRIM SNAPBACK

* BOOKING ONLY

[C7848 / YT C7848] [NEW]

TRUE TO HOCKEY

13.61

DARK GREEN/CREAM

* BOOKING ONLY

SIZES	SR OSFA VT OSFA		SR OSFA VT OSFA
BODY	Tactel structured high crown cap and flat visor duel color snap back closure. Six panel construction with contrast color eyelets and visor.	BODY	Heather cuffed knit with a two color blend cuff and stripe, soft polar fleece lined interior for extra warmth and comfort, and a multi-color chunky pom.
LOGO	Raised embroidered CCM and high density printed Hockey.	LOGO	CCM raised embroidery.
CONTENT	53% Tactel / 33% Polyester / 14% Nylon.	CONTENT	100% Acrylic
OTHER	MOQ 6 units (Same size/ color)	OTHER	MOQ 6 units (Same size/ color)





2Q ARMY GREEN

9E 0CEAN BLUE (C7696 / YT C7696) [NEW] GRIT FLAT BRIM SNAPBACK

* BOOKING ONLY









12 BLACK



* BOOKING ONLY

SIZES	SR YT	OSFA OSFA	SIZES	SR YT	S/M, L/XL OSFA	SIZES	SR YT	OSFA OSFA
BODY		athered knit front panels, structured high crown h sublimated camo pattern back panels and nap closure.	BODY	Su str	iblimated camo pattern on the front panels, ructured flex fit with breathable foam mesh.	BODY	and	o tone heather crown knit, camo pattern on the cuff I soft polar fleece lined interior for extra warmth I comfort, and a multi color fine fringe pom.
LOGO	Cro	oss stitch raised embroidery center front CCM logo.	LOGO	Ra	ised embroidered CCM center front logo.	LOGO	CCI	M raised embroidery.
CONTENT	50	% Cotton / 50% Polyester.	CONTENT	96	S% Polyester / 4% Spandex.	CONTENT	100	1% Acrylic.
OTHER	MO	Q 6 units (Same size/ color)	OTHER	MC	OQ 6 units (Same size/ color)	OTHER	MO	Q 6 units (Same size/ color)





* BOOKING ONLY





9E OCEAN BLUE



* BOOKING ONLY

[F7689 / YT F7689] [NEW]

SIZES S-2XL

Jersey lined hood with drawcord adjustment (SR only), rib cuffs and rib waistband. All over camo printed front body. BODY

LOGO CCM Screen print.

S - 2XL S - XL

LOGO CCM soft hand screen print.

CONTENT 50% Polyester / 50% Cotton.

CONTENT 70% Polyester / 30% Cotton.







* BOOKING ONLY





[T7690 / YT T7690] [NEW]

SHORT SLEEVE

S - 2XL S - XL

* BOOKING ONLY



GRIT	TECH	
PULL	OVER	HOOD

SIZES

BODY

LOGO

SR S-2XL S-XL

Kangaroo style pocket, drawcord adjustment elastic binding at body and sleeve opening. Contrast mesh color hood lining.

CCM High density printed logo.

CCM front screen print. LOGO

CONTENT 100% Polyester with moisture wicking.

CONTENT

96% Polyester / 4% Spandex -Stretch tech fleece with moisture wicking.

PURE LOGO COLLECTION

[SR 359 7311 / YT 359 7310]

LOGO S/S Triblend tee

IZES SE

SR XS - XXL YT 120 - 160 BOOKING ONLY BOOKING ONLY

BODY

Slim

LOGO

CCM screen print

CONTENT 50% Polyester / 37% Cotton / 13% Rayon







08 ROYAL



T9 NAVY



[SR 359 7320 / JR 359 7321] [Y 3/3] [NEW]

LOGO Hoody

SIZES

XS - XXL 120 - 160 BOOKING ONLY

LOGO SNAP RACK

SIZES SR

NSFA

BOOKING ONLY

	11 TEO 100 DOOKINO ONEI		
FIT	Relaxed	BODY	Structured mid-crown flat visor adjustable snapback
ВОДУ	Kangaroo style pocket, rib cuffs & waistband	LOGO	Raised embroidered CCM logo on the front
LOGO	CCM screen print	CONTENT	100% Wool

CONTENT 50% Polyester / 50% Cotton - 305g

MEN BODY MEASUREMENTS (measurements shown are in inches)

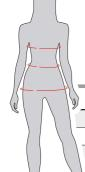
	ALPHA SIZE	2XS	XS	S	М	L	XL	2XL	3XL
	CHEST CIRCUMFERENCE	31 1/2 - 34	34 - 36 ¹ / ₄	36 ¹ / ₄ - 39 ³ / ₈	39 ³ /8 - 42 ¹ /2	42 1/2 - 46 1/2	46 ¹ /2 - 51	51 - 56	56 - 60 ⁵ / ₈
	WAIST CIRCUMFERENCE	26 ³/ ₄ - 29	29 - 31 1/ 2	31 ¹ / ₂ - 34 ⁵ / ₈	34 ⁵ / ₈ - 37 ³ / ₄	37³/ ₄ - 41³/ ₄	413/4-47	47 - 52	52 - 57
	HIPS CIRCUMFERENCE	32 1/4 - 33 1/ 2	33 1/2 - 34 1/2	34 ¹ /2 - 36	36 - 39	39 - 42	42 - 45 ⁵ /8	45 ⁵ /8 - 53	53 - 57
) _	INSEAM (SKATE PANT)	-	29 1/2	30	30 1/2	31	311/2	32	32¹/ 2
	INSEAM (CUFFED PANT)	-	29 1/2	29'/ 2	29¹/ 2	29 1/2	29 1/2	29 1/2	29 1/2
	INSEAM (SHORTS)	-	10	10	10	10	10	10	10

NUMERIC SIZE	30	32	34	36	38	40
WAIST CIRCUMFERENCE	30	32	34	36	38	40
INSEAM (PN7385)	34	34	34	34	34	34



YOUTH BODY MEASUREMENTS (measurements shown are in inches)

AGE GROUP / SIZE	3-5 / 2XS	5-7 / XS	7-9 / S	9-11 / M	11-13 / L	13 - 15 / XL
CHEST CIRCUMFERENCE	22 - 24	24 - 25 1/4	25 1/4 - 28	28 - 30 ³/ ₄	30 ³ / ₄ - 34	34 - 36
WAIST CIRCUMFERENCE	211/2-22	22 - 23 1/4	23 1/4 - 25	25 - 26 ³/4	26 ³ / ₄ - 28 ³ / ₄	283/4-30
HIPS CIRCUMFERENCE	23 5/8 - 25 1/4	251/4 - 26 3/4	26 ³ /4 - 29 ¹ /4	29 1/4 - 32	32 - 35	35 - 37
INSEAM (SKATE PANT)	18	20	22	24	27	29
INSEAM (CUFFED PANT)	15 ⁷ /8	181/2	213/8	23 ⁵ / ₈	25³/ ₄	281/8
INSEAM (SHORTS)	5	61/8	61/2	73/8	8	85/8



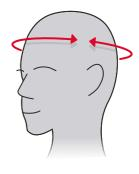
WOMEN BODY MEASUREMENTS [measurements shown are in inches]

	ALPHA SIZE	XS	S	М	L	XL
	CHEST CIRCUMFERENCE	32 ¹ / ₄ - 34 ⁵ / ₈	34 ⁵ /8 - 37	37 - 39 ³/ ₄	39 ³/ ₄ - 43	43 - 46 1/2
	WAIST CIRCUMFERENCE	26 - 28 ³/ ₈	28 ³ /8 - 30 ³ /4	30 ³ / ₄ - 33 ¹ / ₂	33 ¹ / ₂ - 37	37 - 41
\	HIPS CIRCUMFERENCE	36 - 38 1/4	38 1/4 - 40 1/2	40 1/2 - 43 1/4	43 1/4 - 46	46 - 49 1/4
\	INSEAM SKATE PANT	301/2	30'/2	301/2	301/2	301/2
	INSEAM LEGGING	261/2	27	271/2	28	281/2

MEASUREMENT FOR ADJUT HEADWEAR

WOULD	011	HAT SIZE				
INCHES	CM	FITTED	FULL FLEX	ADJUSTABLE		
21 1/4	53.9	6 3/4				
21 5/8	54.9	6 7/8	S/M			
22	55.9	7	3,			
22 3/8	56.8	7 1/8				
22 3/4	57.8	7 1/4		ONE SIZE		
22 1/8	58.7	7 3/8	L/XL			
23 1/2	59.7	7 1/2		(OSFA)		
23 7/8	60.6	7 5/8				
24 1/4	61.6	7 3/4				
24 5/8	62.5	7 7/8	XL/XXL			
25	63.5	8 1/4	1			

YOUTH HAT SIZE REFERENCE FLEX = 52-58 cm $ADJ = 53-55_{CM}$







PUT SWEAT IN ITS PLACE TACTICAL DRY WICKS MOISTURE AWAY FROM YOUR SKIN, HELPING YOU STAY DRIER AND COMFORTABLE



YOUR BODY IS AN AMAZING HEAT SOURCE TACTICAL DEGREE TRAPS BODY HEAT AND LETS SWEAT ESCAPE



STAY COOL AND COMFORTABLE TACTICAL COOL USES VENTILATION. MOISTURE MANAGEMENT AND FABRIC CONSTRUCTION TO HELP AID THE RELEASE OF HEAT



TACTICAL RESISTANT USES AN ANTI-MICROBIAL AGENT THAT HELPS CONTROLODOR FOR OPTIMAL FRESHNESS OF YOUR GEAR

Body sizing: Size specifications are based on body sizing measurements. Use this size chart as a guideline when ordering, allow enough room for ease of movement. Sleeve Length: Measure from the center back of the neck, over the point of shoulder and down the outer side of the arm to the wrist bone. Chest: Measure just under the arms. Waist: Loosely measure the narrowest circumference of the waist. Size charts are for reference only. Fit may vary depending on the construction and materials.

COMPRESSION APPAREL



[SR 359 7161 / JR 359 7162] **PRO 360 COMPRESSION** LONG SLEEVE TOP

SIZES	SR JR	S-XXL S-XL		SR JR	S-XXL S-XL
BODY		BASE360 Cut compression zones	BODY		BASE360 Cut compression zones
FIT		Anatomical fit	FIT		Anatomical fit
CONTENT		85% Polyester, 15% Spandex	CONTENT		85% Polvester. 15% Spandex



[SR 359 7164 / JR 359 7163] **COMPRESSION LONG SLEEVE TOP** WITH GEL APPLICATION

					
SIZES	SR JR	S-XXL S-XL		SR JR	S-XXL S-XL
BODY		Dry and cool with breathable mesh. Odor resistant	BODY		Dry and cool with breathable mesh. Odor resistant
FIT		Anatomical fit			Anatomical fit
CONTENT		85% Polyester, 15% Spandex	CONTENT		85% Polyester, 15% Spandex



[SR 359 7166 / JR 359 7165] **PRO 360 COMPRESSION PRO PANT**

WITH JOCK/TABS

[SR 359 7168 / JR 359 7167] **COMPRESSION SHORT SLEEVE TOP**

JK	S-XL
BODY	Dry and cool with breathable mesh. Odor resistant
FIT	Anatomical fit
CONTENT	85% Polyester, 15% Spandex

COMPRESSION APPAREL



[SR 359 7170 / JR 359 7169] **COMPRESSION PANT WITH GEL** APPLICATION/JOCK/TABS

SIZES SR S-XXL JR S-XL

FIT

BODY Dry and cool with breathable mesh. Odor resistant

Anatomical fit

CONTENT 85% Polyester, 15% Spandex



[SR 359 7175 / JR 359 7174]

COMPRESSION SHORT TH JOCK/TABS

JR S-XL

BODY Dry and cool with breathable mesh. Odor resistant

FIT Anatomical fit

CONTENT 85% Polyester, 15% Spandex



[SR 359 885]] [NEW]

COMPRESSION SHORT WITH JILL/TABS

ВОДУ	Dry and cool with breathable mesh. Odor resistant	BODY	Dry and coo
FIT	Anatomical fit	FIT	Anatomica



(SR 359 7(7()) **COMPRESSION PANT** H GEL APPLICATION

SIZES

BODY Dry and cool with breathable mesh. Odor resistant

FIT Anatomical fit

CONTENT 85% Polyester, 15% Spandex



[SR 359 7157 / JR 359 7159]

PERFORMANCE LONG SLEEVE **COMPRESSION TOP**

S-XXL JR S - XL

BODY Odor resistant. Moisture wicking. Breathable mesh

FIT 4-way stretch

CONTENT 85% Polyester, 15% Spandex



COMPRESSION SHORT TH JILL/TABS

BODY	Dry and cool with breathable mesh. Odor resistant
FIT	Anatomical fit

CONTENT 85% Polyester, 15% Spandex

PERFORMANCE APPAREL



PERFORMANCE COMPRESSION PANT

SIZES SR S-XXL 359 7188 **JR** S - XL 359 7187

BODY Odor resistant. Moisture wicking

FIT 4-way stretch

CONTENT 85% Polyester, 15% Spandex



PERFORMANCE COMPRESSION SHORT

SIZES SR S-XXL 359 7182

BODY Odor resistant. Moisture wicking

HT 4-way stretch

CONTENT 85% Polyester, 15% Spandex





PADDED GOALIE LONG SLEEVE TOP

SIZES SR S-XXL 359 7183 **JR** S/M - L/XL 359 7184

BODY Dry and cool. Odor resistant. Breathable mesh. Padded protection zones

HT stretch

CONTENT 85% Polyester, 15% Spandex

PRO 360 GOALIE

 SIZES
 SR
 S-XXL
 359 7186

 JR
 S - XL
 359 7185


BODY BASE360 cut protection zones. Dry and cool. Odor resistant

HT Anatomical fit

CONTENT 85% Polyester, 15% Spandex

PERFORMANCE APPAREL





PERFORMANCE LONG SLEEVE I NOSF FIT TOP

SIZES SR S-XXL 359 7189

<i>PERFORMANCE</i>	SHORT SLEEVE
LOOSE FIT TOP	

SIZES SR S-XXL 359 7149

ВОДУ	Odor resistant. Moisture wicking	BODY	Odor resistant. Moisture wicking
FIT	Athletic fit	FIT	Athletic fit
CONTENT	95% Polyester, 5% Spandex	CONTENT	95% Polyester, 5% Spandex







PERFORMANCE LOOSE FIT PANT

SIZES SR S-XXL 359 7152

PERFORMANCE
LOOSE FIT SHORT

SIZES SR S-XXL 359 7155

BODY	Odor resistant. Moisture wicking	ВОДУ	Odor resistant. Moisture wicking
FIT	Athletic fit	FIT	Athletic fit
CONTENT	95% Polyester, 5% Spandex	GONTENT	95% Polyester, 5% Spandex



QUICKLITE PRACTICE

5000 PRACTICE SERIES

The Quicklite 5000 practice series is the perfect go-to jersey for players of any age. Offering a wide array of colors, this new simple design makes it easy to decorate without compromising color fastness and quality.

HIGH PERFORMANCE FABRIC

New knitting construction provides optimal color fastness post embellishment, enhanced snag resistance and a nice hand feel.

RE-ENGINEERED FIT

Re-invented streamlined fit that allows the player to move comfortably on the ice.

NEW BRAND POSITIONING

Strategically positioned CCM embroidery provides full front embellishment zone.





Re-engineered fit, consistent through all styles

Woven neck tape Heat transfer size label Embroidered CCM



QUICKLITE PRACTICE

6000 PRACTICE SERIES

The Quicklite 6000 practice series is engineered with Tactical Dry technology which keeps the player cool and dry while preserving stamina. Easy to decorate and offers an extensive color assortment for all your association needs.

HIGH PERFORMANCE FABRIC

Tactical Dry formula wicks moisture away from your skin \helping you stay dry and comfortable.

New knitting construction provides optimal color fastness post embellishment, enhanced snag resistance and a nice hand feel.

Mesh inserts allow for higher ventilation and airflow to keep the player cool.

ERGONOMIC ARM

Articulated elbow brings an additional level of maneuverability to provide enhanced range of motion.

FLEX COLLAR

Flex fabrication of the stretch interlock collar adds unrestricted mobility for comfortable wear.





[6000] [NEW]

DUUU PRACTICE JERSEY

IZES SR

5, M, ∀7 I/XI

L/XL, G

100% Polyester, 165gsm High Performance Mid -Weight, Breathable QLT Knit

FEATURES

FABRIC

Next generation stretch collar for added comfort Tactical Dry properties keep you dry Re-engineered fit, consistent through all styles Woven neck tape

Heat transfer size label

Embroidered CCM on front and back under collar

FLEX COLLAR

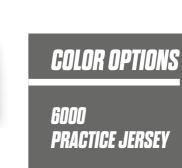




01.12 - WHITE / BLACK



01.09 - WHITE / NAVY



6000 Practice Jersey



01.05 - WHITE / RED



05.01 - RED / WHITE



09.01 - NAVY / WHITE



12.01 - BLACK / WHITE



13.01 - DARK GREEN / WHITE



20.01 - SUNFLOWER / WHITE





Two velcro fasteners keep the sock in place.



Interlock inserts for increased stretch, comfort and mobility.



PRO 30" *BOOKING ONLY SR 28" INT 24"

FABRIC

100% Polyester, 200gsm High Performance, Breathable QLT Knit

FEATURES Tactical Dry properties keep you dry Two Velcro fasteners keep sock in place. Interlock inserts for increased stretch, comfort and mobility. Interlock ankle holds pads, enhances fit and maintains shape. Expanded size range to fit the younger player. CCM embroidered logo.

FABRIC 100% Polyester, 620gsm

FEATURES Elasticized ankle holds pads, enhances fit Expanded size range to fit the beginners CCM woven sizing label Made in Canada

COLOR OPTIONS

SX6000 / S100P



O1 - WHITE



05 - RED



08 - ROYAL



09 - NAVY



12 - BLACK



13 - DARK GREEN



20 - SUNFLOWER

[SR 359 0270 / INT 359 0260 / CHD 359 0259]

GAITERPANT

SIZES SR 24"

INT 20"

CHD 18"

ВОДУ	Polyester knit pant with elastic band under foot
CONTENT	100% Polyester
COLORS	Royal (03), Green (06), Yellow (07), Red (13), Black (14), White (15)



[SR 459 1577]

NAMEBARS

SIZES SR OSFA 65 X 11 CM

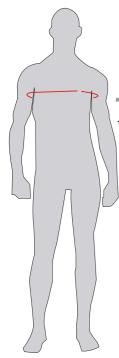
CONTENT 100% Polyester air-knit

Royal (03), Navy (04), Yellow (07), Dark green (08), Stl. Royal (12), Red (13), Black (14), White (15), Sunflower (64) COLOR



NOTES	

GAMEWEAR SIZE CHART



SR BODY MEASUREMENTS [measurements shown are in inches]

ALPHA SIZE	2XS	XS	S	M	L	XL	2XL	3XL
CHEST CIRCUMFERENCE	31 1/2 - 34	34 - 36 ¹ / ₄	36 ¹ /4 - 39 ³ /8	39 ³ /8 - 42 ¹ /2	42'/ 2- 46'/ 2	46 ¹ /2 - 51	51 - 56	56 - 60 ⁵ /8
PLAYER JERSEY SIZE	S	S	S	М	L	XL	2XL	2XL
GOALIE JERSEY SIZE	JR	JR	INT	INT	SR	SR	SR	SR



JR BODY MEASUREMENTS (measurements shown are in inches)

AGE GROUP / SIZE	3-5 / 2XS	5-7 / XS	7-9 / S	9-11 / M	11-13 / L	13 - 15 / XL
CHEST CIRCUMFERENCE	22 - 24	24 - 25 1/4	25 1/4 - 28	28 - 30 ³/ ₄	30 ³/ ₄ - 34	34 - 36
PLAYER JERSEY SIZE	XS	XS	S/M	S/M	L/XL	L/XL
GOALIE JERSEY SIZE	JR	JR	JR	JR	JR	JR



SOCK MEASUREMENTS (measurements shown are in inches)

SX6000/SX8000	YT	JR	INT	SR
LENGTH	22	24	27	30
TOP OPENING *	8	9	10	11
BOTTOM OPENING *	4	41/2	5	5 ½

* Elastic (measurement is relaxed)

SIOOP / SIOOPT	YT	JR	INT	SR	PRO
LENGTH	18	20	24	28	30



 $\textit{SIZES} \qquad \textit{LARGE} \qquad 37\text{" H X 20" L X 17.5" W} \quad \text{(VOLUME: 12,950 INCH$^3)}$

BLACK

300 PLAYER Wheeled Bag

FABRIC	600D RIPSTOP POLYESTER WITH TARPAULIN BOTTOM PANEL Provides durability against wear and tear.
WHEELS	ALL-TERRAIN WHEELS Enhances stability and ease of maneuvering on all surfaces.
INTERIOR	REMOVABLE SHELVE SYSTEM FOR EACH PIECE OF EQUIPMENT Keeps gear organized.
FRAMING	RECTANGULAR SHAPE WITH RIGID INTERIOR METAL FRAME Bag keeps its shape even when empty.
HANDLES	REINFORCED EXTERIOR GRAB HANDLES Facilitates ease of transportation.
VENTILATION	MESH COVERED DIAMOND VENTILATION HOLES Allow air flow throughout the main compartment.
ACCESSORIES	THREE INTERIOR ORGANIZER POCKETS Skate mat





[EBP290]

CIZES LARGE 18" L X 26" H X 17" W (VOLUME: 7,956 INCH³)
BLACK

290 PLAYER WHEELED BACKPACK

MEDIUM 17" L X 25" H X 16" W (VOLUME: 6,800 INCH³)

BLACK

FABRIC	600D RIPSTOP POLYESTER REINFORCED WITH TARPAULIN FABRIC Provides durability against wear and tear.
WHEELS	ALL-TERRAIN WHEELS Enhances stability and ease of maneuvering on all surfaces.
EXTERIOR	SIDE SKATE POCKETS AND FRONT ACCESSORY POCKET Added storage capacity is practical and functionally useful.
BACKING	2 PADDED AND REINFORCED BACKPACK STRAPS Facilitates ease of transportation.
HANDLES	RETRACTABLE BRANDED PULL HANDLE Stows away when not in use.
ACCESSORIES	PLAYER ID POCKET



[EBP280]

SIZES LARGE 37" L X 19" H X 16.5" W (VOLUME: 11,599 INCH 3)

BLACK

MEDIUM 33" L X 17" H X 15.5" W (VOLUME: 8,695 INCH³)

BLACK

280 PLAYER DELUXE WHEELED BAG

ACCESSORIES	INTERNAL ACCESSORY POCKET PLAYER ID POCKET
INTERNAL	WIDE MESH ZIPPERED LAUNDRY POCKET Separated compartment meant to hold your towel and base layers.
HANDLE	RETRACTABLE PULL HANDLE Stows away when not in use.
BACKING	TARPAULIN BOTTOM PANEL Added protection against wear and tear.
EXTERIOR	2 END SKATE POCKETS Added storage capacity is practical and functionally useful.
WHEELS	ALL-TERRAIN WHEELS Enhances stability and ease of maneuvering on all surfaces.
FABRIC	600D RIPSTOP POLYESTER CONSTRUCTION Provides lightweight and durability against wear.



MEDIUM 33" L X 17" H X 15.5" W (VOLUME: 8,695 INCH3)

BLACK

FABRIC	600D RIPSTOP POLYESTER CONSTRUCTION Provides lightweight and durability against wear.
WHEELS	ALL-TERRAIN WHEELS Enhances stability and ease of maneuvering on all surfaces.
BACKING	TARPAULIN BOTTOM PANEL Added protection against wear and tear.
HANDLE	REINFORCED WEBBED SIDE AND END CARRY HANDLES Facilitates ease of transportation.
INTERNAL	WIDE MESH ZIPPERED LAUNDRY POCKET Separated compartment meant to hold your towel and base layers.
ACCESSORIES	INTERNAL ACCESSORY POCKET Player ID Pocket



[EBP250]

37" L X 19" H X 16.5" W (VOLUME: 11,599 INCH3) SIZES LARGE

250 PLAYER **DELUXE CARRY BAG**

BLACK

MEDIUM 33" L X 17" H X 15.5" W (VOLUME: 8,695 INCH3)

FABRIC	600D RIPSTOP POLYESTER CONSTRUCTION Provides lightweight and durability against wear.
EXTERIOR	2 END SKATE POCKETS Added storage capacity is practical and functionally useful.
BACKING	TARPAULIN BOTTOM PANEL Added protection against wear and tear.
HANDLE	REINFORCED WEBBED SIDE AND END CARRY HANDLES Stows away when not in use.
INTERNAL	WIDE MESH ZIPPERED LAUNDRY POCKET Separated compartment meant to hold your towel and base layers.
ACCESSORIES	INTERNAL ACCESSORY POCKET PLAYER ID POCKET



[EBP240]

FABRIC

BACKING

HANDLE

240 PLAYER BASIC CARRY BAG

SIZES LARGE 37" L X 19" H X 16.5" W (VOLUME: 11,599 INCH³)

BLACK

MEDIUM 33" L X 17" H X 15.5" W (VOLUME: 8,695 INCH³)

BLACK

SMALL 30" L X 15" H X 14.5" W (VOLUME: 6,525 INCH3) BLACK

600D RIPSTOP POLYESTER CONSTRUCTION

Provides lightweight and durability against wear.

TARPAULIN BOTTOM PANEL

Added protection against wear and tear. REINFORCED WEBBED SIDE AND END CARRY HANDLES

Facilitates ease of transportation.

WIDE MESH ZIPPERED LAUNDRY POCKET INTERNAL

Separated compartment meant to hold your towel and base layers.

INTERNAL ACCESSORY POCKET PLAYER ID POCKET **ACCESSORIES**



[EBP210]

210 PLAYER CORE WHEELED BAG

SIZES LARGE 38" L X 18" H X 16" W (VOLUME: 10,944 INCH³)

BLACK

MEDIUM 32" L X 16" H X 14" W (VOLUME: 7,168 INCH3)

BLACK

FABRIC	600D POLYESTER CONSTRUCTION
WHEELS	ALL-TERRAIN WHEELS
HANDLE	2" WEBBING CARRY HANDLES
LOGO	OVERSIZED SCREEN PRINTED CCM LOGO



[EBP190]

190 PLAYER CORE CARRY BAG

SIZES LARGE 38" L X 18" H X 16" W (VOLUME: 10,944 INCH3)

BLACK

MEDIUM 32" L X 16" H X 14" W (VOLUME: 7,168 INCH3)

SMALL 24" L X 15" H X 13.5" W (VOLUME: 4,860 INCH3)

BLACK

FABRIC	600D POLYESTER CONSTRUCTION
HANDLE	2" WEBBING CARRY HANDLES
LOGO	OVERSIZED SCREEN PRINTED CCM LOGO



[EBTPRO]

PRO TEAM BAG

SIZES LARGE 32" L X 20" H X 15" W (VOLUME: 9,600 INCH³) BLACK/WHITE

FABRIC	HEAVY DUTY WATER-RESISTANT TARPAULIN Provides long-term durability against wear and tear.
EXTERIOR	BOTH SIDE PANELS BLANK Player or team can personalize the bag.
HANDLE	REINFORCED WEBBED SIDE AND END CARRY HANDLES Facilitate ease of transportation.
VENTILATION	AIR GROMMETS Allows air flow throughout the main compartment.
ACCESSORIES	INTERNAL ZIPPERED MESH ACCESSORY POCKET Player ID Pocket



BAGS

[EBCCMPRO] **PRO CORE BAG**

SIZES 38" L X 20" H X 18" W (VOLUME: 13,680 INCH³) BLACK, NAVY, RED

ACCESSORY	PLAYER ID POCKET	
VENTILATION	VENTILATION GROMMETS AT SIDES Allow air flow-through to promote freshness.	
HANDLE	REINFORCED WEBBED CARRYING HANDLES AT EACH END Facilitate transportation and comfort.	
EXTERIOR	BOTH SIDE PANELS BLANK Allowed team personalization.	
INTERIOR	LARGE INTERNAL ACCESSORY POCKET Provide better storage and packability.	
FABRIC	TOP-QUALITY 600D POLYESTER CONSTRUCTION Provides long-term durability against wear and tear.	



[EBSPPRO] TEAM SPORT BAG

SIZES 24" L X 14" H X 14" W (VOLUME: 4,704 INCH³) BLACK

FABRIC	HEAVY DUTY WATER-RESISTANT TARPAULIN Provides durability against wear and tear.	
EXTERIOR	LARGE END POCKETS Added storage and organization.	
HANDLE	REINFORCED WEBBED CARRY STRAPS WITH ADJUSTABLE AND REMOVABLE SHOULDER STRAP Provides custom comfort.	
BACK	BACK PANEL BLANK Allowed team personalization.	
ACCESSORY	PLAYER ID POCKET	



(EBSPB) SPORT BAG

SIZES 24" L X 13" H X 12" W (VOLUME: 3,744 INCH³) BLACK

FABRIC	600D POLYESTER CONSTRUCTION Provides durability against wear and tear.
WHEELS	LARGE END POCKETS For additional storage.
HANDLE	WEB HANDLE WITH PADDED UNI-GRIP. REMOVABLE AND ADJUSTABLE SHOULDER STRAP Provide custom comfort.
LOGO	PLAYER ID POCKET



SIZES 30" L X 16" H X 14" W (VOLUME: 6,720 INCH³) BLACK

OFFICIALS' BAG

FABRIC	600D RIPSTOP POLYESTER CONSTRUCTION Provides lightweight and durability against wear.	
WHEELS	ALL-TERRAIN WHEELS Ease of mobility on all surfaces.	
INTERIOR	2 MAIN COMPARTMENTS WITH REMOVABLE DIVIDER Keeps gear organized.	
HANDLE	REINFORCED RETRACTABLE HANDLE Stows away when not in use.	
ZIPPERS	#10 INTERLOCKING ZIPPER PULLERS Built to last.	
ACCESSORY	REFEREE ID POCKET	



[EBBFCCM]

FABRIC **POCKETS** INTERIOR HANDLE

ACCESSORY

BUSINESS BRIEF CASE

SIZES 16" L X 12" H X 6.5" W

,	SECURE WEBBING STRAP ON BACK PANEL SLIDES OVER ANY RETRACTABLE LUGGAGE HANDLE SYSTEM FOR EASE OF TRANSPORT
	PADDED CARRY HANDLE AND ADJUSTABLE SHOULDER STRAP Increase comfort.
	PADDED LAPTOP COMPARTMENT AND ORGANIZER POCKETS FOR ACCESSORIES Ease of transport and provide protection for valuables.
	MULTIPLE ZIPPERED ACCESSORY POCKETS Provides additional storage.
	900D POLYESTER CONSTRUCTION Provides durability and lightweight.



[EBSPBP]

SPORT BACKPACK

SIZES 13.5" L X 19.5" H X 7" W BLACK

FABRIC	600D RIPSTOP POLYESTER CONSTRUCTION Provides durability and lightweight.
POCKETS	SPACIOUS MAIN COMPARTMENT WITH ACCESSORY POCKETS Offers additional storage.
INTERIOR	PADDED LAPTOP COMPARTMENT Provides additional protection.
HANDLE	PADDED STRAPS AND BACK Increase comfort.
ACCESSORY	2 EXTERNAL SIDE SKATE CARRYING STRAPS





HEAVY DUTY WATER-RESISTANT TARPAULIN FABRIC Provides durability against wear and tear.

INTERNAL MESH POCKET INTERIOR

Provides additional storage.



[EBPUCKDLX]

FABRIC INTERIOR

HANDLE **ACCESSORY**

DELUXE PUCK BAG

SIZES 11" L X 13" H X 9" W

RUGGED 1680D NYLON/POLYESTER CONSTRUCTION Provides durability against wear and tear.
CAN HOLD APPROXIMATELY 60 PUCKS Maximize storage.
ADJUSTABLE/REMOVABLE CARRY STRAP WITH NON-SLIP FOAM PAD Provide custom comfort.
FOAM INSULATED LINER



[EBHELMET]

HELMET BAG

SIZES OSFA 19.5" X 17" BLACK

FABRIC	TRICOT BAG TO KEEP YOUR HELMET IN BEST CONDITION
INTERIOR	SOFT TRICOT INTERIOR
HANDLE	PILL STRING CLOSURE TO KEEP VOUR HELMET INSTITE







[EBTSTIWH]

TEAM WHEELED STICK BAG

77" L X 10" H X 15" W COLOR BLACK HEAVY DUTY WATER-RESISTANT TARPAULIN FABRIC Provides durability against wear and tear. **ALL-TERRAIN WHEELS** INTERIOR Enhances stability and ease of maneuvering on all surfaces. **HOLDS 70+ PLAYER STICKS SPEC** Maximizes storage. **EASY-TO-CARRY STRAP** HANDLE Facilitates transport. EEM

[362 4401]

POCKETS

SIZES 15.5" L X 12" H X 8.5" W COLOR BLACK/YELLOW, BLACK/RED **600D POLYESTER CONSTRUCTION** FABRIC Provides long-term durability ONE LARGE SKATE POCKETS



[SR 361 3110 / JR 361 3115]

RBZ 500 CUT RESISTANT NECK GUARD

COLOR

	→ Dyn
FIT	SOFT MOLDED SHAPE AROUND NECK WITH BIB Offers a high level of comfort and freedom of movement.
MATERIAL	DYNEEMA CUT RESISTANT MATERIAL Helps prevent injuries from cuts while, increasing breathability.
INTERIOR	SOFT INNER LINER Prevents from skin irritation.
ADJUSTABLE	ADJUSTABLE VELCRO' STRAP Provides easy custom fit.
CERTIFICATION	CE & BNQ-APPROVED CERTIFIED PROTECTION



[SR 361 3100 / JR 361 3105]

CCM PRO NECK GUARD

COLOR BLACK, WHITE

	Dyneema°
FIT	SOFT TWO-PIECE CONSTRUCTION Offers a high level of comfort and freedom of movement.
MATERIAL	DYNEEMA CUT RESISTANT MATERIAL Helps prevent injuries from cuts while, increasing breathability.
ADJUSTABLE	ADJUSTABLE VELCRO† STRAP WITH ARM LOOP Provides easy and secrue custom fit.
CERTIFICATION	CE-APPROVED CERTIFIED PROTECTION



[SR 361 3120 / JR 361 3125]

CCM X30 NECK GUARD

MATERIAL	BIG FRONT PLATE FOR EXTRA PROCTECTION
ADJUSTABLE	SOFT VELCRO† ADJUSTABLE NECKGUARD
CERTIFICATOIN	CE-APPROVED CERTIFIED PROTECTION



[SR 361 0215]

PRO JOCK STRAP

CUP	FITLITE" CUP WITH SOFT LINER AND HARD SHELL Offers maximum protection and comfort around groin area.
WAIST	2.25" HEAVY DUTY STRETCH WAISTBAND Provides better support and comfort.
STRAPS	EXTRA DURABLE 1" THIGH STRAPS WITH DOUBLE STITCHING



[361 0207]

PRO JOCK WITH GARTERBELT SIZES OSFA

DIZLO	UUIN
GUP	FITLITE" CUP WITH SOFT LINER AND HARD SHELL Offers maximum protection and comfort around groin area.
WAIST	2.25" HEAVY DUTY STRETCH WAISTBAND Provides better support and comfort.
STRAPS	EXTRA DURABLE 1" THIGH STRAPS WITH DOUBLE STITCHING With garterbelt and plastic loops.



[ACJCCM]

SIZES SR, JR, YT

CUP	ERGONOMIC MOLDED CUP CAVITY
WAIST	2.25" HEAVY DUTY STRETCH WAISTBAND Provides better support and comfort.
STRAPS	EXTRA DURABLE 1" THIGH STRAPS WITH DOUBLE STITCHING



[SR 361 0205 / JR 361 0204 / YT 361 0203]

CCM JOCK COMBO SIZES SR. JR. YT

CUP	ERGONOMIC MOLDED CUP CAVITY
WAIST	2.25" HEAVY DUTY STRETCH WAISTBAND Provides better support and comfort.
STRAPS	EXTRA DURABLE 1" THIGH STRAPS WITH DOUBLE STITCHING With garterbelt and plastic loops.



[ACPELV]]

FEMALE PELVIC PROTECTOR SIZES

PUP .	HIGH LEVEL PERFORMANCE PELVIC PROTECTOR
IST	2.5" HEAVY DUTY STRETCH WAISTBAND
STRAPS	EXTRA NIIRARI E 1" THIGH STRAPS WITH NOURI E STITCHING



[ACBELT]]

SIZES

WAIST	2.5" HEAVY DUTY STRETCH WITH ADJUSTABLE VELCRO† WAISTBAND	
STRAPS	EXTRA DURABLE 1.25" THIGH STRAPS WITH DOUBLE STITCHING	
LOOPS/CLIPS	ROBUST RUBBER HOOKS WITH ADJUSTABLE METAL FASTENERS OR WITH METAL CLIPS.	



[ACSUSP]

SUSPENDERS

CLIP SR. JR
STRAPS 1.5" HEAVY DUTY ADJUSTABLE ELASTIC BAND

LOOPS INDEPENDENT LOOPS OR CLIPS

HOOKS NEW IMPROVED ROBUST RUBBER HOOKS



[ACBITE]

LACE BITE PROTECTION

SIZES OSFA

MATERIAL

SOFT POLYESTER SLEEVE WITH PU GEL PAD
Helps prevent from foot injury from lace bite.

SHAPE

ERGONOMIC GEL PAD SHAPE
Offers better fit and increases comfort.



[ACSTEP]

CCM EASY STEP

SIZES OSFA
SALES LOT 25 PAIRS

MATERIAL HARD PE MATERIAL FOR LONG-TERM DURABILITY

ADJUSTMENT EASY LENGTH ADJUSTMENT SYSTEM FOR CUSTOM FIT

FIT COMPATIBLE WITH ALL SKATE BLADES AND HOLDERS

LOGO CCM LOGO PRINTS



[361 3188]

CCM PROLINE SOAKER

SIZES SR BLACK, RED

MATERIAL WATER RESISTANT NYLON AS OUTER MATERIAL.

Construction Terry Liner that absorbs excess water durable elastic band to slip-on all skates

Logo CCM tab in heel



[SR 361 3190 / JR 361 3185]

CCM BLADE COVER

SIZES COLOR	SR, JR BLACK
MATERIAL	COTTON
CONSTRUCTION	TERRY CLOTH ABSORBS WATER FROM THE BLADE Durable Elastic Band to Slip-on all skates
LOGO	CCM TAB IN HEEL





[361 3190]

CCM PROLINE SKATEGUARD

SIZES COLOR	DSFA BLACK
MATERIAL	WATER RESISTANT NYLON.
CONSTRUCTION	INNER MOLDED EVA FAOM AND VCI IMPREGNATED LINER Durable Elastic Band to Slip-on all Skates
LOGO	CCM TAB IN HEEL



[359 0698]

SKATEGUARD PSG 1 BK

SIZES OSFA Sales lot 25 pairs



[359 0695]

SKATEGUARD PSG 1 MIX

SIZES OSFA *MIXED COLOURS
SALES LOT 25 PAIRS



[359 0696]

SKATEGUARD UNI #1 MIX

SIZES OSFA Sales lot 25 pairs



[ACGOALCCM]

STREET HOCKEY GOAL

SIZES	72" L X 48" H X 30" W 54" L X 44" H X 20" W			
CONSTRUCTION	WELDED STEEL TUBE, RIGID CONSTRUCTION			
LOOPS	WELDED METAL LOOPS, EASY AND FAST TO THREAD NET			
PAINT	POWDER COATING FINISH RESISTS VARIOUS WEATHER CONDITIONS			
NET	DURABLE MESH NET			
	EASY ASSEMBLY, NO TOOLS REQUIRED			



[ACTUTOICE]

ICE SHOOTER TUTOR

CONSTRUCTION	HEAVY DUTY POLYESTER WITH PVC BACKING CONSTRUCTION
STRAPS	BUNGEE CORDS FOR DURABILITY
DESIGN	5-HOLE DESIGN WITH 4 MESH POCKETS



* GOAL NOT INCLUDED

[ACTUTOCCM]

STREET SHOOTER TUTOR

SIZES 54"

CONSTRUCTION HEAVY DUTY TARPAULIN CONSTRUCTION

STRAPS EASILY ADJUSTABLE VELCRO† FASTENERS

FEATURING CAREY PRICE



* GOAL NOT INCLUDED

[ACMINICCM]

CCM MINI HOCKEY SET

CONSTRUCTION	DURABLE CONSTRUCTION			
SHAPE	TOP SHELF PRO STYLE MINI NET			
NET	SLEEVE NETTING FOR EASY AND FAST ASSEMBLY			
INCLUDEED	2 MINI GOALS, 2 STICKS, 1 BALL			



[ACMINISPRI]

CAREY PRICE STEEL MINI HOCKEY DELUXE SET

CONSTRUCTION	STEEL POST FOR LONG-TERM DURABILITY			
SHAPE	TOP SHELF PRO STYLE MINI NET			
NET	LACE & NETTING FOR EASY AND FAST ASSEMBLY			
SHOOTER TUTOR	CAREY PRICE SHOOTER TUTOR			
INCLUDEED	2 MINI GOALS, 2 STICKS, 1 BALL			





[MGSISUAERO] [MGSISUKID]

CCM CUSTOM MOUTHGUARD

SIZES COLOR	SR. JR RED, WHITE
TECHNOLOGY	CRUMPLE ZONE TECHNOLOGY Stronger than standard EVA Mouthguard for maximum protection
THICKNESS	1.6MM - 50% THINNER THAN STANDARD EVA Mouthguard for Ultimate Comfort
PERFORMANCE	RE-ENGINEREED PERFORATOINS TO INCREASE STRENGHT
FIT	CUSTOM FIT WITHIN 2 MINUTES. RE-MOLDABLE FOR ULTIMATE FIT



[ACBALLSTR]

CCM STREET HOCKEY BALL SOFT

COLOR

ORANGE

TEMPERATURE

LOW BOUNCE
Designed for street hockey

2 5/8" OR 65MM
Official ball hockey size ball





WATER BOTTLES

1.0 LITRE -WHITE	361 0710	MARERIAL	2" HEAVY DUTY ELASTIC BAND
0.7 LITRE -RED	361 0703	STRAPS	2 DIFFERENT LENGTH STRAPS FOR UPPER AND LOWER PART OF SHIN GUARD
BOTTLE TUBE 10 PCS	461 0712	ADJUSTMENT	LONG VELCRO† ATTACHMENT FOR CUSTOMIZED FIT

[SSTRAP]

CCM SHIN STRAP





[361 0256]

SIZES

COLOR

CCM SHIN STRAP VELCRO

STRAPS 2 STRAPS WITH FULL VELCRO WHITE WITH CCM BRANDING

SR, JR RED, WHITE

[ACCBRD]

COACHING BOARD

SR, JR RED, WHITE SIZES COLOR MARERIAL PE CONSTRUCTION WITH CLIP FOR ERASABLE MARKER LARGE BOARD WITH FULL ICE VIEW VIEW

BLACK ERASABLE MARKER INCLUDED







[361 3202 / 361 3201]

SIZES

500ML, 215ML

[361 3200] **PROLINE GLOVE** SIZES 125ML

NEUTRALIZER	NEUTRALIZES ODOR WITH ENVIRONMENTAL CHEMISTRY TECHNOLOGY	NEUTRALIZER	NEUTRALIZES ODOR WITH ENVIRONMENTAL CHEMISTRY TECHNOLOGY
DESTROYER	ELIMINTAES ODORS USING HARMLESS BACTERIA	DESTROYER	ELIMINTAES ODORS USING HARMLESS BACTERIA
FUNCTOIN	PRO GREEN IS USED AND RECOMMENDED TO ELIMINATE FOUL ODORD ON ALL SPORTS FOULDMENT	FUNCTOIN	PRO GREEN IS USED AND RECOMMENDED TO ELIMINATE FOUL



[349 0845]

CCM LACES PROLINE WAXED

SIZES COLOR SALES LOT

213-330 CM

YELLOW (07), BLACK (14), WHITE (15)

ĥ



[349 0847]

CCM LACES PROLINE WIDE

SIZES COLOR

213-330 CM YELLOW (07), BLACK (14), WHITE (15)

SALES LOT

PUCK CCM JR 3 PACK

 ART. NO
 SALES LOT

 3 Pack
 361 0740
 1 Pack

PUCK CCM TRAINING 3 PACK

 ART. NO
 Sales lot

 3 Pack
 361 0741
 1 Pack

PUCK CCM LIGHT BLUE 3 PACK

ART. NO3 PACK
361 0742
1 PACK

PUCK CCM JR

ART. NO361 0745 **SALES LOT**100/10

PUCK CCM SR

ART. NO361 0746

SALES LOT
100

PUCKS APPROVED "SWEDEN"

ART. NO361 0747

369 0747

369 0747

PUCK LIGHT BLUE

ART. NO SALES LOT 1 PACK 361 0748 100 / 10

PUCKS APPROVED "SWEDEN" SMUDGEFREE PUCK 849 SR NON-GREASY

ART. NO SALES LOT 1 PACK 361 0749 100 / 10

PUCK CCM SMUDGE FREE

ART. NO SALES LOT 1 PACK 361 0744 100/10





TAPE CLOTH

COLORS ART. NO SALES LOT 361 1321 25 MM X 20 M BLK (14), WHI (15) 54 24 MM X 50 M BLK (14), WHI (15) 48 361 1322 36 MM X 25 M BLK (14), WHI (15) 361 1323 40

TAPE SHIN

COLORS ART. NO SALES LOT 25 MM X 20 M WHI (15), CLEAR (00) 361 1310 100/10

TAPE CLEAR SHIN

COLORS SALES LOT ART. NO 24 MM X 30 M CLEAR (00) 361 1318

FLEX TAPE

COLORS SALES LOT ART. NO 38 MM X 4,5 M RED (13), BLK (14) 361 1312 192/32

FRICTION TAPE

COLORS SALES LOT ART. NO 19 MM X 18 M BLACK (14) 361 0878 108

TAPE TEAM PACK CLOTH

ART. NO SALES LOT 24 MM X 25 M BLK (14), WHI (15) 361 1327 1 PACK, 72 PCS

TAPE VALUE PACK (04)

COLORS SALES LOT ART. NO 4 PCS 2 CLEAR + 2 WHITE CLOTH 361 1325 1 PACK





[SKBT12] [NEW] TACKS TITANIUM 2 (HEAT MOLDABLE)

SIZES SR 6-12 JR 3-5 EE FULL

PACKAGE

LINER

TONGUE

OUTSOLE

METAFRAME TECHNOLOGY WITH SYNTHETIC COMPOSITE

New ergonomic boot shaping system providing the best fit for this segment.

CORE

SPEEDCORE 1 STIFFNESSLightweight, rigid and thermo-formable materials generating excellent performance.

HD MICRO FIBER WITH DURAZONE ABRASION PROTECTION High resistance to wear, while providing comfort and durability.

7MM FELT WITH EMBOSSED LACE-BITE PROTECTION

Reinforcement layers for increased comfort

and protection

CONCAVE REINFORCED INJECTION WITH EXHAUST SYSTEM Rigid design that helps energy transfer.

ANATOMICAL RESPONSE FOOTBED

Provides support and comfort.

SPEEDBLADE 4.0 HOLDER

Proven durability with increased attack angle providing

greater strides and cornering.

SPEEDBLADE BANDY RUNNER RUNNER

High performance runner with bandy radius. Fits Speedblade holder.

SPECS

SPEEDBLADE BANDY RUNNER

SIZES SR 247 - 295 MM

> HIGH PERFORMANCE RUNNER WITH BANDY RADIUS. FITS SPEEDBLADE HOLDER.





[357 0010]

CCM HG RINK

SIZES SR: 12", 13", 14", **COLOR** BLACK

SPECS

TRICOT STYLE FOR GREAT GRIP AND FLEXIBILITY. HOCKEY STYLE GLOVE WITH FOAM PROTECTION.



[357 2880 / 357 2881]

CCM GLOVE 8K

SIZES SR

.IR

S, M, L XXS, XS, S

SPECS

POPULAR PRO STYLE PLAYER GLOVE. TRICOT STYLE FOR GREAT GRIP AND FLEXIBILITY. VELCRO ATTACHMENT AT THE WRIST FOR A CUSTOM FIT.









[357 3304 / 357 3300]

CCM BANDY STICK

SIZES SR

SR JR CURVE 4 CURVE 4

SPECS

FIBERGLASS LAMINATED WOOD STICK FOR THE ADULT PLAYER. THIS CONSTRUCTION GIVES YOU A VERY DURABLE STICK WITH A GREAT FEEL AND CONTROL. APPROVED BY THE SWEDISH BANDY FEDERATION.







[357 3120]

CCM ELBOW PADS BANDY 6K SR

SIZES SR

SPECS

XS. S. M

PRO STYLE ELBOW PROTECTION FOR BANDY. VERY LIGHT AND SOFT PROTECTION TO ENSURE FULL MOVABILITY AND AGILITY. EASY AND FAST TO BREAK IN, WILL BE GAME READY IN A FEW TRIES.



[357 3130]

CCM EP BANDY 4K

SIZES SR

XXXS. XS

SPECS

JUNIOR ELBOW PROTECTION FOR BANDY. VERY LIGHT AND SOFT PROTECTION TO ENSURE FULL MOVABILITY AND AGILITY. EASY AND FAST TO BREAK IN, WILL BE GAME READY IN A FEW TRIES.



[357 3100]

SPECS

CCM SHIN GUARDS BANDY 8K

SIZES SR 13", 14", 15", 16"

CCM SHIN GUARDS BANDY 4K

SIZES SR 10", 11", 12"

STATE OF THE ART PROTECTION FOR THE ELITE PLAYER. JDP PROTECTION ENSURES TO PROTECT THE SENSITIVE JOINTS FROM IMPACT. THE ASD SHIN CAP WORKS WITH THE LINER TO ACHIEVE MAXIMAL COMFORT AND STABILITY.

SPECS

SHIN GUARD FOR JUNIORS. EPP FOAM GIVES A VERY LIGHT AND GOOD PROTECTION. FITLITE SYSTEM IN COMBINATION WITH THE VENTILATED CAPS HELPS TO COOL DOWN THE LEGS.





CCM BP COVER 8K

SIZES SR COLOR S, M, L, XL

R ROYAL (03), NAVY (04), GREEN (06), RED (13), BLACK (14)

SPECS

FLEXIBLE COVERPANT TO FIT THE 8K GIRDLE. DURABLE DESIGN WITH STRIPE, ZIPPER, BELT AND ANKLE VELCRO ATTACHMENT.



[357 2806]

CCM BP COVER 4K

SIZES JR COLOR 140 - 160

ROYAL (03), NAVY (04), GREEN (06), RED (13), BLACK (14)

SPEGS

FLEXIBLE COVERPANT TO FIT THE 4K GIRDLE. DURABLE DESIGN WITH STRIPE, ZIPPER, BELT AND ANKLE VELCRO ATTACHMENT.



[357 2802]

SPECS

BP GIRDLE 8K

SIZES SR S, M, L, XL

GIRDLE FOR ELITE PLAYERS. GREAT PROTECTION OVER THE HIPS AND THIGHS. NEW VELCRO ATTACHMENT OVER THE THIGHS. HAS A TIGHT FIT TO ENSURE BEST PROTECTION.



[357 2801]

BP GIRDLE 4K

SIZES JR 140 - 160

SPECS

GIRDLE FOR JUNIOR PLAYERS. GREAT PROTECTION OVER THE HIPS AND THIGHS. HAS A TIGHT FIT TO ENSURE BEST PROTECTION.

[457 0900 / 457 0901]

BANDY SOCKS

SIZES SR

24"

COLOR ROYAL (03), NAVY (04), GREEN (06), YELLOW (07), RED (13), BLACK (14), WHITE (15)

SPECS

1/2 ZIP PULL OVER, VENTILATED MESH PANELS, SNAPS. FOR ARMBANDS, EMBROIDERED CCM BRANDMARK. FABRIC CONTENT: 100% POLYESTER.



[457 0950]

BANDY GAITER

SIZES SR

S. M. L

COLOR

ROYAL (03), NAVY (04), GREEN (06), YELLOW (07), RED (13), BLACK (14), WHITE (15)

SPECS

NICELY KNITTED BANDY SOCK WITH FOOT STRAP.



[452 0723 / 452 0720]

BANDY BALLS

100 PACK 1 PACK CERISE CERISE

SPECS

BULK PACK OF 100 BALLS OR INDIVIDUALLY PACKAGED.





S, M, L

BLACK

COLOR

[HGBHQLT190]

[HGBHQLT170]

S, M, L S/M, L/XL JR

COLOR SR BLACK



DED SHORTS

S, M, L, XL, XXL COLOR BLACK SR

FIT	ANATOMICAL PROFILE Designed for ball hockey.	FIT	ANATOMICAL PROFILE Designed for ball hockey.	FIT	TIGHT FIT COMPRESSION SHORT Reduces muscle vibration and fatigue.
CONSTRUCTION	HD/LD FOAM CONSTRUCTION Lightweight with great level of protection.	CONSTRUCTION	LD FOAM CONSTRUCTION Lightweight.	CONSTRUCTION	LIGHTWEIGHT VENTED LYCRA† PERFORMANCE CONSTRUCTION Enhances mobility and air-flow to promote freshness.
BACKHAND/ FINGERS	MULTI SEGMENTED BACKHAND AND FINGERS Maximize dexterity and stick handling.	BACKHAND/ Fingers	SEGMENTED BACKHAND AND FINGERS Provides mobility.	MATERIAL	SANITARY ANTIMICROBIAL MATERIAL Helps with moisture wicking.
GUFF	SEGMENTED CUFF WITH EMBROIDERED CCM LOGO Offers greater flexibility and range of motion.	CUFF	SEGMENTED CUFF WITH PRINTED CCM LOGO Offers greater flexibility and range of motion.	PROTECTION	PERFORATED PE FOAM AT FRONT THIGHS & HIPS Provides protection against impact and maximizes air-flow to promote freshness.

CUP

ERGONOMIC MOLDED CUP CAVITY Offers maximum protection and comfort around groin area.



[RPGIIO]

SR S, M, L, XL JR S, M, L *YT* S, M, L

HD FOAM AND PLASTIC TAILBONE PROTECTOR Helps prevent from tailbone injuries. TAILBONE CONSTRUCTION Enhances mobility and breathability. PERFORATED PE FOAM AT FRONT THIGH PROFORMANCE ATHLETIC SUPPORTER Provides protection against impact and maximizes air-flow to promote freshness. FOAM CUP Hard shell for maximum comfort and protection.

LIGHTWEIGHT STRETCH POLYESTER CONSTRUCTION

HIP / FEMUR Provides protection against impact and maximizes air-flow to promote freshness.



[SGBHQLT190] 190 Ball Hockey SHIN GUARD

SR S, M, L S/M, L/XL JR

COLOR SR BLACK



BALL HOCKEY

SIZES COLOR BLACK SR



[SGBHQLTSFT] **BALL HOCKEY**

SIZES SR S, M, L, XL COLOR BLACK SR

ANATOMICAL PROFILE FIT

Designed for ball hockey.

Lightweight with great level

FIT

ANATOMICAL PROFILE Designed for ball hockey.

FIT

SNUG FIT WITH SLEEVE

Designed for ball hockey.

CONSTRUCTION

PE KNEE CAP AND SHIN PAD of protection.

CONSTRUCTION

Lightweight with core protection.

CONSTRUCTION

PE/LD KNEE CAP AND SHIN PAD Softshell with great level of protection.

LINER

PU FOAM TECH REMOVABLE LINER Custom fit and easy maintenance.

LINER

PU FOAM TECH REMOVABLE LINER Custom fit and easy maintenance.

ATTACHMENT

2 CALF VELCRO ELASTIC STRAPS Offers greater support and adjustability.

ATTACHMENT

3 VELCRO ELASTIC STRAPS

Offers greater support and adjustability.

ATTACHMENT

2 CALF VELCRO ELASTIC STRAPS Offers greater support and adjustability.

[RPS150]

RBZ 150

JR S, M, L

FIT

FORM FITTING PERFORMANCE FIT

Offers freedom of movement.

MATERIAL

LIGHTWEIGHT STRETCH MESH WITH MOISTURE WICKING TECHNOLOGY

Keeps you dry and cool during the game.

LIGHTWEIGHT EXPOSED U-FOAM PROTECTION

Helps prevent injuries from impact and stays crazy light.

SHOULDERS

PERFORATED PE FOAMS ON LOWERED SLEEVES

Provides protection against impact and maximizes air-flow to promote freshness.



|I|/|I|







